



FOR INFORMATION PUBLIC OPEN SESSION

TO: University Affairs Board

SPONSOR: Jill Matus, Vice-Provost, Students & First Entry Divisions **CONTACT INFO:** Phone (416) 978-3870 / Email <vp.students@utoronto.ca>

PRESENTER: Meredith Strong, Director, Office of the Vice-Provost, Students & First

Entry Divisions

CONTACT INFO: Phone (416) 978-4027 / Email <meredith.strong@utoronto.ca>

DATE: January 28, 2014 for February 4, 2014

AGENDA ITEM: 1

ITEM IDENTIFICATION:

Compulsory Non-academic Incidental Fees – Report and Analysis: 2013-14

JURISDICTIONAL INFORMATION:

Section 5.1 of the Terms of Reference provides that compulsory non-academic incidental fees are within the responsibility of the UTSC Campus Affairs Committee. Sections 5.4.1 and 5.4.2 state that fees for UTSC student services, representative student committees, and campus organizations, and divisional student societies "are approved by the UTSC Council on the recommendation of the UTSC Campus Affairs Committee."

Compulsory non-academic incidental fees for UTM are considered and approved by the UTM Campus Affairs Committee and the UTM Campus Council. Fees for the St. George campus and for multi-campus services and student societies are approved by the University Affairs Board.

GOVERNANCE PATH:

- 1. University Affairs Board [For Information] (February 4, 2014)
- 2. UTM Campus Affairs Committee [For Information] (February 10, 2014)
- 3. UTSC Campus Affairs Committee [For Information] (February 12, 2014)

PREVIOUS ACTION TAKEN:

The report is presented annually to the Committee for information.

HIGHLIGHTS:

The report is an inventory of all compulsory non-academic incidental fees (and designated portions thereof) approved by governance and collected by the University. Similar fees approved and charged by the federated universities are included for reference.

In the first section of the report, fees are identified in each divisional table as either those whose proceeds fund a University service, or those whose proceeds go to a University-wide student society or those whose proceeds go to a student society or service of the division. Bar charts compare the total fees paid by students by division.

Increases to fees which fund University operated services (including those managed by a division of the University) are subject to the terms and conditions outlined in the *Policy for Compulsory Non-Academic Incidental Fees* and the *Memorandum of Agreement between The University of Toronto, The Students' Administrative Council, The Graduate Students' Union and The Association of Part-time Undergraduate Students for a Long-Term Protocol on the Increase or Introduction of Compulsory Non-tuition Related Fees* (commonly referred to as the *Protocol*). The Council on Student Services (COSS) provides advice to the University Affairs Board on increases to fees for the St. George Campus and University-wide services. Similarly, the UTSC Council on Student Services (CSS) and the UTM Quality Services to Students Council (QSS) advises the UTSC and UTM Campus Affairs Committees on fee increases for services located on the Scarborough and Mississauga campuses respectively. Services fees are listed in Schedule 2.

Changes to student society fees (including portions of fees which are designated for specific purposes) are subject to the terms and conditions outlined in the *Policy for Compulsory Non-Academic Incidental Fees* and the societies' own constitutions and/or by-laws. Increases which are greater than the cost of living must be supported by a positive result in a recent referendum. Requests for increases which are less than or equal to the cost of living must be supported by a previous referendum approving annual increases by an established inflation factor. When such a provision is approved by referendum, annual increases, no greater than the Ontario Consumer Price Index of the previous December (or no greater than an inflation factor approved by referendum), may be requested upon approval of the board or council of the organization. Student society fees, including portions designated for specific purposes, are detailed in Schedule 1.

FINANCIAL AND/OR PLANNING IMPLICATIONS:

There are no net implications for the campus' operating budget.

RECOMMENDATION:

The report is presented for information.

DOCUMENTATION PROVIDED:

Compulsory Non-academic Incidental Fees – Report and Analysis: 2013-14



Compulsory Non-Academic Incidental Fees 2013-14

January 17, 2014

Office of the Vice-Povost, Students & First-Entry Divisions University of Toronto

Simcoe Hall, 27 King's College Circle, Room 221, Toronto, ON M5S 1A1 Canada

Tel: +1 416 978-3870 • Fax +1 416 946-0678

 $vp.students@utoronto.ca \bullet www.viceprovoststudents.utoronto.ca$

Fees for divisional student societies and other divisional fees are listed in a white background.

Fees for central and cross-divisional student societies are listed in a light shaded background.

Fees for University operated services are listed in a dark shaded background.

ARTS AND SCIENCE DIVISIONS

Innis College	Summe	r 2013	Fall	2013	Winto	r 2014	Summ	er 2012	Fall :	2012	Winte	r 2013
illiis College		Part-time		Part-time		Part-time					Full-time	
Innis College Student Society	0.00	0.00	35.53	35.53	35.53	35.53	0.00	0.00	35.53	35.53	35.53	35.5
Innis College Student Services Fee	7.50	2.25	7.50	2.25	7.50	2.25	7.50	2.25	7.50	2.25	7.50	2.2
Students' Administrative Council	40.38	0.00	172.74	0.00	172.74	0.00	39.27	_	159.63	_	159.63	
Association of Part-time Undergraduate Students	0.00	18.30	0.00	92.61	0.00	92.61	-	18.23	-	92.55	-	92.5
Arts & Science Students' Union	9.50	0.00	9.50	0.00	9.50	0.00	9.50	-	9.50	02.00	9.50	02.0
U of T Community Radio	3.75	0.00	3.75	0.00	3.75	0.00	3.75	_	3.75	_	3.75	_
•	1.36	0.00	1.87	0.00	1.87		1.33		1.36	_	1.36	
The Varsity						0.00		30.00		30.00		30.0
Athletics & Recreation	154.83	30.97	154.83	30.97	154.83	30.97	150.01		150.01		150.01	
Hart House	79.39	15.89	79.39	15.89	79.39	15.89	75.43	15.10	75.43	15.10		15.1
Student Life Programs & Services	133.14	26.63	133.14	26.63	133.14	26.63	126.82	25.36	126.82	25.36	126.82	25.3
Total	429.85	94.04	598.25	203.88	598.25	203.88	413.61	90.94	569.53	200.79		200.7
Change From Previous Year	+3.9%	+3.4%	+5.0%	+1.5%	+5.0%	+1.5%	+5.8%	+5.0%	+6.6%	+8.8%	+6.6%	+8.89
Note: First year students are charged an ICSS orienation fee (\$50.00 / se	ession)	Fall + Wir	nter:	Full-time	1,196.50			Fall + Wir	iter:	Full-time	1,139.0
					Part-time	407.76					Part-time	401.5
New College	Summe	er 2013	Fall	2013	Winte	r 2014	Summe	er 2012	Fall :	2012	Winte	r 2013
		Part-time	Full-time	Part-time	Full-time	Part-time	Full-time	Part-time	Full-time	Part-time		
New College Student Council	0.00	0.00	30.00	13.25	30.00	13.25	0.00	0.00	17.00	7.00	17.00	7.0
Students' Administrative Council	40.38	0.00	172.74	0.00	172.74	0.00	39.27	_	159.63	_	159.63	-
Association of Part-time Undergraduate Students	0.00	18.30	0.00	92.61	0.00	92.61	_	18.23	_	92.55	_	92.5
Arts & Science Students' Union	9.50	0.00	9.50	0.00	9.50	0.00	9.50	-	9.50	_	9.50	-
U of T Community Radio	3.75	0.00	3.75	0.00	3.75	0.00	3.75	_	3.75	_	3.75	_
The Varsity	1.36	0.00	1.87	0.00	1.87	0.00	1.33	_	1.36	_	1.36	_
Athletics & Recreation	154.83	30.97	154.83	30.97	154.83	30.97	150.01	30.00	150.01	30.00		30.0
Hart House	79.39	15.89	79.39	15.89	79.39	15.89	75.43	15.10	75.43	15.10	75.43	15.1
Student Life Programs & Services	133.14	26.63	133.14	26.63	133.14	26.63	126.82	25.36	126.82	25.36	126.82	25.3
Total	422.35	91.79	585.22	179.35	585.22	179.35	406.11	88.69	543.50	170.01	543.50	170.0
Change From Previous Year	+4.0%	+3.5%	+7.7%	+5.5%	+7.7%	+5.5%	+5.9%	+5.2%	+3.8%	+3.5%	+3.8%	+3.5%
change From Fronces Foar	14.070	10.070	Fall + Wir		Full-time	1.170.44	10.070	10.270	Fall + Wir		Full-time	1.087.0
					Part-time	358.70			- un - ••		Part-time	340.0
University College	Summe			2013		r 2014		er 2012	Fall		Winte	
Hairmain Oallana Litanan O Athlatia Oaniata		Part-time		Part-time	Full-time				Full-time			Part-tim
University College Literary & Athletic Society	0.00	0.00	17.53	8.15	17.53	8.15 0.00	0.00 39.27	0.00	16.94	7.62	16.94	7.6
Students' Administrative Council	40.38	0.00	172.74	0.00				_			450.00	
Association of Part-time Undergraduate Students	0.00			00.04	172.74			40.00	159.63		159.63	00.5
		18.30	0.00	92.61	0.00	92.61	_	18.23	-	92.55	-	92.5
Arts & Science Students' Union	9.50	0.00	9.50	0.00	0.00 9.50	92.61 0.00	- 9.50	-	- 9.50	92.55 –	- 9.50	92.5
U of T Community Radio	9.50 3.75	0.00 0.00	9.50 3.75	0.00 0.00	0.00 9.50 3.75	92.61 0.00 0.00	9.50 3.75	18.23 - -	9.50 3.75		9.50 3.75	92.5 - -
U of T Community Radio The Varsity	9.50 3.75 1.36	0.00 0.00 0.00	9.50 3.75 1.87	0.00 0.00 0.00	0.00 9.50 3.75 1.87	92.61 0.00 0.00 0.00	9.50 3.75 1.33	-	9.50 3.75 1.36	92.55 - - -	9.50 3.75 1.36	- - -
U of T Community Radio The Varsity Athletics & Recreation	9.50 3.75 1.36 154.83	0.00 0.00 0.00 30.97	9.50 3.75 1.87 154.83	0.00 0.00 0.00 30.97	0.00 9.50 3.75 1.87 154.83	92.61 0.00 0.00 0.00 30.97	9.50 3.75 1.33 150.01	- - 30.00	9.50 3.75 1.36 150.01	92.55 - - - 30.00	9.50 3.75 1.36 150.01	30.0
U of T Community Radio The Varsity Athletics & Recreation Hart House	9.50 3.75 1.36 154.83 79.39	0.00 0.00 0.00 30.97 15.89	9.50 3.75 1.87 154.83 79.39	0.00 0.00 0.00 30.97 15.89	0.00 9.50 3.75 1.87 154.83 79.39	92.61 0.00 0.00 0.00 30.97 15.89	9.50 3.75 1.33 150.01 75.43	- - 30.00 15.10	9.50 3.75 1.36 150.01 75.43	92.55 - - - 30.00 15.10	9.50 3.75 1.36 150.01 75.43	30.0 15.1
U of T Community Radio The Varsity Athletics & Recreation Hart House Student Life Programs & Services	9.50 3.75 1.36 154.83 79.39 133.14	0.00 0.00 0.00 30.97 15.89 26.63	9.50 3.75 1.87 154.83 79.39 133.14	0.00 0.00 0.00 30.97 15.89 26.63	0.00 9.50 3.75 1.87 154.83 79.39 133.14	92.61 0.00 0.00 0.00 30.97 15.89 26.63	9.50 3.75 1.33 150.01 75.43 126.82	30.00 15.10 25.36	9.50 3.75 1.36 150.01 75.43 126.82	92.55 - - - 30.00 15.10 25.36	9.50 3.75 1.36 150.01 75.43 126.82	30.0 15.1 25.3
U of T Community Radio The Varsity Athletics & Recreation Hart House Student Life Programs & Services Total	9.50 3.75 1.36 154.83 79.39 133.14 422.35	0.00 0.00 0.00 30.97 15.89 26.63 91.79	9.50 3.75 1.87 154.83 79.39 133.14 572.75	0.00 0.00 0.00 30.97 15.89 26.63	0.00 9.50 3.75 1.87 154.83 79.39 133.14 572.75	92.61 0.00 0.00 0.00 30.97 15.89 26.63	9.50 3.75 1.33 150.01 75.43 126.82 406.11	30.00 15.10 25.36 88.69	9.50 3.75 1.36 150.01 75.43 126.82 543.44	92.55 - - 30.00 15.10 25.36 170.63	9.50 3.75 1.36 150.01 75.43 126.82 543.44	30.0 15.1 25.3
U of T Community Radio The Varsity Athletics & Recreation Hart House Student Life Programs & Services	9.50 3.75 1.36 154.83 79.39 133.14	0.00 0.00 0.00 30.97 15.89 26.63	9.50 3.75 1.87 154.83 79.39 133.14 572.75 +5.4%	0.00 0.00 0.00 30.97 15.89 26.63 174.25 +2.1%	0.00 9.50 3.75 1.87 154.83 79.39 133.14 572.75 +5.4%	92.61 0.00 0.00 30.97 15.89 26.63 174.25 +2.1%	9.50 3.75 1.33 150.01 75.43 126.82	30.00 15.10 25.36	9.50 3.75 1.36 150.01 75.43 126.82 543.44 +5.8%	92.55 - - 30.00 15.10 25.36 170.63 +6.7%	9.50 3.75 1.36 150.01 75.43 126.82 543.44 +5.8%	30.0 15.1 25.3 170.6 +6.79
U of T Community Radio The Varsity Athletics & Recreation Hart House Student Life Programs & Services Total	9.50 3.75 1.36 154.83 79.39 133.14 422.35	0.00 0.00 0.00 30.97 15.89 26.63 91.79	9.50 3.75 1.87 154.83 79.39 133.14 572.75	0.00 0.00 0.00 30.97 15.89 26.63 174.25 +2.1%	0.00 9.50 3.75 1.87 154.83 79.39 133.14 572.75 +5.4% Full-time	92.61 0.00 0.00 30.97 15.89 26.63 174.25 +2.1%	9.50 3.75 1.33 150.01 75.43 126.82 406.11	30.00 15.10 25.36 88.69	9.50 3.75 1.36 150.01 75.43 126.82 543.44	92.55 - - 30.00 15.10 25.36 170.63 +6.7%	9.50 3.75 1.36 150.01 75.43 126.82 543.44 +5.8% Full-time	30.0 15.1 25.3 170.6 +6.7° 1,086.8
U of T Community Radio The Varsity Athletics & Recreation Hart House Student Life Programs & Services Total	9.50 3.75 1.36 154.83 79.39 133.14 422.35	0.00 0.00 0.00 30.97 15.89 26.63 91.79	9.50 3.75 1.87 154.83 79.39 133.14 572.75 +5.4%	0.00 0.00 0.00 30.97 15.89 26.63 174.25 +2.1%	0.00 9.50 3.75 1.87 154.83 79.39 133.14 572.75 +5.4%	92.61 0.00 0.00 30.97 15.89 26.63 174.25 +2.1%	9.50 3.75 1.33 150.01 75.43 126.82 406.11	30.00 15.10 25.36 88.69	9.50 3.75 1.36 150.01 75.43 126.82 543.44 +5.8%	92.55 - - 30.00 15.10 25.36 170.63 +6.7%	9.50 3.75 1.36 150.01 75.43 126.82 543.44 +5.8%	92.5.3 30.0 15.1 25.3 170.6 +6.7% 1,086.8 341.2
U of T Community Radio The Varsity Athletics & Recreation Hart House Student Life Programs & Services Total	9.50 3.75 1.36 154.83 79.39 133.14 422.35 +4.0%	0.00 0.00 0.00 30.97 15.89 26.63 91.79	9.50 3.75 1.87 154.83 79.39 133.14 572.75 +5.4% Fall + Win	0.00 0.00 0.00 30.97 15.89 26.63 174.25 +2.1%	0.00 9.50 3.75 1.87 154.83 79.39 133.14 572.75 +5.4% Full-time Part-time	92.61 0.00 0.00 30.97 15.89 26.63 174.25 +2.1%	9.50 3.75 1.33 150.01 75.43 126.82 406.11 +5.9%	30.00 15.10 25.36 88.69	9.50 3.75 1.36 150.01 75.43 126.82 543.44 +5.8%	92.55 - - 30.00 15.10 25.36 170.63 +6.7%	9.50 3.75 1.36 150.01 75.43 126.82 543.44 +5.8% Full-time Part-time	30.0 15.1 25.3 170.6 +6.7° 1,086.8
U of T Community Radio The Varsity Athletics & Recreation Hart House Student Life Programs & Services Total Change From Previous Year	9.50 3.75 1.36 154.83 79.39 133.14 422.35 +4.0%	0.00 0.00 0.00 30.97 15.89 26.63 91.79 +3.5%	9.50 3.75 1.87 154.83 79.39 133.14 572.75 +5.4% Fall + Win	0.00 0.00 0.00 30.97 15.89 26.63 174.25 +2.1% otter:	0.00 9.50 3.75 1.87 154.83 79.39 133.14 572.75 +5.4% Full-time Part-time	92.61 0.00 0.00 30.97 15.89 26.63 174.25 +2.1% 1,145.50 348.50	9.50 3.75 1.33 150.01 75.43 126.82 406.11 +5.9%	30.00 15.10 25.36 88.69 +5.2%	9.50 3.75 1.36 150.01 75.43 126.82 543.44 +5.8% Fall + Wir	92.55 - - 30.00 15.10 25.36 170.63 +6.7% hter:	9.50 3.75 1.36 150.01 75.43 126.82 543.44 +5.8% Full-time Part-time	30.0 15.1 25.3 170.6 +6.79 1,086.8 341.2
U of T Community Radio The Varsity Athletics & Recreation Hart House Student Life Programs & Services Total Change From Previous Year	9.50 3.75 1.36 154.83 79.39 133.14 422.35 +4.0%	0.00 0.00 0.00 30.97 15.89 26.63 91.79 +3.5%	9.50 3.75 1.87 154.83 79.39 133.14 572.75 +5.4% Fall + Win	0.00 0.00 0.00 30.97 15.89 26.63 174.25 +2.1% otter:	0.00 9.50 3.75 1.87 154.83 79.39 133.14 572.75 +5.4% Full-time Part-time	92.61 0.00 0.00 30.97 15.89 26.63 174.25 +2.1% 1,145.50 348.50	9.50 3.75 1.33 150.01 75.43 126.82 406.11 +5.9%	30.00 15.10 25.36 88.69 +5.2% er 2012 Part-time	9.50 3.75 1.36 150.01 75.43 126.82 543.44 +5.8% Fall + Wir	92.55 - - 30.00 15.10 25.36 170.63 +6.7% hter:	9.50 3.75 1.36 150.01 75.43 126.82 543.44 +5.8% Full-time Part-time	30.0 15.1 25.3 170.6 +6.79 1,086.8 341.2 r 2013
U of T Community Radio The Varsity Athletics & Recreation Hart House Student Life Programs & Services Total Change From Previous Year Woodsworth College	9.50 3.75 1.36 154.83 79.39 133.14 422.35 +4.0%	0.00 0.00 0.00 30.97 15.89 26.63 91.79 +3.5%	9.50 3.75 1.87 154.83 79.39 133.14 572.75 +5.4% Fall + Will Full-time	0.00 0.00 30.97 15.89 26.63 174.25 +2.1% hter:	0.00 9.50 3.75 1.87 154.83 79.39 133.14 572.75 +5.4% Full-time Part-time	92.61 0.00 0.00 30.97 15.89 26.63 174.25 +2.1% 1,145.50 348.50 r 2014 Part-time	9.50 3.75 1.33 150.01 75.43 126.82 406.11 +5.9% Summ	30.00 15.10 25.36 88.69 +5.2% er 2012 Part-time	9.50 3.75 1.36 150.01 75.43 126.82 543.44 +5.8% Fall + Wir	92.55 30.00 15.10 25.36 170.63 +6.7% ster:	9.50 3.75 1.36 150.01 75.43 126.82 543.44 +5.8% Full-time Part-time Winte	30.0 15.1 25.3 170.6 +6.7° 1,086.8 341.2 r 2013 Part-tim
U of T Community Radio The Varsity Athletics & Recreation Hart House Student Life Programs & Services Total Change From Previous Year Woodsworth College Woodsworth College Students' Association Students' Administrative Council	9.50 3.75 1.36 154.83 79.39 133.14 422.35 +4.0%	0.00 0.00 30.97 15.89 26.63 91.79 +3.5% er 2013 Part-time 15.00	9.50 3.75 1.87 154.83 79.39 133.14 572.75 +5.4% Fall + Will Full-time 7.50	0.00 0.00 0.00 30.97 15.89 26.63 174.25 +2.1% hter:	0.00 9.50 3.75 1.87 154.83 79.39 133.14 572.75 +5.4% Full-time Part-time Winte Full-time 7.50	92.61 0.00 0.00 30.97 15.89 26.63 174.25 +2.1% 1,145.50 348.50 r 2014 Part-time 7.50	9.50 3.75 1.33 150.01 75.43 126.82 406.11 +5.9% Summ. Full-time 15.00	30.00 15.10 25.36 88.69 +5.2% er 2012 Part-time 15.00	9.50 3.75 1.36 150.01 75.43 126.82 543.44 +5.8% Fall + Wir Fall : Full-time 7.50	92.55 30.00 15.10 25.36 170.63 +6.7% hter:	9.50 3.75 1.36 150.01 75.43 126.82 543.44 +5.8% Full-time Part-time Winte Full-time 7.50	30.0 15.1 25.3 170.6 +6.7 1,086.8 341.2 r 2013 Part-tim
U of T Community Radio The Varsity Athletics & Recreation Hart House Student Life Programs & Services Total Change From Previous Year Woodsworth College Woodsworth College Students' Association	9.50 3.75 1.36 154.83 79.39 133.14 422.35 +4.0% Summe Full-time 15.00 40.38	0.00 0.00 0.00 30.97 15.89 26.63 91.79 +3.5% Part-time 15.00 0.00	9.50 3.75 1.87 154.83 79.39 133.14 572.75 +5.4% Fall + Will Full-time 7.50	0.00 0.00 0.00 30.97 15.89 26.63 174.25 +2.1% hter:	0.00 9.50 3.75 1.87 154.83 79.39 133.14 572.75 +5.4% Full-time Part-time Winte Full-time 7.50 172.74	92.61 0.00 0.00 30.97 15.89 26.63 174.25 +2.1% 1,145.50 348.50 r 2014 Part-time 7.50 0.00	9.50 3.75 1.33 150.01 75.43 126.82 406.11 +5.9% Summr Full-time 15.00 39.27	30.00 15.10 25.36 88.69 +5.2% er 2012 Part-time 15.00	9.50 3.75 1.36 150.01 75.43 126.82 543.44 +5.8% Fall + Wir Full-time 7.50	92.55 30.00 15.10 25.36 170.63 +6.7% htter:	9.50 3.75 1.36 150.01 75.43 126.82 543.44 +5.8% Full-time Full-time 7.50 159.63	30.0 15.1 25.3 170.6 +6.7 1,086.8 341.2 r 2013 Part-tim
U of T Community Radio The Varsity Athletics & Recreation Hart House Student Life Programs & Services Total Change From Previous Year Woodsworth College Woodsworth College Students' Association Students' Administrative Council Association of Part-time Undergraduate Students	9.50 3.75 1.36 154.83 79.39 133.14 422.35 +4.0% Summ Full-time 15.00 40.38 0.00	0.00 0.00 30.97 15.89 26.63 91.79 +3.5% Part-time 15.00 0.00 18.30	9.50 3.75 1.87 154.83 79.39 133.14 572.75 +5.4% Fall + Will Full-time 712.74 0.00 9.50	0.00 0.00 30.97 15.89 26.63 174.25 +2.1% htter:	0.00 9.50 3.75 1.87 154.83 79.39 133.14 572.75 +5.4% Full-time Part-time Winte Full-time 7.50	92.61 0.00 0.00 30.97 15.89 26.63 174.25 +2.1% 1,145.50 348.50 r 2014 Part-time 7.50 0.00 92.61	9.50 3.75 1.33 150.01 75.43 126.82 406.11 +5.9% Summer Full-time 15.00 39.27 9.50	30.000 15.10 25.36 88.69 +5.2% er 2012 Part-time 15.00	9.50 3.75 1.36 150.01 75.43 126.82 543.44 +5.8% Fall + Wir Full-time 7.50 159.63	92.55 30.00 15.10 25.36 170.63 +6.7% htter:	9.50 3.75 1.36 150.01 75.43 126.82 543.44 +5.8% Full-time Part-time Winte Full-time 7.50	30.0 15.1 25.3 170.6 +6.7 1,086.8 341.2 r 2013 Part-tim
U of T Community Radio The Varsity Athletics & Recreation Hart House Student Life Programs & Services Total Change From Previous Year Woodsworth College Woodsworth College Students' Association Students' Administrative Council Association of Part-time Undergraduate Students Arts & Science Students' Union	9.50 3.75 1.36 154.83 79.39 133.14 422.35 +4.0% Summe Full-time 15.00 40.38 0.00 9.50	0.00 0.00 0.00 30.97 15.89 26.63 91.79 +3.5% Part-time 15.00 0.00 18.30 0.00	9.50 3.75 1.87 154.83 79.39 133.14 572.75 +5.4% Fall + Will Full-time 712.74 0.00 9.50	0.00 0.00 0.00 30.97 15.89 26.63 174.25 +2.1% hter: 2013 Part-time 7.50 0.00 92.61 0.00	0.00 9.50 3.75 1.87 154.83 79.39 133.14 572.75 +5.4% Full-time Part-time Winte Full-time 7.50 172.74 0.00 9.50	92.61 0.00 0.00 0.00 30.97 15.89 26.63 174.25 +2.1% 1,145.50 348.50 r 2014 Part-time 7.50 0.00 92.61 0.00	9,50 3,75 1,33 150,01 75,43 126,82 406,11 +5,9% Summ. Full-time 15,00 39,27 - 9,50 3,75	30.000 15.10 25.36 88.69 +5.2% er 2012 Part-time 15.00	9.50 3.75 1.36 150.01 75.43 126.82 543.44 +5.8% Fall + Wir Full-time 7.50 159.63	92.55	9.50 3.75 1.36 150.01 75.43 126.82 543.44 +5.8% Full-time Part-time Winte Full-time 7.500 159.63	30.0 15.1 25.3 170.6 +6.7 1,086.8 341.2 r 2013 Part-tim
U of T Community Radio The Varsity Athletics & Recreation Hart House Student Life Programs & Services Total Change From Previous Year Woodsworth College Woodsworth College Students' Association Students' Administrative Council Association of Part-time Undergraduate Students Arts & Science Students' Union U of T Community Radio The Varsity	9.50 3.75 1.36 154.83 79.39 133.14 422.35 +4.0% Summe Full-time 15.00 40.38 0.00 9.50 3.75 1.36	0.00 0.00 0.00 30.97 15.89 26.63 91.79 +3.5% er 2013 Part-time 15.00 0.00 18.30 0.00 0.00	9.50 3.75 1.87 154.83 79.39 133.14 572.75 +5.4% Fall + Win Full-time 7.50 172.74 0.00 9.50 3.75 1.87	0.00 0.00 30.97 15.89 26.63 174.25 +2.1% hter: 2013 Part-time 7.50 0.00 92.61 0.00 0.00	0.00 9.50 3.75 1.87 154.83 79.39 133.14 572.75 +5.4% Full-time Part-time 7.50 172.74 0.00 9.50 3.75 1.87	92.61 0.00 0.00 30.97 15.89 26.63 174.25 +2.1% 1,145.50 r 2014 Part-time 7.50 0.00 92.61 0.00 0.00	9,50 3,75 1,33 150,01 75,43 126,82 406,11 +5,9% Summ Full-time 15,00 39,27 - 9,500 3,75 1,33	30.00 15.10 25.36 88.69 +5.2% er 2012 Part-time 15.00 - 18.23	9,50 3,75 1,36 150,01 75,43 126,82 543,44 +5.8% Fall + Wir Full-time 7,50 159,63 - 9,50 3,75 1,36	92.55 30.00 15.10 25.36 170.63 +6.7% htter: 2012 Part-time - 92.55	9.50 3.75 1.36 150.01 75.43 126.82 543.44 +5.8% Full-time Part-time Full-time 7.50 159.63 - 9.50 3.75 1.36	30.0 15.1 25.3 170.6 +6.7 1,086.8 341.2 r 2013 Part-tim 7.5
U of T Community Radio The Varsity Athletics & Recreation Hart House Student Life Programs & Services Total Change From Previous Year Woodsworth College Woodsworth College Students' Association Students' Administrative Council Association of Part-time Undergraduate Students Arts & Science Students' Union U of T Community Radio The Varsity Athletics & Recreation	9.50 3.75 1.36 154.83 79.39 133.14 422.35 +4.0% Summe Full-time 15.00 40.38 0.00 9.50 3.75 1.36 154.83	0.00 0.00 30.97 15.89 26.63 91.79 +3.5% Part-time 15.00 0.00 18.30 0.00 0.00 30.97	9.50 3.75 1.87 154.83 79.39 133.14 572.75 +5.4% Fall + Wir Full-time 7.50 172.74 0.00 9.50 3.755 1.87	0.00 0.00 30.97 15.89 26.63 174.25 +2.1% hter: 2013 Part-time 7.50 0.00 92.61 0.00 0.00 30.97	0.00 9.50 3.75 154.83 79.39 133.14 572.75 +5.4% Full-time 7.50 172.74 0.00 9.50 3.755 1.87	92.61 0.00 0.00 30.97 15.89 26.63 174.25 +2.1% 1,145.50 348.50 7.50 0.00 92.61 0.00 0.00 30.97	9.50 3.75 1.33 150.01 75.43 126.82 406.11 +5.9% Summ Full-time 15.00 39.27 - 9.50 3.75 1.33		9.50 3.75 1.36 150.01 75.43 126.82 543.44 +5.8% Fall + Wir Full-time 7.50 159.63 - 9.50 3.75 1.36 150.01	92.55 30.00 15.10 25.36 170.63 +6.7% hter: 2012 Part-time 7.50 - 92.55 30.00	9.50 3.75 1.36 150.01 75.43 126.82 543.44 +5.8% Full-time Full-time 7.50 159.63 - 9.50 3.75 1.36 150.01	30.0 15.1 25.3 170.6 +6.7 1,086.8 341.2 r 2013 Part-tim 7.5
U of T Community Radio The Varsity Athletics & Recreation Hart House Student Life Programs & Services Total Change From Previous Year Woodsworth College Woodsworth College Students' Association Students' Administrative Council Association of Part-time Undergraduate Students Arts & Science Students' Union U of T Community Radio The Varsity Athletics & Recreation Hart House	9.50 3.75 1.36 154.83 79.39 133.14 422.35 +4.0% Summe Full-time 15.00 40.38 0.00 9.50 3.75 1.36 154.83 79.39	0.00 0.00 30.97 15.89 26.63 91.79 +3.5% er 2013 Part-time 15.00 0.00 18.30 0.00 0.00 30.97 15.89	9.50 3.75 1.87 154.83 79.39 133.14 572.75 +5.4% Fall + Wit Full-time 7.50 172.74 0.00 9.50 3.75 1.87 154.83 79.39	0.00 0.00 30.97 15.89 26.63 174.25 +2.1% hter: 2013 Part-time 7.50 0.00 92.61 0.00 0.00 30.97 15.89	0.00 9.50 3.75 1.87 154.83 79.39 133.14 572.75 +5.4% Full-time 7.50 172.74 0.00 9.50 3.75 1.87 154.83 79.39	92.61 0.00 0.00 30.97 15.89 26.63 174.25 +2.1% 1,145.50 348.50 r 2014 Part-time 7.50 0.00 92.61 0.00 0.00 30.97 15.89	9.50 3.75 1.33 150.01 75.43 126.82 406.11 +5.9% Summ Full-time 15.00 39.27 - 9.50 3.75 1.33 150.01 75.43		9.50 3.75 1.36 150.01 75.43 126.82 543.44 +5.8% Fall + Wir Full-time 7.50 159.63 - 9.50 3.75 1.36 150.01 75.43	92.55 30.00 15.10 25.36 170.63 +6.7% hter: 2012 Part-time 7.50 - 92.55 - 30.00 15.10	9.50 3.75 1.36 150.01 75.43 126.82 543.44 +5.8% Full-time Part-time 7.50 159.63 - 9.50 3.75 1.36 150.01 75.43	30.0 15.1 25.3 170.6 +6.7' 1,086.8 341.2 r 2013 Part-tim 7.5 92.5
U of T Community Radio The Varsity Athletics & Recreation Hart House Student Life Programs & Services Total Change From Previous Year Woodsworth College Woodsworth College Woodsworth College Students' Association Students' Administrative Council Association of Part-time Undergraduate Students Arts & Science Students' Union U of T Community Radio The Varsity Athletics & Recreation Hart House Student Life Programs & Services	9.50 3.75 1.36 154.83 79.39 133.14 422.35 +4.0% Summe Full-time 15.00 40.38 0.00 9.50 3.75 1.36 154.83 79.39 133.14	0.00 0.00 30.97 15.89 26.63 91.79 +3.5% er 2013 Part-time 15.00 0.00 18.30 0.00 0.00 30.97 15.89 26.63	9.50 3.75 1.87 154.83 79.39 133.14 572.75 +5.4% Fall + Wil Full-time 7.50 172.74 0.00 9.50 3.75 1.87 154.83 79.39 133.14	0.00 0.00 30.97 15.89 26.63 174.25 +2.1% hter: 2013 Part-time 7.50 0.00 92.61 0.00 0.00 30.97 15.89 26.63	0.00 9.50 3.75 1.87 154.83 79.39 133.14 572.75 +5.4% Full-time Part-time Vinte Full-time 7.50 172.74 0.00 9.50 3.75 1.87 154.83 79.39 133.14	92.61 0.00 0.00 30.97 15.89 26.63 174.25 +2.1% 1,145.50 348.50 7 2014 Part-time 7.50 0.00 92.61 0.00 0.00 30.97 15.89 26.63	9.50 3.75 1.33 150.01 75.43 126.82 406.11 +5.9% Summr Full-time 15.00 39.27 - 9.50 3.75 1.33 150.01 75.43 126.82		9.50 3.75 1.36 150.01 75.43 126.82 543.44 +5.8% Fall + Wir Full-time 7.50 159.63 - 9.50 3.75 1.36 150.01 75.43 126.82	92.55 30.00 15.10 25.36 170.63 +6.7% hter: 2012 Part-time 7.50 - 92.55 30.00 15.10 25.36	9.50 3.75 1.36 150.01 75.43 126.82 543.44 +5.8% Full-time Part-time Winte: Full-time 7.50 159.63 - 9.50 3.75 1.36 150.01 75.43 126.82	30.0 15.1 25.3 170.6 +6.7 1,086.8 341.2 7 2013 Part-tim 7.5 92.5 30.0 15.1 25.3
U of T Community Radio The Varsity Athletics & Recreation Hart House Student Life Programs & Services Total Change From Previous Year Woodsworth College Woodsworth College Students' Association Students' Administrative Council Association of Part-time Undergraduate Students Arts & Science Students' Union U of T Community Radio The Varsity Athletics & Recreation Hart House	9.50 3.75 1.36 154.83 79.39 133.14 422.35 +4.0% Summe Full-time 15.00 40.38 0.00 9.50 3.75 1.36 154.83 79.39	0.00 0.00 30.97 15.89 26.63 91.79 +3.5% er 2013 Part-time 15.00 0.00 18.30 0.00 0.00 30.97 15.89	9.50 3.75 1.87 154.83 79.39 133.14 572.75 +5.4% Fall + Wit Full-time 7.50 172.74 0.00 9.50 3.75 1.87 154.83 79.39	0.00 0.00 30.97 15.89 26.63 174.25 +2.1% hter: 2013 Part-time 7.50 0.00 92.61 0.00 0.00 0.00 30.97 15.89 26.63	0.00 9.50 3.75 1.87 154.83 79.39 133.14 572.75 +5.4% Full-time 7.50 172.74 0.00 9.50 3.75 1.87 154.83 79.39	92.61 0.00 0.00 30.97 15.89 26.63 174.25 +2.1% 1,145.50 348.50 7 2014 Part-time 7.50 0.00 92.61 0.00 0.00 30.97 15.89 26.63	9.50 3.75 1.33 150.01 75.43 126.82 406.11 +5.9% Summ Full-time 15.00 39.27 - 9.50 3.75 1.33 150.01 75.43		9.50 3.75 1.36 150.01 75.43 126.82 543.44 +5.8% Fall + Wir Full-time 7.50 159.63 - 9.50 3.75 1.36 150.01 75.43	92.55 30.00 15.10 25.36 170.63 +6.7% hter: 2012 Part-time 7.50 - 92.55 - 30.00 15.10	9.50 3.75 1.36 150.01 75.43 126.82 543.44 +5.8% Full-time Part-time 7.50 159.63 - 9.50 3.75 1.36 150.01 75.43	30.0 15.1 25.3 170.6 +6.7 1,086.8 341.2 r 2013 Part-tim

Part-time **347.20**

Part-time **341.02**

ARTS AND SCIENCE DIVISIONS (continued)

University of Toronto Mississauga	Summ	er 2013	Fall	2013	Winte	r 2014	Summe	er 2012	Fall	2012	Winte	r 2013
	Full-time	Part-time	Full-time	Part-time	Full-time	Part-time	Full-time	Part-time			Full-time	Part-time
Erindale College Student Union	134.81	0.00	111.89	90.49	111.89	90.49	126.03	0.00	105.31	0.00	105.31	0.00
The Medium	0.00	0.00	3.63	1.21	3.63	1.21	0.00	0.00	3.63	1.21	3.63	1.21
U of T at Mississauga Athletics Council	2.77	2.77	4.30	1.39	4.30	1.39	2.77	2.77	4.30	1.39	4.30	1.39
Erindale Part-time Undergraduate Students	0.00	99.87	0.00	0.00	0.00	0.00	0.00	93.95	0.00	4.75	0.00	4.75
VIBE - Radio Erindale	2.00	0.00	2.00	0.00	2.00	0.00	2.00	0.00	2.00	0.00	2.00	0.00
Students' Administrative Council	31.36	0.00	162.79	0.00	162.79	0.00	30.87	_	150.61	_	150.61	_
Association of Part-time Undergraduate Students	0.00	18.30	0.00	92.61	0.00	92.61	_	18.23	_	92.55	-	92.55
U of T Community Radio	0.50	0.00	0.50	0.00	0.50	0.00	0.50	_	0.50	_	0.50	_
The Varsity	1.36	0.00	1.87	0.00	1.87	0.00	1.33	_	1.36	_	1.36	_
Physical Education & Athletics	164.20	32.84	164.20	32.84	164.20	32.84	160.21	32.04	160.21	32.04	160.21	32.04
Athletics & Recreation	17.96	3.59	17.96	3.59	17.96	3.59	17.40	3.48	17.40	3.48	17.40	3.48
Hart House	2.44	0.49	2.44	0.49	2.44	0.49	2.32	0.47	2.32	0.47	2.32	0.47
Health Service	33.01	6.60	33.01	6.60	33.01	6.60	28.67	5.73	28.67	5.73	28.67	5.73
Student Services	139.26	28.05	139.26	28.05	139.26	28.05	133.70	26.74	133.70	26.74	133.70	26.74
0 0 11 0 1	0.00	0.00	4.66	0.89	4.66	0.89	0.00	0.00	4.45	0.89	4.45	0.89
Summer Shuttle Services					040.54	050.40	505.80	183.41	614.46	169.25	614.46	169.25
Summer Shuttle Services Total	529.67	192.51	648.51	258.16	648.51	258.16	505.60	103.41	017.70	103.23	017.70	
	529.67 +4.7%	192.51 +5.0%	648.51 +5.5%	258.16 +52.5%	+5.5%	+52.5%	+228.1%		+3.8%	+5.7%	+3.8%	+5.7%
Total				+52.5%						+5.7%		
Total			+5.5%	+52.5% iter:	+5.5%	+52.5%			+3.8%	+5.7%	+3.8%	+5.7%
Total Change From Previous Year	+4.7%		+5.5%	+52.5% iter:	+5.5% Full-time	+52.5% 1,297.02 516.32	+228.1%		+3.8%	+5.7% hter:	+3.8% Full-time	+5.7% 1,228.92 338.50
Total	+4.7%	+5.0%	+5.5% Fall + Wir	+52.5% hter:	+5.5% Full-time Part-time Winte	+52.5% 1,297.02 516.32	+228.1%	+644.4% er 2012	+3.8% Fall + Wir	+5.7% hter:	+3.8% Full-time Part-time	+5.7% 1,228.92 338.50 r 2013
Total Change From Previous Year	+4.7%	+5.0% er 2013	+5.5% Fall + Wir	+52.5% hter:	+5.5% Full-time Part-time Winte	+52.5% 1,297.02 516.32	+228.1%	+644.4% er 2012	+3.8% Fall + Wir	+5.7% hter:	+3.8% Full-time Part-time Winte	+5.7% 1,228.92 338.50 r 2013
Total Change From Previous Year University of Toronto Scarborough	+4.7% Summer	+5.0% er 2013 Part-time	+5.5% Fall + Wir Fall : Full-time	+52.5% hter: 2013 Part-time	+5.5% Full-time Part-time Wintel Full-time	+52.5% 1,297.02 516.32 r 2014 Part-time	Summe Full-time 114.02	+644.4% er 2012 Part-time	+3.8% Fall + Wir Fall : Full-time	+5.7% hter: 2012 Part-time	+3.8% Full-time Part-time Winter Full-time	+5.7% 1,228.92 338.50 r 2013 Part-time 21.07
Total Change From Previous Year University of Toronto Scarborough Scarborough Campus Students' Council	Summe Full-time 469.41	+5.0% er 2013 Part-time 20.97	+5.5% Fall + Wir Fall Full-time 242.52	+52.5% iter: 2013 Part-time 21.51	+5.5% Full-time Part-time Winte Full-time 242.52	+52.5% 1,297.02 516.32 r 2014 Part-time 21.51	+228.1% Summer Full-time 114.02 0.00	+644.4% er 2012 Part-time 20.56	+3.8% Fall + Wir Fall: Full-time 229.94	+5.7% nter: 2012 Part-time 21.07	+3.8% Full-time Part-time Winter Full-time 229.94 3.50	+5.7% 1,228.92 338.50 r 2013 Part-time 21.07 0.00
Total Change From Previous Year University of Toronto Scarborough Scarborough Campus Students' Council Scarborough Campus Students' Press (The Underground)	+4.7% Summer Full-time 469.41 0.00	+5.0% er 2013 Part-time 20.97 0.00	+5.5% Fall + Wir Fall Full-time 242.52 3.50	+52.5% hter: 2013 Part-time 21.51 0.00	+5.5% Full-time Part-time Winte Full-time 242.52 3.50	+52.5% 1,297.02 516.32 r 2014 Part-time 21.51 0.00	+228.1% Summer Full-time 114.02 0.00 0.00	+644.4% er 2012 Part-time 20.56 0.00	+3.8% Fall + Wir Fall : Full-time 229.94 3.50	+5.7% hter: 2012 Part-time 21.07 0.00	+3.8% Full-time Part-time Winte Full-time 229.94 3.50	+5.7% 1,228.92 338.50 r 2013 Part-time 21.07 0.00 0.00
Total Change From Previous Year University of Toronto Scarborough Scarborough Campus Students' Council Scarborough Campus Students' Press (The Underground) Scarborough College Athletic Association	+4.7% Summing Full-time 469.41 0.00 0.00	+5.0% er 2013 Part-time 20.97 0.00 0.00	+5.5% Fall + Wir Fall Full-time 242.52 3.50 3.50	+52.5% hter: 2013 Part-time 21.51 0.00 0.00	+5.5% Full-time Part-time Winte Full-time 242.52 3.50 3.50	+52.5% 1,297.02 516.32 7 2014 Part-time 21.51 0.00 0.00	+228.1% Summer Full-time 114.02 0.00 0.00 0.00	+644.4% er 2012 Part-time 20.56 0.00 0.00	+3.8% Fall + Wir Fall: Full-time 229.94 3.50 3.50	+5.7% hter: 2012 Part-time 21.07 0.00 0.00	+3.8% Full-time Part-time Winte Full-time 229.94 3.50 3.50	+5.7% 1,228.92 338.50 r 2013 Part-time 21.07 0.00 0.00 0.00
Total Change From Previous Year University of Toronto Scarborough Scarborough Campus Students' Council Scarborough Campus Students' Press (The Underground) Scarborough College Athletic Association Scarborough Campus Coummunity Radio (CSCR)	+4.7% Summing Full-time 469.41 0.00 0.00 4.85	+5.0% er 2013 Part-time 20.97 0.00 0.00 0.00	+5.5% Fall + Wir Fall Full-time 242.52 3.50 3.50 4.85	+52.5% hter: 2013 Part-time 21.51 0.00 0.00 0.00	+5.5% Full-time Part-time Winte Full-time 242.52 3.50 3.50 4.85	+52.5% 1,297.02 516.32 7 2014 Part-time 21.51 0.00 0.00 0.00	**228.1% **Summing Full-time** 114.02 0.00 0.00 0.00	+644.4% er 2012 Part-time 20.56 0.00 0.00 0.00	+3.8% Fall + Wir Fall: Full-time 229.94 3.50 3.50 4.85	+5.7% hter: 2012 Part-time 21.07 0.00 0.00 0.00	+3.8% Full-time Part-time Winte Full-time 229.94 3.50 3.50 4.85	+5.7% 1,228.92 338.50 r 2013 Part-time 21.07 0.00 0.00 0.00
Total Change From Previous Year University of Toronto Scarborough Scarborough Campus Students' Council Scarborough Campus Students' Press (The Underground) Scarborough College Athletic Association Scarborough Campus Coummunity Radio (CSCR) Association of Part-time Undergraduate Students	+4.7% Summ Full-time 469.41 0.00 0.00 4.85 0.00	+5.0% er 2013 Part-time 20.97 0.00 0.00 0.00 18.30	+5.5% Fall + Wir Fall Full-time 242.52 3.50 3.50 4.85 0.00	+52.5% tter: 2013 Part-time 21.51 0.00 0.00 0.00 92.61	+5.5% Full-time Part-time Winte Full-time 242.52 3.50 3.50 4.85 0.00	+52.5% 1,297.02 516.32 7 2014 Part-time 21.51 0.00 0.00 0.00 92.61	**Summer Full-time** 114.02 0.00 0.00 0.00	+644.4% er 2012 Part-time 20.56 0.00 0.00 0.00 18.23	+3.8% Fall + Wir Fall: Full-time 229.94 3.50 3.50 4.85	+5.7% hter: 2012 Part-time 21.07 0.00 0.00 0.00 92.55	+3.8% Full-time Part-time Winte Full-time 229.94 3.50 3.50 4.85	+5.7% 1,228.92 338.50 r 2013 Part-time 21.07 0.00 0.00 0.00
Total Change From Previous Year University of Toronto Scarborough Scarborough Campus Students' Council Scarborough Campus Students' Press (The Underground) Scarborough College Athletic Association Scarborough Campus Coummunity Radio (CSCR) Association of Part-time Undergraduate Students U of T Community Radio	\$umm Full-time 469.41 0.00 0.00 4.85 0.00 0.50	+5.0% er 2013 Part-time 20.97 0.00 0.00 0.00 18.30 0.00	+5.5% Fall + Wir Fall Full-time 242.52 3.50 3.50 4.85 0.00 0.50	+52.5% tter: 2013 Part-time 21.51 0.00 0.00 0.00 92.61 0.00	+5.5% Full-time Part-time Winte Full-time 242.52 3.50 3.50 4.85 0.00 0.50	+52.5% 1,297.02 516.32 7 2014 Part-time 21.51 0.00 0.00 0.00 92.61 0.00	**Summer Full-time** 114.02 0.00 0.00 0.00 0.50	+644.4% er 2012 Part-time 20.56 0.00 0.00 0.00 18.23	+3.8% Fall + Wir Fall : Full-time 229.94 3.50 3.50 4.85 - 0.50	+5.7% hter: 2012 Part-time 21.07 0.00 0.00 0.00 92.55	+3.8% Full-time Part-time Winte Full-time 229.94 3.50 3.50 4.85 - 0.50	+5.7% 1,228.92 338.50 r 2013 Part-time 21.07 0.00 0.00 0.00 92.55
Total Change From Previous Year University of Toronto Scarborough Scarborough Campus Students' Council Scarborough Campus Students' Press (The Underground) Scarborough College Athletic Association Scarborough Campus Coummunity Radio (CSCR) Association of Part-time Undergraduate Students U of T Community Radio The Varsity	+4.7% Summ Full-time 469.41 0.00 0.00 4.85 0.00 0.50 1.36	+5.0% er 2013 Part-time 20.97 0.00 0.00 18.30 0.00 0.00	+5.5% Fall + Wir Fall Full-time 242.52 3.50 3.50 4.85 0.00 0.50 1.87	+52.5% iter: 2013 Part-time 21.51 0.00 0.00 92.61 0.00 0.00	+5.5% Full-time Part-time Winte Full-time 242.52 3.50 4.85 0.00 0.50 1.87	+52.5% 1,297.02 516.32 r 2014 Part-time 21.51 0.00 0.00 92.61 0.00 0.00	#228.1% Summ Full-time 114.02 0.00 0.00 0.50 1.33 113.07	+644.4% er 2012 Part-time 20.56 0.00 0.00 18.23 -	+3.8% Fall + Wir Fall : Full-time 229.94 3.50 3.50 4.85 - 0.50 1.36	+5.7% hter: 2012 Part-time 21.07 0.00 0.00 92.55 -	+3.8% Full-time Part-time Winte Full-time 229.94 3.50 3.50 4.85 - 0.50 1.36	+5.7% 1,228.92 338.50 r 2013 Part-time 21.07 0.00 0.00 92.55
Total Change From Previous Year University of Toronto Scarborough Scarborough Campus Students' Council Scarborough Campus Students' Press (The Underground) Scarborough College Athletic Association Scarborough Campus Coummunity Radio (CSCR) Association of Part-time Undergraduate Students U of T Community Radio The Varsity Scarborough College Athletic Fee	+4.7% Summire Full-time 469.41 0.00 0.00 4.85 0.00 0.50 1.36 116.00	+5.0% er 2013 Part-time 20.97 0.00 0.00 0.00 18.30 0.00 23.20	+5.5% Fall + Wir Fall + Wir Full-time 242.52 3.50 4.85 0.00 0.50 1.87 116.00	+52.5% ter: 2013 Part-time 21.51 0.00 0.00 92.61 0.00 0.00 23.20	+5.5% Full-time Part-time Winte Full-time 242.52 3.50 4.85 0.00 0.50 1.87 116.00	+52.5% 1,297.02 516.32 7 2014 Part-time 21.51 0.00 0.00 92.61 0.00 0.00 23.20	Summ Full-time 114.02 0.00 0.00 0.50 1.33 113.07 17.40	+644.4% er 2012 Part-time 20.56 0.00 0.00 18.23 22.61	+3.8% Fall + Wir Full-time 229.94 3.50 3.50 4.85 - 0.50 1.36 113.07	+5.7% hter: 2012 Part-time 21.07 0.00 0.00 92.55 22.61	+3.8% Full-time Part-time Winte Full-time 229.94 3.50 3.50 4.85 - 0.50 1.36 113.07	+5.7% 1,228.92 338.50 r 2013 Part-time 21.07 0.00 0.00 92.55 22.61 3.48
Total Change From Previous Year University of Toronto Scarborough Scarborough Campus Students' Council Scarborough Campus Students' Press (The Underground) Scarborough College Athletic Association Scarborough Campus Coummunity Radio (CSCR) Association of Part-time Undergraduate Students U of T Community Radio The Varsity Scarborough College Athletic Fee Athletics & Recreation	Summ Full-time 469.41 0.00 0.00 4.85 0.000 0.50 1.36 116.00	+5.0% er 2013 Part-time 20.97 0.00 0.00 0.00 18.30 0.00 23.20 3.59	+5.5% Fall + Wir Fall - Hinter 242.52 3.50 3.50 4.85 0.000 1.87 116.00 17.96	+52.5% tter: 2013 Part-time 21.51 0.00 0.00 92.61 0.00 0.00 23.20 3.59	+5.5% Full-time Part-time Winte Full-time 242.52 3.50 3.50 4.85 0.00 0.50 1.87 116.00 17.96	+52.5% 1,297.02 516.32 7 2014 Part-time 21.51 0.00 0.00 92.61 0.00 0.00 23.20 3.59	Summ Full-time 114.02 0.00 0.00 0.50 1.33 113.07 17.40	er 2012 Part-time 20.56 0.00 0.00 18.23 - 22.61 3.48	+3.8% Fall + Wir Fall : Full-time 229.94 3.50 3.50 4.85 - 0.50 1.36 113.07 17.40	+5.7% hter: 2012 Part-time 21.07 0.00 0.00 92.55 - 22.61 3.48	+3.8% Full-time Part-time Winte Full-time 229.94 3.50 3.50 4.85 - 0.50 1.36 113.07 17.40	+5.7% 1,228.92 338.50 r 2013 Part-time 21.07 0.00 0.00 92.55 - 22.61 3.48 0.47
Total Change From Previous Year University of Toronto Scarborough Scarborough Campus Students' Council Scarborough Campus Students' Press (The Underground) Scarborough College Athletic Association Scarborough Campus Coummunity Radio (CSCR) Association of Part-time Undergraduate Students U of T Community Radio The Varsity Scarborough College Athletic Fee Athletics & Recreation Hart House	Summ Full-time 469.41 0.000 4.85 0.00 0.50 1.36 116.00 17.96 2.44	+5.0% er 2013 Part-time 20.97 0.00 0.00 0.00 18.30 0.00 23.20 3.59 0.49	+5.5% Fall + Wir Full-time 242.52 3.50 4.85 0.00 0.50 1.87 116.00 17.96 2.44	+52.5% ter: 2013 Part-time 21.51 0.00 0.00 0.00 92.61 0.00 0.00 23.20 3.59 0.49	+5.5% Full-time Part-time Winte Full-time 242.52 3.50 3.50 4.85 0.00 0.50 1.87 116.00 17.96 2.44	+52.5% 1,297.02 516.32 7 2014 Part-time 21.51 0.00 0.00 92.61 0.00 0.00 23.20 3.59 0.49	**Summh Full-time	er 2012 Part-time 20.56 0.00 0.00 18.23 - 22.61 3.48 0.47	+3.8% Fall + Wir Fall : Full-time 229.94 3.50 3.50 4.85 - 0.50 1.36 113.07 17.40 2.32	+5.7% hter: 2012 Part-time 21.07 0.00 0.00 92.55 22.61 3.48 0.47	+3.8% Full-time Part-time Winter Full-time 229.94 3.50 4.85 - 0.50 1.36 113.07 17.40 2.32	+5.7% 1,228.92 338.50 r 2013 Part-time 21.07 0.00 0.00 92.55 22.61 3.48 0.47 11.27
Total Change From Previous Year University of Toronto Scarborough Scarborough Campus Students' Council Scarborough Campus Students' Press (The Underground) Scarborough College Athletic Association Scarborough Campus Coummunity Radio (CSCR) Association of Part-time Undergraduate Students U of T Community Radio The Varsity Scarborough College Athletic Fee Athletics & Recreation Hart House Health Service	Summ Full-time 469.41 0.00 0.50 1.36 116.00 17.96 2.44 57.85	+5.0% er 2013 Part-time 20.97 0.00 0.00 18.30 0.00 23.20 3.59 0.49 11.57	+5.5% Fall + Wir Full-time 242.52 3.50 4.85 0.00 0.50 1.87 116.00 17.96 2.44 57.85	+52.5% tter: 2013 Part-time 21.51 0.00 0.00 92.61 0.00 23.20 3.59 0.49 11.57	+5.5% Full-time Part-time Winte Full-time 242.52 3.50 4.85 0.00 0.50 1.87 116.00 17.96 2.44 57.85	+52.5% 1,297.02 516.32 72014 Part-time 21.51 0.00 0.00 92.61 0.00 23.20 3.59 0.49 11.57	**Summin Full-time 114.02	+644.4% er 2012 Part-time 20.56 0.00 0.00 18.23 - 22.61 3.48 0.47 11.27	+3.8% Fall + Wir Full-time 229.94 3.50 4.85 - 0.50 1.36 113.07 17.40 2.32 56.37	+5.7% hter: 2012 Part-time 21.07 0.00 0.00 92.55 22.61 3.48 0.47 11.27	+3.8% Full-time Part-time Winter Eull-time 229.94 3.50 4.85 - 0.50 1.36 113.07 17.40 2.32 56.37	+5.7% 1,228.92 338.50 r 2013 Part-time 21.07 0.00 0.00 92.55 22.61 3.48 0.47 11.27
Total Change From Previous Year University of Toronto Scarborough Scarborough Campus Students' Council Scarborough Campus Students' Press (The Underground) Scarborough College Athletic Association Scarborough Campus Coummunity Radio (CSCR) Association of Part-time Undergraduate Students U of T Community Radio The Varsity Scarborough College Athletic Fee Athletics & Recreation Hart House Health Service Student Services	Summ Full-time 469.41 0.00 0.00 0.50 1.36 116.00 17.96 2.44 57.85	+5.0% er 2013 Part-time 20.97 0.00 0.00 18.30 0.00 23.20 3.59 0.49 11.57 31.55	+5.5% Fall + Wir Full-time 242.52 3.50 4.85 0.00 0.50 1.87 116.00 17.96 2.44 57.85	+52.5% tter: 2013 Part-time 21.51 0.00 0.00 92.61 0.00 23.20 3.59 0.49 11.57 31.55	+5.5% Full-time Part-time 242.52 3.50 4.85 0.00 0.50 1.87 116.00 17.96 2.44 57.85	+52.5% 1,297.02 516.32 7 2014 Part-time 21.51 0.00 0.00 92.61 0.00 23.59 0.49 11.57 31.55	**Summ** Full-time 114.02 0.00 0.00 0.50 1.33 113.07 17.40 2.32 56.37 155.33	+644.4% er 2012 Part-time 20.56 0.00 0.00 18.23 22.61 3.48 0.47 11.27 31.07	+3.8% Fall + Wir Full-time 229.94 3.50 3.50 4.85 - 0.50 1.36 113.07 17.40 2.32 56.37 155.33	+5.7% hter: 2012 Part-time 21.07 0.00 0.00 92.55 22.61 3.48 0.47 11.27 31.07	+3.8% Full-time Part-time Winte Full-time 229.94 3.50 4.85 - 0.50 1.36 113.07 17.40 2.32 56.37 155.33	+5.7% 1,228.92 338.50 r 2013 Part-time 21.07 0.00 0.00 92.55 22.61 3.48 0.47 11.27 31.07
Total Change From Previous Year University of Toronto Scarborough Scarborough Campus Students' Council Scarborough Campus Students' Press (The Underground) Scarborough Campus Students' Press (The Underground) Scarborough Campus Coummunity Radio (CSCR) Association of Part-time Undergraduate Students U of T Community Radio The Varsity Scarborough College Athletic Fee Athletics & Recreation Hart House Health Service Student Services Total	#4.7% Summr Full-time 469.41 0.00 0.00 4.85 0.00 0.50 1.36 116.00 17.96 2.44 57.85 157.77	+5.0% Part-time 20.97 0.00 0.00 18.30 0.00 23.20 3.59 0.49 11.57 31.55	+5.5% Fall + Wir Fall + Wir Full-time 242.52 3.50 3.50 4.85 0.00 0.50 1.87 116.00 17.96 2.44 57.85 157.77	+52.5% tter: 2013 Part-time 21.51 0.00 0.00 0.00 92.61 0.00 23.20 3.59 0.49 11.57 31.55 184.52 +1.1%	+5.5% Full-time Part-time Winte Full-time 242.52 3.50 3.50 4.85 0.00 0.50 1.87 116.00 17.96 2.44 57.85 157.77	+52.5% 1,297.02 516.32 72014 Part-time 21.51 0.00 0.00 0.00 0.00 23.20 3.59 0.49 11.57 31.55	**228.1% **Summ** Full-time** 114.02 0.00 0.00 0.500 1.33 113.07 17.40 2.32 56.37 155.33 460.34	+644.4% Part-time 20.56 0.00 0.00 18.23 22.61 3.48 0.47 11.27 31.07	+3.8% Fall + Wir Fall - Wir Full-time 229.94 3.50 3.50 4.85 - 0.50 1.36 113.07 17.40 2.32 56.37 155.33	+5.7% hter: 2012 Part-time 21.07 0.00 0.00 92.55 - 22.61 3.48 0.47 11.27 31.07 182.52 +5.4%	+3.8% Full-time Part-time 229.94 4.85 - 0.500 1.36 113.07 17.40 2.32 56.37 155.33 588.14	+5.7% 1,228.92 338.50 r 2013 Part-time 21.07 0.00 0.00 92.55 - 22.61 3.48 0.47 11.27 31.07

ARTS AND SCIENCE DIVISIONS - Federated Colleges

St. Michael's College	Summe	er 2013	Fall	2013	Winte	r 2014	Summe	er 2012	Fall	2012	Winter	2013
of Michael 3 College						-		-		-	Full-time	
St. Michael's College Student Union	0.00	0.00	14.00	10.50	14.00	10.50	0.00	0.00	14.00	10.50	14.00	10.50
The Mike	0.00	0.00	2.60	1.50	2.60	1.50	0.00	0.00	2.60	1.50	2.60	1.50
College Fee	_	_	97.50	48.75	97.50	48.75	_	_	97.50	48.75	97.50	48.75
Campaign Fee	_	_	15.00	15.00	15.00	15.00	_	_	15.00	15.00	15.00	15.00
Students' Administrative Council	40.38	0.00	172.74	0.00	172.74	0.00	39.27	_	159.63	_	159.63	_
Association of Part-time Undergraduate Students	0.00	18.30	0.00	92.61	0.00	92.61	_	18.23	_	92.55	_	92.55
Arts & Science Students' Union	9.50	0.00	9.50	0.00	9.50	0.00	9.50	_	9.50	_	9.50	_
U of T Community Radio	3.75	0.00	3.75	0.00	3.75	0.00	3.75	_	3.75	_	3.75	_
The Varsity	1.36	0.00	1.87	0.00	1.87	0.00	1.33	_	1.36	_	1.36	_
Athletics & Recreation	154.83	30.97	154.83	30.97	154.83	30.97	150.01	30.00	150.01	30.00	150.01	30.00
Hart House	79.39	15.89	79.39	15.89	79.39	15.89	75.43	15.10	75.43	15.10	75.43	15.10
Student Life Programs & Services	133.14	26.63	133.14	26.63	133.14	26.63	126.82	25.36	126.82	25.36	126.82	25.36
Total	422.35	91.79	684.32	241.85	684.32	241.85	406.11	88.69	655.60	238.76	655.60	238.76
Change From Previous Year	+4.0%	+3.5%	+4.4%	+1.3%	+4.4%	+1.3%	+5.9%	+5.2%	+4.8%	+4.7%	+4.8%	+4.7%
-	_		Fall + Wir	nter:	Full-time	1,368.64			Fall + Wir	iter:	Full-time	1,311.20
					Part-time	483.70					Part-time	477.52
Trinity College	0											
		er 2013	Fall			r 2014	Summe		Fall :		Winter	
, ,				Part-time	Full-time		Full-time	Part-time			Full-time	
Trinity College Meeting			Full-time 44.28	Part-time 44.28	Full-time 44.28					Part-time 44.40	Full-time 44.40	Part-time 44.40
Trinity College Meeting College Fee	Full-time	Part-time 0.00	Full-time 44.28 147.00	Part-time 44.28 73.50	Full-time 44.28 147.00	Part-time 44.28 73.50	Full-time 0.00	Part-time	Full-time 44.40 144.00	Part-time	Full-time 44.40 144.00	Part-time
Trinity College Meeting College Fee Students' Administrative Council	Full-time 0.00 - 40.38	0.00 - 0.00	Full-time 44.28 147.00 172.74	Part-time 44.28 73.50 0.00	Full-time 44.28 147.00 172.74	Part-time 44.28 73.50 0.00	Full-time 0.00	Part-time 0.00	Full-time 44.40	Part-time 44.40 72.00	Full-time 44.40	Part-time 44.40 72.00
Trinity College Meeting College Fee Students' Administrative Council Association of Part-time Undergraduate Students	Full-time 0.00	Part-time 0.00	Full-time 44.28 147.00	Part-time 44.28 73.50	Full-time 44.28 147.00	Part-time 44.28 73.50	Full-time 0.00 - 39.27 -	Part-time 0.00	Full-time 44.40 144.00	Part-time 44.40 72.00	Full-time 44.40 144.00	Part-time 44.40
Trinity College Meeting College Fee Students' Administrative Council Association of Part-time Undergraduate Students Arts & Science Students' Union	Full-time 0.00 - 40.38	0.00 - 0.00	Full-time 44.28 147.00 172.74	Part-time 44.28 73.50 0.00	Full-time 44.28 147.00 172.74	Part-time 44.28 73.50 0.00	Full-time 0.00 - 39.27 - 9.50	Part-time 0.00 -	Full-time 44.40 144.00 159.63	Part-time 44.40 72.00	Full-time 44.40 144.00 159.63	Part-time 44.40 72.00
Trinity College Meeting College Fee Students' Administrative Council Association of Part-time Undergraduate Students Arts & Science Students' Union	Full-time 0.00 - 40.38 0.00	0.00 - 0.00 18.30	Full-time 44.28 147.00 172.74 0.00	Part-time 44.28 73.50 0.00 92.61	Full-time 44.28 147.00 172.74 0.00	Part-time 44.28 73.50 0.00 92.61	Full-time 0.00 - 39.27 -	Part-time 0.00 - - 18.23	Full-time 44.40 144.00 159.63	Part-time 44.40 72.00 - 92.55	Full-time 44.40 144.00 159.63	Part-time 44.40 72.00
Trinity College Meeting College Fee Students' Administrative Council Association of Part-time Undergraduate Students Arts & Science Students' Union U of T Community Radio The Varsity	Full-time 0.00 - 40.38 0.00 9.50 3.75 1.36	Part-time 0.00 - 0.00 18.30 0.00 0.00 0.00	Full-time 44.28 147.00 172.74 0.00 9.50 3.75 1.87	Part-time 44.28 73.50 0.00 92.61 0.00 0.00 0.00	Full-time 44.28 147.00 172.74 0.00 9.50	Part-time 44.28 73.50 0.00 92.61 0.00	9.50 39.27 9.50 3.75 1.33	Part-time 0.00 - - 18.23 - -	Full-time 44.40 144.00 159.63 - 9.50	Part-time 44.40 72.00 - 92.55	Full-time 44.40 144.00 159.63 - 9.50 3.75 1.36	Part-time 44.40 72.00 92.55
Trinity College Meeting College Fee Students' Administrative Council Association of Part-time Undergraduate Students Arts & Science Students' Union U of T Community Radio The Varsity Athletics & Recreation	Full-time 0.00 - 40.38 0.00 9.50 3.75 1.36 154.83	Part-time 0.00 - 0.00 18.30 0.00 0.00 0.00 30.97	Full-time 44.28 147.00 172.74 0.00 9.50 3.75 1.87 154.83	Part-time 44.28 73.50 0.00 92.61 0.00 0.00 0.00 30.97	Full-time 44.28 147.00 172.74 0.00 9.50 3.75 1.87 154.83	Part-time 44.28 73.50 0.00 92.61 0.00 0.00 0.00 30.97	9.50 39.27 9.50 3.75 1.33 150.01	Part-time 0.00 18.23 30.00	Full-time 44.40 144.00 159.63 - 9.50 3.75 1.36 150.01	Part-time 44.40 72.00 92.55 30.00	Full-time 44.40 144.00 159.63 - 9.50 3.75 1.36 150.01	Part-time 44.40 72.00 92.55 30.00
Trinity College Meeting College Fee Students' Administrative Council Association of Part-time Undergraduate Students Arts & Science Students' Union U of T Community Radio The Varsity Athletics & Recreation Hart House	Full-time 0.00 - 40.38 0.00 9.50 3.75 1.36	Part-time 0.00 - 0.00 18.30 0.00 0.00 0.00 30.97 15.89	Full-time 44.28 147.00 172.74 0.00 9.50 3.75 1.87	Part-time 44.28 73.50 0.00 92.61 0.00 0.00 0.00 30.97 15.89	Full-time 44.28 147.00 172.74 0.00 9.50 3.75 1.87	Part-time 44.28 73.50 0.00 92.61 0.00 0.00 0.00	9.50 39.27 9.50 3.75 1.33	Part-time 0.00 - - 18.23 - -	Full-time 44.40 144.00 159.63 - 9.50 3.75 1.36	Part-time 44.40 72.00 - 92.55	Full-time 44.40 144.00 159.63 - 9.50 3.75 1.36 150.01	Part-time 44.40 72.00 92.55
Trinity College Meeting College Fee Students' Administrative Council Association of Part-time Undergraduate Students Arts & Science Students' Union U of T Community Radio The Varsity Athletics & Recreation	Full-time 0.00 - 40.38 0.00 9.50 3.75 1.36 154.83	Part-time 0.00 - 0.00 18.30 0.00 0.00 0.00 30.97 15.89 26.63	Full-time 44.28 147.00 172.74 0.00 9.50 3.75 1.87 154.83 79.39 133.14	Part-time 44.28 73.50 0.00 92.61 0.00 0.00 0.00 30.97 15.89 26.63	Full-time 44.28 147.00 172.74 0.00 9.50 3.75 1.87 154.83 79.39 133.14	Part-time 44.28 73.50 0.00 92.61 0.00 0.00 0.00 30.97 15.89 26.63	Full-time 0.00 - 39.27 - 9.50 3.75 1.33 150.01 75.43 126.82	Part-time 0.00 18.23 30.00 15.10 25.36	Full-time 44.40 144.00 159.63 - 9.50 3.75 1.36 150.01	Part-time 44.40 72.00 - 92.55 30.00 15.10 25.36	Full-time 44.40 144.00 159.63 - 9.50 3.75 1.36 150.01	Part-time 44.40 72.00 - 92.55 30.00 15.10 25.36
Trinity College Meeting College Fee Students' Administrative Council Association of Part-time Undergraduate Students Arts & Science Students' Union U of T Community Radio The Varsity Athletics & Recreation Hart House Student Life Programs & Services Total	Full-time 0.00 - 40.38 0.00 9.50 3.75 1.36 154.83 79.39 133.14 422.35	Part-time 0.00 - 0.00 18.30 0.00 0.00 30.97 15.89 26.63 91.79	Full-time 44.28 147.00 172.74 0.00 9.50 3.75 1.87 154.83 79.39 133.14 746.50	Part-time 44.28 73.50 0.00 92.61 0.00 0.00 30.97 15.89 26.63 283.88	Full-time 44.28 147.00 172.74 0.00 9.50 3.75 1.87 154.83 79.39 133.14 746.50	Part-time 44.28 73.50 0.00 92.61 0.00 0.00 30.97 15.89 26.63 283.88	9.50 39.27 9.50 3.75 1.33 150.01 75.43 126.82	Part-time 0.00 18.23 30.00 15.10 25.36	Full-time 44.40 144.00 159.63 - 9.50 3.75 1.36 150.01 75.43 126.82 714.90	Part-time 44.40 72.00 92.55 30.00 15.10 25.36	Full-time 44.40 144.00 159.63 - 9.50 3.75 1.36 150.01 75.43 126.82 714.90	Part-time 44.40 72.00 92.55 30.00 15.10 25.36
Trinity College Meeting College Fee Students' Administrative Council Association of Part-time Undergraduate Students Arts & Science Students' Union U of T Community Radio The Varsity Athletics & Recreation Hart House Student Life Programs & Services	Full-time 0.00 - 40.38 0.00 9.50 3.75 1.36 154.83 79.39 133.14	Part-time 0.00 - 0.00 18.30 0.00 0.00 0.00 30.97 15.89 26.63	Full-time 44.28 147.00 172.74 0.00 9.50 3.75 1.87 154.83 79.39 133.14 746.50	Part-time 44.28 73.50 0.00 92.61 0.00 0.00 30.97 15.89 26.63 283.88 +1.6%	Full-time 44.28 147.00 172.74 0.00 9.50 3.75 1.87 154.83 79.39 133.14 746.50	Part-time 44.28 73.50 0.00 92.61 0.00 0.00 0.00 30.97 15.89 26.63 283.88	Full-time 0.00 - 39.27 - 9.50 3.75 1.33 150.01 75.43 126.82	Part-time 0.00 18.23 30.00 15.10 25.36	Full-time 44.40 144.00 159.63 - 9.50 3.75 1.36 150.01 75.43 126.82 714.90 +4.9%	Part-time 44.40 72.00 92.55 30.00 15.10 25.36 279.41 +4.9%	Full-time 44.40 144.00 159.63 - 9.50 3.75 1.36 150.01 75.43 126.82 714.90 +4.9%	Part-time 44.40 72.00 92.55 30.00 15.10 25.36 279.41 +4.9%
Trinity College Meeting College Fee Students' Administrative Council Association of Part-time Undergraduate Students Arts & Science Students' Union U of T Community Radio The Varsity Athletics & Recreation Hart House Student Life Programs & Services Total	Full-time 0.00 - 40.38 0.00 9.50 3.75 1.36 154.83 79.39 133.14 422.35	Part-time 0.00 - 0.00 18.30 0.00 0.00 30.97 15.89 26.63 91.79	Full-time 44.28 147.00 172.74 0.00 9.50 3.75 1.87 154.83 79.39 133.14 746.50	Part-time 44.28 73.50 0.00 92.61 0.00 0.00 0.00 30.97 15.89 26.63 283.88 +1.6%	Full-time 44.28 147.00 172.74 0.00 9.50 3.75 1.87 154.83 79.39 133.14 746.50	Part-time 44.28 73.50 0.00 92.61 0.00 0.00 30.97 15.89 26.63 283.88	9.50 39.27 9.50 3.75 1.33 150.01 75.43 126.82	Part-time 0.00 18.23 30.00 15.10 25.36	Full-time 44.40 144.00 159.63 - 9.50 3.75 1.36 150.01 75.43 126.82 714.90	Part-time 44.40 72.00 92.55 30.00 15.10 25.36 279.41 +4.9%	Full-time 44.40 144.00 159.63 - 9.50 3.75 1.36 150.01 75.43 126.82 714.90	Part-time 44.40 72.00 92.55 30.00 15.10 25.36

ARTS AND SCIENCE DIVISIONS - Federated Colleges (Continued)

Victoria College	Summe	er 2013	Fall	2013	Winte	r 2014	Summe	er 2012	Fall	2012	Winte	r 2013
	Full-time	Part-time	Full-time	Part-time	Full-time	Part-time	Full-time	Part-time	Full-time	Part-time	Full-time	Part-time
Victoria University Students' Administrative Council	0.00	0.00	44.63	23.79	44.62	23.79	0.00	0.00	28.88	15.60	28.87	15.60
Victoria Unviersity Student Services Fee	-	_	82.50	41.25	82.50	41.25	-	_	48.44	24.22	48.44	24.22
Goldring Student Centre	_	_	100.00	50.00	100.00	50.00	-	_	100.00	50.00	100.00	50.00
Victoria Commuter Package	-	_	13.39	6.70	13.39	6.70	-	-	12.50	6.25	12.50	6.25
Students' Administrative Council	40.38	0.00	172.74	0.00	172.74	0.00	39.27	_	159.63	_	159.63	-
Association of Part-time Undergraduate Students	0.00	18.30	0.00	92.61	0.00	92.61	-	18.23	-	92.55	-	92.55
Arts & Science Students' Union	9.50	0.00	9.50	0.00	9.50	0.00	9.50	_	9.50	-	9.50	-
U of T Community Radio	3.75	0.00	3.75	0.00	3.75	0.00	3.75	_	3.75	_	3.75	-
The Varsity	1.36	0.00	1.87	0.00	1.87	0.00	1.33	_	1.36	_	1.36	-
Athletics & Recreation	154.83	30.97	154.83	30.97	154.83	30.97	150.01	30.00	150.01	30.00	150.01	30.00
Hart House	79.39	15.89	79.39	15.89	79.39	15.89	75.43	15.10	75.43	15.10	75.43	15.10
Student Life Programs & Services	133.14	26.63	133.14	26.63	133.14	26.63	126.82	25.36	126.82	25.36	126.82	25.36
Total	422.35	91.79	795.74	287.84	795.73	287.84	406.11	88.69	716.32	259.08	716.31	259.08
Change From Previous Year	+4.0%	+3.5%	+11.1%	+11.1%	+11.1%	+11.1%	+5.9%	+5.2%	+12.9%	+16.5%	+12.9%	+16.5%
Note: First year full-time students are charged an orienation fee (\$50.00	per session)	Fall + Wir	nter:	Full-time	1,591.47			Fall + Wir	nter:	Full-time	1,432.63
					Part-time	575.68					Part-time	518.16

	NDERGRADUATE PROFESSIONAL DIVIS	SIONS											
Summer 2013 Fall 2013 Winter 2014 Summer 2012 Fall 2012	NDERGRADUATE PROFESSIONAL DIVIS	SIANIS											
Full-time Part-time Full-time Part-time Full-time Part-time Full-time Part-time Part		DIVIS											
Engineering Society	plied Science & Engineering												r 2013
Students Administrative Council - - 172.74 0.00 172.74 0.00 - 159.63 - 20.55 0.07 159.63 0.07 159.63 0.07 0.00 92.61 0.00 92.61 0.00 92.61 0.00 92.61 0.00 92.61 0.00 92.61 0.00 92.61 0.00 0.								Full-time	Part-time				
Association of Part-time Undergraduate Students		0.00	0.00		_		-	-	-	-	22.11	161.47	22.1
Uof T Community Radio		_	_						_	159.63	-	159.63	_
The Varsity	8	-	-					_	-	_	92.55	-	92.5
Ahleitos & Recreation Hart House		-	-					_	-		-	3.75	-
Hart House	·	_	-					_	-		-	1.36	_
Student Life Programs & Services		-	-					_	-			150.01	30.00
Total	rt House	-	-	79.39		79.39	15.89	_	-	75.43		75.43	15.10
	dent Life Programs & Services	_	_					_	_			126.82	25.36
Fall + Winter: Full-time 1,397.06 Part-time 1,397.06 Part-time 1,397.06 Part-time 1,397.06 Part-time 376.78 Part-time Part-t	tal	0.00	0.00	698.53	188.39	698.53	188.39	0.00	0.00	678.47	185.12	678.47	185.12
Dentistry Dent	ange From Previous Year			+3.0%	+1.8%	+3.0%	+1.8%			+4.3%	+6.4%	+4.3%	+6.4%
Dentistry D.D.S. Full-time Part-time Full-time Part-time Part-ti				Fall + Wi	nter:					Fall + Wir	nter:	Full-time	1,356.94
D.D.S.												Part-time	370.24
Dental Students' Society													r 2013
Students Administrative Council - -													Part-time
Undergraduate Programs Summer 2013 Full-time Part-time	,	0.00	0.00		0.00		0.00					15.00	-
The Varsity		-	-		-		-				-	159.63	-
Athletics & Recreation	· · · · · · · · · · · · · · · · · · ·	_	_		_		-	_	_		-	3.75	_
Hart House	·	-	-		-		_	_	-		-	1.36	_
Student Life Programs & Services		_	_		_		-	_	_		-	150.01	_
Total		-	-		-		-	-	-		-	75.43	-
Change From Previous Year		_	_		-		-	-	_		-	126.82	_
Fall + Winter: Full-time 1,121.44 Part-time 0.00 Part-time		0.00	0.00	560.72	0.00	560.72	0.00	0.00	0.00	532.00	0.00	532.00	0.00
Law Summer 2013 Fall 2013 Winter 2014 Summer 2012 Fall 2012 Undergraduate Programs Full-time Part-time Part-time Part-time Part-time Part-time Full-time Part-time Par	ange From Previous Year											+6.0%	
Summer 2013 Fall 2013 Winter 2014 Summer 2012 Fall 2012 Undergraduate Programs Full-time Part-time Part-time Full-time Part-time Full-time Part-time Full-time Part-time Full-time Part-time				Fall + Wi	nter:	Full-time				Fall + Wir	nter:	Full-time	1,064.00
Undergraduate Programs						Part-time	0.00					Part-time	0.00
Students' Law Society													r 2013
Students' Administrative Council - - 172.74 - 172.74 - - 172.74 - - 159.63 - U of T Community Radio - - 3.75 - 3.75 - 3.75 - 3.75 - 3.75 - 3.75 - 1.87 - - 1.87 - - 1.87 - - 1.86 - 1.87 - - 1.86 - 1.87 - - 1.86 -		Full-time	Part-time		Part-time		Part-time	Full-time	Part-time		Part-time		Part-time
U of T Community Radio	,	-	-		-		-	-	-		-	35.00	-
The Varsity - - 1.87 - 1.87 - - - 1.36 - Athletics & Recreation - - 154.83 - 154.83 - - - 150.01 - Hart House - - 79.39 - 79.39 - - - 75.43 - Student Life Programs & Services - - 133.14 - 133.14 - - - 126.82 - Total 0.00 580.72 0.00 580.72 0.00 0.00 0.00 552.00 0.00 Change From Previous Year +BI-time program students are charged 50% of full-time fees Fall + Winter: Full-time Full-time 1,161.44 Fall + Winter: Fall + Winter: Note: First year students are charged an additional SLS Orientation Fee (\$25.00 per session) Fall 2013 Winter 2014 Summer 2012 Fall 2012 M.D St. George Full-time Part-time Full-time Part-time Full-time Part-time Full-time Part-time Full-time Part-time Full-time Part		_	-		-		-	-	_		-	159.63	_
Athletics & Recreation	of T Community Radio	_	_	3.75	_	3.75	-	_	_	3.75	-	3.75	_
Hart House	e Varsity	-	-	1.87	-	1.87	-	_	_	1.36	-	1.36	_
Student Life Programs & Services	letics & Recreation	_	_	154.83	_	154.83	_	_	_	150.01	-	150.01	_
Total	rt House	_	_	79.39	_	79.39	_	_	_	75.43	-	75.43	_
Change From Previous Year +5.2% +5.2% +5.2% +5.7% +5.7%	dent Life Programs & Services	_	_	133.14	_	133.14	-	_	_	126.82	_	126.82	_
Half-time program students are charged 50% of full-time fees Note: First year students are charged an additional SLS Orientation Fee (\$25.00 per session) Fall + Winter: Full-time 0.00 Part-time 0.00		0.00	0.00	580.72	0.00	580.72	0.00	0.00	0.00	552.00	0.00	552.00	0.00
Medicine Summer 2013 Full-time Fall 2013 Pull-time Winter 2014 Purity Summer 2012 Purity Full-time Part-time Part-time Purity Part-time Purity Part-time Purity Part-time Purity Part-time Purity Pull-time Purity Part-time Purity Pull-time Purity Pull-time Purity Pull-time Purity Pull-time Purity Purity Pull-time Purity Pull-time Purity Purity Pull-time Purity	ange From Previous Year			+5.2%		+5.2%				+5.7%		+5.7%	
Medicine Summer 2013 Fall 2013 Winter 2014 Summer 2012 Fall 2012 M.D St. George Full-time Part-time Full-time Part-time Full-time Part-time Full-time Part-time Pa	f-time program students are charged 50% of full-time fees			Fall + Wi	nter:	Full-time	1,161.44			Fall + Wir	nter:	Full-time	1,104.00
M.D St. George Full-time Part-time Full-time Part-time Full-time Part-time	e: First year students are charged an additional SLS Orientation Fee	(\$25.00 per	session)			Part-time	0.00					Part-time	0.00
M.D St. George Full-time Part-time Full-time Part-time Full-time Part-time Plat-time Part-time	dicine	Summ	er 2013	Fall	2013	Winte	r 2014	Summe	er 2012	Fall	2012	Winte	r 2013
Medical Society 54.27 - 54.27 29.27 -													
, and the second		_	_		_		_	_	_		_	29.27	_
	,	_	_		_	-	_	_	_	-	_	159.63	_
U of T Community Radio		_	_		_		_		_		_	3.75	_
The Varsity 1.87 - 1.87 1.36 -	*	_	_		_		_	_	_		_	1.36	_
Athletics & Recreation 154.83 - 154.83 150.01 -	,	_	_		_		_	_	_		_	150.01	_
Hart House												75.43	
Student Life Programs & Services 133.14 126.82 -		_	_									126.82	
Total 0.00 0.00 599.99 0.00 599.99 0.00 0.00	•	0.00	0.00		0.00		0.00	0.00	0.00		0.00		0.0
	tai	0.00	0.00		0.00		0.00	0.00	0.00	+5.8%	0.00	+5.8%	0.0
	anga From Bravious Voor												
	ange From Previous Year				ntor:		1 100 00				tor		1 000 5
+9.8% +9.8% +5.0% +5.0% +5.0% +5.0% +5.0%	ange From Previous Year				nter:	Full-time					nter:	Full-time Part-time	1,092.54

UNDERGRADUATE PROFESSIONAL DIVISIONS (continued)

Medicine	Summ	er 2013	Fall	2013	Winte	r 2014	Summ	er 2012	Fall	2012	Winte	r 2013
M.D Mississauga			Full-time		Full-time	Part-time			Full-time	Part-time	Full-time	Part-time
Erindale College Student Union			163.27		163.27				105.31		105.31	
Medical Society	-	-	54.27	-	54.27	-	-	-	29.27	-	29.27	-
Students' Administrative Council U of T Community Radio	_	_	162.79 3.75	_	162.79 3.75	_	_	_	150.61 3.75	_	150.61 3.75	_
The Varsity	_	_	1.87	_	1.87	_		_	0.50		0.50	
Physical Education & Athletics			164.20		164.20				160.21		160.21	
Athletics & Recreation			17.96		17.96				17.40		17.40	
Hart House			2.44		2.44				2.32		2.32	
Health Service			33.01		33.01				28.67		28.67	
Student Services			139.26		139.26				133.70		133.70	
Summer Shuttle Services			4.66		4.66				4.45		4.45	
Total	0.00	0.00	747.48	0.00	747.48	0.00	0.00	0.00	636.19	0.00		0.00
Change From Previous Year			+17.5%		+17.5%				+17.5%		+25.6%	
			Fall + Wir	nter:	Full-time Part-time	1,494.96 0.00			Fall + Wii	nter:	Full-time Part-time	1,272.38
- ·	0	0040	F-11	0040		r 2014	0	0040	F-11	0040		
Medicine Radiation Sciences	0.00	er 2013 0.00	0.00	2013 0.00	Part-time		0.00	er 2012 0.00	0.00	2012 0.00	Part-time	r 2013 45.00
Medical Radiation Sciences Society	- 0.00	- 0.00	12.50	- 0.00	12.50	-5.00	- 0.00	- 0.00	12.50	0.00	12.50	-5.00
Students' Administrative Council	_	_	172.74	_	172.74	_	_	_	159.63	_	159.63	_
U of T Community Radio	_	_	3.75	_	3.75	_	_	_	3.75	_	3.75	_
The Varsity	-	_	1.87	_	1.87	_	_	_	1.36	_	1.36	_
Athletics & Recreation	_	_	154.83	-	154.83	_	_	_	150.01	-	150.01	-
Hart House	-	-	79.39	_	79.39	_	-	_	75.43	-	75.43	-
Student Life Programs & Services	-	-	133.14	_	133.14	_	_	_	126.82	-	126.82	-
Total	0.00	0.00	558.22	0.00	558.22	0.00	0.00	0.00	529.50	0.00	529.50	0.00
Change From Previous Year Note: Radiation Science students are also charged Michener Institute in	cidental/a==	illany food	+5.4% Fall + Wir	ator:	+5.4% Full-time	1,116.44			+6.0% Fall + Wi	ator:	+6.0%	1,059.00
riote. Ivadiation Science students are also charged inichener institute in	ioidei ital/aff0	mary rees.	ran + Wii	ner.	Part-time	0.00			ran + Wil	ner.	Full-time Part-time	0.00
- ·	0	0040	F-11	0040			0	0040	F-11	0040		
Medicine Physician Assistant Brogram		er 2013	Full-time	2013		r 2014 Part-time		er 2012 Part-time	Full-time	2012 Part-time		r 2013 Part-time
Physician Assistant Program Students' Administrative Council	Full-time	Part-time	172.74	Part-time	172.74	Part-time	Full-time	Part-time	159.63	Part-time	159.63	Part-time
U of T Community Radio	_	_	3.75	_	3.75	_	_	_	3.75		3.75	_
The Varsity	_	_	1.87	_	1.87	_	_	_	1.36	_	1.36	_
Athletics & Recreation	_	_	154.83	_	154.83	_	_	_	150.01	_	150.01	_
Hart House	_	_	79.39	_	79.39	_	_	_	75.43	_	75.43	_
Student Life Programs & Services	_	_	133.14	_	133.14	_	_	_	126.82	_	126.82	_
Total	0.00	0.00	545.72	0.00	545.72	0.00	0.00	0.00	517.00	0.00	517.00	0.00
Change From Previous Year			+5.6%		+5.6%				+6.1%		+6.1%	
			Fall + Wir	nter:	Full-time	1,091.44			Fall + Wi	nter:	Full-time	1,034.00
					Part-time	0.00					Part-time	0.00
Music		er 2013		2013	Part-time Winte	r 2014		er 2012		2012	Winte	r 2013
		er 2013 Part-time	Full-time	Part-time	Part-time Winte Full-time	r 2014 Part-time		er 2012 Part-time	Full-time	Part-time	Winte Full-time	r 2013 Part-time
Music Undergraduate Association			Full-time 307.50	Part-time 0.00	Winte Full-time 307.50	r 2014 Part-time 0.00	Full-time -	Part-time -	Full-time 7.50		Winte Full-time 7.50	r 2013 Part-time
Music Undergraduate Association Students' Administrative Council			Full-time 307.50 172.74	0.00 0.00	Winte Full-time 307.50 172.74	r 2014 Part-time 0.00 0.00	Full-time - -	Part-time –	Full-time	Part-time 0.00	Winte Full-time 7.50 159.63	r 2013 Part-time 0.00
Music Undergraduate Association Students' Administrative Council Association of Part-time Undergraduate Students			307.50 172.74 0.00	0.00 0.00 92.61	Winte Full-time 307.50 172.74 0.00	r 2014 Part-time 0.00 0.00 92.61	Full-time	Part-time	7.50 159.63	Part-time 0.00 - 92.55	Winte Full-time 7.50 159.63	r 2013 Part-time 0.00
Music Undergraduate Association Students' Administrative Council Association of Part-time Undergraduate Students U of T Community Radio			Full-time 307.50 172.74 0.00 3.75	0.00 0.00 92.61 0.00	Winte Full-time 307.50 172.74 0.00 3.75	r 2014 Part-time 0.00 0.00 92.61 0.00	Full-time - -	Part-time –	7.50 159.63 - 3.75	Part-time 0.00	Winte Full-time 7.50 159.63 - 3.75	r 2013 Part-time 0.00
Music Undergraduate Association Students' Administrative Council Association of Part-time Undergraduate Students U of T Community Radio The Varsity			Full-time 307.50 172.74 0.00 3.75 1.87	0.00 0.00 92.61 0.00 0.00	Winte Full-time 307.50 172.74 0.00 3.75 1.87	7 2014 Part-time 0.00 0.00 92.61 0.00 0.00	Full-time	Part-time	7.50 159.63	92.55 -	Winte Full-time 7.50 159.63	Part-time 0.00 - 92.55
Music Undergraduate Association Students' Administrative Council Association of Part-time Undergraduate Students U of T Community Radio			Full-time 307.50 172.74 0.00 3.75	0.00 0.00 92.61 0.00	Winte Full-time 307.50 172.74 0.00 3.75	r 2014 Part-time 0.00 0.00 92.61 0.00	Full-time	Part-time	7.50 159.63 - 3.75 1.36	92.55 -	Winte Full-time 7.50 159.63 - 3.75 1.36 150.01	r 2013 Part-time 0.00 92.55 30.00
Music Undergraduate Association Students' Administrative Council Association of Part-time Undergraduate Students U of T Community Radio The Varsity Athletics & Recreation			Full-time 307.50 172.74 0.00 3.75 1.87 154.83	0.00 0.00 92.61 0.00 0.00 30.97	Winte Full-time 307.50 172.74 0.00 3.75 1.87 154.83	Part-time 0.00 0.00 92.61 0.00 0.00 30.97	Full-time	Part-time	7.50 159.63 - 3.75 1.36 150.01	92.55 - 30.00	Winte Full-time 7.50 159.63 - 3.75 1.36 150.01 75.43	Part-time 0.00 92.55 30.00 15.10
Music Undergraduate Association Students' Administrative Council Association of Part-time Undergraduate Students U of T Community Radio The Varsity Athletics & Recreation Hart House			Full-time 307.50 172.74 0.00 3.75 1.87 154.83 79.39 133.14	0.00 0.00 92.61 0.00 0.00 30.97 15.89 26.63	Winte Full-time 307.50 172.74 0.00 3.75 1.87 154.83 79.39	Part-time 0.00 0.00 92.61 0.00 0.00 30.97 15.89 26.63	Full-time	Part-time	Full-time 7.50 159.63 - 3.75 1.36 150.01 75.43 126.82	Part-time 0.00 - 92.55 - - 30.00 15.10	Winte Full-time 7.50 159.63 - 3.75 1.36 150.01 75.43	Part-time 0.00 92.55 30.00 15.10 25.36
Music Undergraduate Association Students' Administrative Council Association of Part-time Undergraduate Students U of T Community Radio The Varsity Athletics & Recreation Hart House Student Life Programs & Services	Full-time	Part-time	Full-time 307.50 172.74 0.00 3.75 1.87 154.83 79.39 133.14 853.22 +62.7%	Part-time 0.00 0.00 92.61 0.00 0.00 30.97 15.89 26.63 166.10 +1.9%	Part-time Winte Full-time 307.50 172.74 0.00 3.75 1.87 154.83 79.39 133.14 853.22 +62.7%	r 2014 Part-time 0.00 0.00 92.61 0.00 30.97 15.89 26.63 166.10 +1.9%	Full-time	Part-time	Full-time 7.50 159.63 - 3.75 1.36 150.01 75.43 126.82 524.50 +6.1%	Part-time 0.00 92.55 30.00 15.10 25.36 163.01 +7.0%	Winte Full-time 7.50 159.63 - 3.75 1.36 150.01 75.43 126.82 524.50 +6.1%	r 2013 Part-time 0.00 92.55 30.00 15.10 25.36 163.01 +7.0%
Music Undergraduate Association Students' Administrative Council Association of Part-time Undergraduate Students U of T Community Radio The Varsity Athletics & Recreation Hart House Student Life Programs & Services Total	Full-time	Part-time	Full-time 307.50 172.74 0.00 3.75 1.87 154.83 79.39 133.14 853.22	Part-time 0.00 0.00 92.61 0.00 0.00 30.97 15.89 26.63 166.10 +1.9%	Part-time Winte Full-time 307.50 172.74 0.00 3.75 1.87 154.83 79.39 133.14 853.22 +62.7% Full-time	r 2014 Part-time 0.00 0.00 92.61 0.00 0.00 30.97 15.89 26.63 166.10 +1.9%	Full-time 0.00	Part-time	Full-time 7.50 159.63 - 3.75 1.36 150.01 75.43 126.82 524.50	Part-time 0.00 92.55 30.00 15.10 25.36 163.01 +7.0%	Winte Full-time 7.50 159.63 - 3.75 1.36 150.01 75.43 126.82 524.50 +6.1% Full-time	r 2013 Part-time 0.00 92.55 - 30.00 15.10 25.36 163.01 +7.0%
Music Undergraduate Association Students' Administrative Council Association of Part-time Undergraduate Students U of T Community Radio The Varsity Athletics & Recreation Hart House Student Life Programs & Services Total	Full-time	Part-time	Full-time 307.50 172.74 0.00 3.75 1.87 154.83 79.39 133.14 853.22 +62.7% Fall + Wit	Part-time 0.00 0.00 92.61 0.00 30.97 15.89 26.63 166.10 +1.9%	Part-time Winte Full-time 307.50 172.74 0.00 3.75 1.87 154.83 79.39 133.14 853.22 +62.7% Full-time Part-time	7 2014 Part-time 0.00 92.61 0.00 0.00 30.97 15.89 26.63 166.10 +1.9%	Full-time	Part-time	Full-time 7.50 159.63 - 3.75 1.36 150.01 75.43 126.82 524.50 +6.1% Fall + Will	Part-time 0.00 92.55 30.00 15.10 25.36 163.01 +7.0%	Winte Full-time 7.50 159.63 - 3.75 1.36 150.01 75.43 126.82 524.50 +6.1% Full-time Part-time	r 2013 Part-time 0.000 92.555 - 30.000 15.10 25.366 163.01 +7.0% 326.02
Music Undergraduate Association Students' Administrative Council Association of Part-time Undergraduate Students U of T Community Radio The Varsity Athletics & Recreation Hart House Student Life Programs & Services Total	Full-time	Part-time	Full-time 307.50 172.74 0.00 3.75 1.87 154.83 79.39 133.14 853.22 +62.7% Fall + Wii	Part-time 0.00 0.00 92.61 0.00 0.00 30.97 15.89 26.63 166.10 +1.9%	Part-time Winte Full-time 307.50 172.74 0.00 3.75 1.87 154.83 79.39 133.14 853.22 +62.7% Full-time Part-time	r 2014 Part-time 0.00 0.00 92.61 0.00 30.97 15.89 26.63 166.10 +1.9% 1,706.44 332.20	Full-time	Part-time	Full-time 7.50 159.63 - 3.75 1.36 150.01 75.43 126.82 524.50 +6.1% Fall + Will	Part-time 0.00 - 92.55 30.00 15.10 25.36 163.01 +7.0%	Winte Full-time 7.50 159.63 - 3.75 1.36 150.01 75.43 126.82 524.50 +6.1% Full-time Part-time	r 2013 Part-time 0.00 92.55 30.00 15.10 25.36 163.01 +7.0% 1,049.00 326.02
Music Undergraduate Association Students' Administrative Council Association of Part-time Undergraduate Students U of T Community Radio The Varsity Athletics & Recreation Hart House Student Life Programs & Services Total Change From Previous Year	Full-time	Part-time	Full-time 307.50 172.74 0.00 3.75 1.87 154.83 79.39 133.14 853.22 +62.7% Fall + Wit	Part-time 0.00 0.00 92.61 0.00 0.00 30.97 15.89 26.63 166.10 +1.9% nter:	Part-time Winte Full-time 307.50 172.74 0.00 3.75 1.87 154.83 79.39 133.14 853.22 +62.7% Full-time Part-time Winte Full-time	r 2014 Part-time 0.00 0.00 92.61 0.00 30.97 15.89 26.63 166.10 +1.9% 1,706.44 332.20 r 2014 Part-time	Full-time	Part-time	Full-time 7.50 159.63 - 3.755 1.36 150.01 75.43 126.82 524.50 +6.1% Fall + Will Full-time	Part-time 0.00 - 92.55 30.00 15.10 25.36 163.01 +7.0% hter:	Winte Full-time 7.50 159.63 - 3.755 1.36 150.01 75.43 126.82 524.50 +6.1% Full-time Part-time Full-time Full-time	r 2013 Part-time 0.00 92.55 30.00 15.10 25.36 163.01 +7.0% 1,049.00 326.02 r 2013 Part-time
Music Undergraduate Association Students' Administrative Council Association of Part-time Undergraduate Students U of T Community Radio The Varsity Athletics & Recreation Hart House Student Life Programs & Services Total Change From Previous Year Nursing Nursing	Full-time	Part-time	Full-time 307.50 172.74 0.00 3.75 1.87 154.83 79.39 133.14 853.22 +62.7% Fall + Will Full-time 22.34	Part-time 0.00 0.00 92.61 0.00 30.97 15.89 26.63 166.10 +1.9% nter:	Part-time Winte Full-time 307.50 172.74 0.00 3.75 1.87 154.83 79.39 133.14 853.22 +62.7% Full-time Part-time Winte Full-time 22.34	r 2014 Part-time 0.00 0.00 92.61 0.00 30.97 15.89 26.63 166.10 +1.9% 1,706.44 332.20 r 2014 Part-time 1.00	Full-time	Part-time	Full-time 7.50 159.63 - 3.755 1.36 150.01 75.43 126.82 524.50 +6.1% Fall + Will Full-time 22.34	Part-time 0.00 - 92.55 - 30.00 15.10 25.36 163.01 +7.0% nter: 2012 Part-time 1.00	Winte Full-time 7.50 159.63 - 3.755 1.36 150.01 75.43 126.82 524.50 +6.1% Part-time Part-time Full-time 22.34	r 2013 Part-time 0.00 92.55 30.00 15.10 25.36 163.01 +7.0% 1,049.00 326.02 r 2013 Part-time
Music Undergraduate Association Students' Administrative Council Association of Part-time Undergraduate Students U of T Community Radio The Varsity Athletics & Recreation Hart House Student Life Programs & Services Total Change From Previous Year Nursing Nursing Students' Council Students' Administrative Council	Full-time	Part-time	Full-time 307.50 172.74 0.000 3.75 1.87 154.83 79.39 133.14 853.22 +62.7% Fall + Will Full-time 22.34 172.74	Part-time	Part-time Winte Full-time 307.50 172.74 0.00 3.75 1.87 154.83 79.39 133.14 853.22 +62.7% Full-time Part-time Winte Full-time 22.34 172.74	r 2014 Part-time 0.00 92.61 0.00 92.61 0.00 30.97 15.89 26.63 166.10 +1.9% 1,706.44 332.20 r 2014 Part-time 1.00 0.00	Full-time	Part-time	Full-time 7.50 159.63 - 3.755 1.36 150.01 75.43 126.82 524.50 +6.1% Fall + Will Full-time	Part-time 0.00 92.55 30.00 15.10 25.36 163.01 +7.0% hter: 2012 Part-time 1.00	Winte Full-time 7.50 159.63 - 3.755 1.36 150.01 75.43 126.82 524.50 +6.1% Full-time Part-time Full-time Full-time	r 2013 Part-time 0.00 - 92.55 - 30.00 15.10 25.36 163.01 +7.0% 1,049.00 326.02 r 2013 Part-time 1.00
Music Undergraduate Association Students' Administrative Council Association of Part-time Undergraduate Students U of T Community Radio The Varsity Athletics & Recreation Hart House Student Life Programs & Services Total Change From Previous Year Nursing Nursing Students' Council Students' Administrative Council Association of Part-time Undergraduate Students	Full-time	Part-time	Full-time 307.50 172.74 0.000 3.75 1.87 154.83 79.39 133.14 853.22 +62.7% Fall + Win Full-time 22.34 172.74 0.00	Part-time 0.00 0.00 92.61 0.00 30.97 15.89 26.63 166.10 +1.9% hter: 2013 Part-time 1.00 0.00 92.61	Part-time Winte Full-time 307.50 172.74 0.000 3.75 1.87 154.83 79.39 133.14 853.22 +62.7% Full-time Part-time Winte Full-time 22.34 172.74 0.00	r 2014 Part-time 0.00 0.00 92.61 0.00 30.97 15.89 1,706.44 332.20 r 2014 Part-time 1.00 0.00 92.61	Full-time	Part-time 0.000	Full-time 7.50 159.63 3.75 1.36 150.01 75.43 126.82 524.50 +6.1% Fall + Will Full-time 22.34 159.63	Part-time 0.00 92.55 30.00 15.10 25.36 163.01 +7.0% hter: 2012 Part-time 1.00 92.55	Winte Full-time 7.50 159.63 - 3.755 1.36 150.01 75.43 150.01 75.43 150.11 Full-time Part-time Winte Full-time 22.34 159.63	r 2013 Part-time 0.00 - 92.55 - 30.00 15.10 25.36 163.01 +7.0% 1,049.00 326.02 r 2013 Part-time 1.00
Music Undergraduate Association Students' Administrative Council Association of Part-time Undergraduate Students U of T Community Radio The Varsity Athletics & Recreation Hart House Student Life Programs & Services Total Change From Previous Year Nursing Nursing Nursing Students' Council Students' Administrative Council Association of Part-time Undergraduate Students U of T Community Radio	Full-time	Part-time	Full-time 307.50 172.74 0.00 3.75 1.87 154.83 79.39 133.14 853.22 +62.7% Fall + Win Full-time 22.34 172.74 0.00 3.75	Part-time 0.00 92.61 0.00 30.97 15.89 26.63 166.10 +1.9% hter: 2013 Part-time 1.00 0.00 92.61 0.00	Part-time Winte Full-time 307.50 172.74 0.00 3.75 1.87 154.83 79.39 133.14 853.22 +62.7% Full-time Part-time Winte Full-time 22.34 172.74 0.00 3.75	r 2014 Part-time 0.00 0.00 92.61 0.00 30.97 15.89 26.63 166.63 17,706.44 332.20 r 2014 Part-time 1.00 0.00 92.61 0.00	Full-time	Part-time	Full-time 7.50 159.63	Part-time 0.00 92.55 30.00 15.10 25.36 163.01 +7.0% hter: 2012 Part-time 1.00	Winte Full-time 7.50 159.63 - 3.755 1.36 150.01 75.43 126.82 524.50 +6.1% Full-time Part-time Winte Full-time 22.34 159.63 - 3.75	r 2013 Part-time 0.00 - 92.55 - 30.00 15.10 25.36 163.01 +7.0% 1,049.00 326.02 r 2013 Part-time 1.00
Music Undergraduate Association Students' Administrative Council Association of Part-time Undergraduate Students U of T Community Radio The Varsity Athletics & Recreation Hart House Student Life Programs & Services Total Change From Previous Year Nursing Nursing Students' Council Students' Administrative Council Association of Part-time Undergraduate Students U of T Community Radio The Varsity	Full-time	Part-time	Full-time 307.50 172.74 0.00 3.75 1.87 154.83 79.39 133.14 853.22 +62.7% Fall + Win Full-time 22.34 172.74 0.000 3.75 1.87	Part-time	Part-time Winte Full-time 307.50 172.74 0.00 3.75 1.87 154.83 79.39 133.14 853.22 +62.7% Full-time Part-time Winte Full-time 22.34 172.74 0.00 3.75 1.87	r 2014 Part-time 0.00 0.00 92.61 0.00 30.97 15.89 26.63 166.10 +1.9% 1,706.44 332.20 r 2014 Part-time 1.00 0.00 92.61 0.00 0.00	Full-time 0.000 Summ Full-time	Part-time	Full-time 7.50 159.63 - 3.75 1.36 150.01 75.43 126.82 524.50 +6.1% Fall + Win Full-time 22.34 159.63 - 3.75 1.36	Part-time 0.00 - 92.55 - 30.00 15.10 25.36 163.01 +7.0% tter: 2012 Part-time 1.00 - 92.55 92.55	Winte Full-time 7.50 159.63 - 3.755 1.36 150.01 75.43 126.82 524.50 +6.1% Full-time Part-time Winte Full-time 22.34 159.63 3.75 1.36	r 2013 Part-time 0.00 - 92.55 - 30.00 15.10 25.36 163.01 +7.0% 1,049.00 326.02 r 2013 Part-time 1.00
Music Undergraduate Association Students' Administrative Council Association of Part-time Undergraduate Students U of T Community Radio The Varsity Athletics & Recreation Hart House Student Life Programs & Services Total Change From Previous Year Nursing Nursing Nursing Students' Council Students' Administrative Council Association of Part-time Undergraduate Students U of T Community Radio	Full-time	Part-time	Full-time 307.50 172.74 0.00 3.75 1.87 154.83 79.39 133.14 853.22 +62.7% Fall + Win Full-time 22.34 172.74 0.00 3.75	Part-time 0.00 92.61 0.00 30.97 15.89 26.63 166.10 +1.9% hter: 2013 Part-time 1.00 0.00 92.61 0.00	Part-time Winte Full-time 307.50 172.74 0.00 3.75 1.87 154.83 79.39 133.14 853.22 +62.7% Full-time Part-time Winte Full-time 22.34 172.74 0.00 3.75	r 2014 Part-time 0.00 0.00 92.61 0.00 30.97 15.89 26.63 166.63 17,706.44 332.20 r 2014 Part-time 1.00 0.00 92.61 0.00	Full-time	Part-time 0.000 er 2012 Part-time	Full-time 7.50 159.63	Part-time 0.00 92.55 30.00 15.10 25.36 163.01 +7.0% hter: 2012 Part-time 1.00 92.55	Winte Full-time 7.50 159.63 - 3.755 1.36 150.01 75.43 126.82 524.50 +6.1% Full-time Part-time Winte Full-time 22.34 159.63 - 3.755 1.36 150.01	r 2013 Part-time 0.00 - 92.55 - 30.00 15.10 25.36 163.01 +7.0% 1,049.00 2013 Part-time 1.00 - 92.55 - 30.00
Music Undergraduate Association Students' Administrative Council Association of Part-time Undergraduate Students U of T Community Radio The Varsity Athletics & Recreation Hart House Student Life Programs & Services Total Change From Previous Year Nursing Nursing Students' Council Students' Administrative Council Association of Part-time Undergraduate Students U of T Community Radio The Varsity Athletics & Recreation	Full-time	Part-time	Full-time 307.50 172.74 0.00 3.75 1.87 154.83 79.39 133.14 853.22 +62.7% Fall + Wit Full-time 22.34 172.74 0.00 3.755 1.87 154.83	Part-time	Part-time Winte Full-time 307.50 172.74 0.00 3.75 1.87 154.83 79.39 133.14 853.22 +62.7% Full-time Part-time Winte Full-time 22.34 172.74 0.00 3.755 1.87 154.83	r 2014 Part-time 0.00 0.00 92.61 0.00 30.97 15.89 26.63 166.10 +1.9% 1,706.44 332.20 r 2014 Part-time 1.00 0.00 92.61 0.000 30.97	Full-time	Part-time	Full-time 7.50 159.63 - 3.75 1.36 150.01 75.43 126.82 524.50 +6.1% Fall + Wii Full-time 22.34 159.63 - 3.75 1.36 150.01	Part-time 0.00 - 92.55 - 30.00 15.10 25.36 163.01 +7.0% tter: 2012 Part-time 1.00 - 92.55 - 30.00	Winte Full-time 7.50 159.63 - 3.755 1.36 150.01 75.43 126.82 524.50 +6.1% Full-time Part-time Winte Full-time 22.34 159.63 - 3.755 1.36 150.01	r 2013 Part-time 0.00 92.55 30.00 15.10 25.36 163.01 +7.0% 1,049.00 92.55 30.00 15.10 92.55
Music Undergraduate Association Students' Administrative Council Association of Part-time Undergraduate Students U of T Community Radio The Varsity Athletics & Recreation Hart House Student Life Programs & Services Total Change From Previous Year Nursing Nursing Nursing Students' Council Students' Administrative Council Association of Part-time Undergraduate Students U of T Community Radio The Varsity Athletics & Recreation Hart House	Full-time	Part-time	Full-time 307.50 172.74 0.000 3.75 1.87 154.83 79.39 133.14 853.22 +62.7% Fall + Will Full-time 22.34 172.74 0.00 3.75 1.87 154.83 79.39	Part-time 0.00 92.61 0.00 30.97 15.89 26.63 166.10 +1.9% hter: 2013 Part-time 1.00 0.00 92.61 0.00 30.97 15.89 26.63	Part-time Winte Full-time 307.50 172.74 0.00 3.75 1.87 154.83 79.39 133.14 853.22 +62.7% Full-time Part-time Winte Full-time 22.34 172.74 0.00 3.75 1.87 154.83 79.39	r 2014 Part-time 0.00 92.61 0.00 30.97 15.89 1,706.44 332.20 r 2014 Part-time 1.00 92.61 0.00 92.61 0.00 93.97 15.89	Full-time	Part-time 0.00 Part-time	Full-time 7.50 159.63 - 3.75 1.36 150.01 75.43 126.82 524.50 +6.1% Fall + Will Full-time 22.34 159.63 - 3.75 1.36 150.01 75.43	Part-time 0.00 92.55 30.00 15.10 25.36 163.01 +7.0% hter: 2012 Part-time 1.00 92.55 30.00 15.10	Winte Full-time 7.50 159.63 - 3.755 1.36 150.01 75.43 126.82 524.50 +6.1% Full-time Part-time 22.34 159.63 - 3.755 1.366 150.01 75.43	r 2013 Part-time 0.00 92.55 30.00 15.10 +7.0% 1,049.00 326.02 r 2013 Part-time 1.00 92.55 30.000 15.10 25.36
Music Undergraduate Association Students' Administrative Council Association of Part-time Undergraduate Students U of T Community Radio The Varsity Athletics & Recreation Hart House Student Life Programs & Services Total Change From Previous Year Nursing Nursing Students' Council Students' Administrative Council Association of Part-time Undergraduate Students U of T Community Radio The Varsity Athletics & Recreation Hart House Student Life Programs & Services	Full-time	Part-time 0.00 Part-time	Full-time 307.50 172.74 0.000 3.75 1.87 154.83 79.39 133.14 853.22 +62.7% Fall + Will Fall Full-time 22.34 172.74 0.00 3.75 1.87 154.83 79.39 133.14	Part-time 0.00 92.61 0.00 30.97 15.89 26.63 166.10 +1.9% hter: 2013 Part-time 1.00 0.00 92.61 0.00 30.97 15.89 26.63	Part-time Winte Full-time 307.50 172.74 0.000 3.75 1.87 154.83 79.39 133.14 853.22 +62.7% Full-time Part-time Winte Full-time 22.34 172.74 0.00 3.75 1.87 154.83 79.39 133.14	r 2014 Part-time 0.00 92.61 0.00 30.97 15.89 1,706.44 332.20 r 2014 Part-time 1.00 92.61 0.00 92.61 0.00 93.97 15.89	Full-time	Part-time 0.00 Part-time	Full-time 7.50 159.63 - 3.75 1.36 150.01 75.43 126.82 524.50 +6.1% Fall + Will Full-time 22.34 159.63 - 3.75 1.36 150.01 75.43 126.82	Part-time 0.00 92.55 30.00 15.10 25.36 163.01 +7.0% nter: 2012 Part-time 92.55 30.00 15.10 25.36	Winte Full-time 7.50 159.63 - 3.755 1.36 150.01 75.43 150.43 +6.1% Full-time Part-time Winte Full-time 22.34 159.63 - 3.75 1.36 150.01 75.43 126.82	r 2013 Part-time 0.00 92.55 30.00 15.10 +7.0% 1,049.00 326.02 r 2013 Part-time 1.00 92.55 30.000 15.10 25.36
Music Undergraduate Association Students' Administrative Council Association of Part-time Undergraduate Students U of T Community Radio The Varsity Athletics & Recreation Hart House Student Life Programs & Services Total Change From Previous Year Nursing Nursing Nursing Students' Council Students' Administrative Council Association of Part-time Undergraduate Students U of T Community Radio The Varsity Athletics & Recreation Hart House Student Life Programs & Services Total	Full-time	Part-time 0.00 Part-time	Full-time 307.50 172.74 0.00 3.75 1.87 154.83 79.39 183.14 568.06	Part-time 0.00 0.00 92.61 0.00 30.97 15.89 26.63 166.10 +1.9% tter: 2013 Part-time 1.000 0.00 30.97 15.89 26.63 167.10 +1.9%	Part-time Winte Full-time 307.50 172.74 0.00 3.75 1.87 154.83 79.39 133.14 853.22 +62.7% Full-time Part-time Winte Full-time 22.34 172.74 0.00 3.75 1.87 154.83 79.39 133.14 568.06 +5.3% Full-time	r 2014 Part-time 0.00 0.00 92.61 0.00 30.97 15.89 26.63 166.10 +1.9% 1,706.44 332.20 r 2014 Part-time 1.00 0.00 92.61 0.00 30.97 15.89 26.63 167.10 +1.9%	Full-time	Part-time 0.00 Part-time	Full-time 7.50 159.63 - 3.75 1.36 150.01 75.43 126.82 +6.1% Fall + Win Full-time 22.34 159.63 - 3.75 1.36 150.01 75.43 126.82	Part-time 0.00 92.55 30.00 15.10 25.36 163.01 +7.0% hter: 2012 Part-time 1.00 92.55 30.00 15.10 25.36 164.01 +7.0%	Winte Full-time 7.50 159.63 - 3.75 1.36 150.01 75.43 126.82 524.50 +6.1% Full-time Part-time Winte Full-time 22.34 159.63 150.01 75.43 150.01 75.43 150.01 75.43 150.01 75.43 150.01 75.43 150.01 75.43 Full-time Full-time	r 2013 Part-time 0.00 - 92.55 - 30.00 15.10 25.36 163.01 +7.0% 2013 Part-time 1.00 - 92.55 - 30.00 15.10 - 92.55 - 1,049.00 15.10 - 92.55 - 1,049.00 15.10 - 1,078.68
Music Undergraduate Association Students' Administrative Council Association of Part-time Undergraduate Students U of T Community Radio The Varsity Athletics & Recreation Hart House Student Life Programs & Services Total Change From Previous Year Nursing Nursing Nursing Students' Council Students' Administrative Council Association of Part-time Undergraduate Students U of T Community Radio The Varsity Athletics & Recreation Hart House Student Life Programs & Services Total	Full-time	Part-time 0.00 Part-time	Full-time 307.50 172.74 0.00 3.75 1.87 154.83 79.39 133.14 853.22 +62.7% Fall + Wir Full-time 22.34 172.74 0.00 3.75 1.87 154.83 79.39 133.14 568.06 +5.3% Fall + Wir	Part-time	Part-time Winte Full-time 307.50 172.74 0.00 3.75 1.87 154.83 79.39 133.14 853.22 +62.7% Full-time Part-time Winte Full-time 22.34 172.74 0.00 3.75 1.87 154.83 79.39 133.14 568.06 +5.3% Full-time Part-time	r 2014 Part-time 0.00 0.00 92.61 0.00 30.97 15.89 26.63 166.10 +1.9% 1,706.44 332.20 r 2014 Part-time 1.00 0.00 92.61 0.00 30.97 15.89 26.63 167.10 +1.9%	Full-time	Part-time	Full-time 7.50 159.63 - 3.75 1.36 150.01 75.43 126.82 524.50 +6.1% Fall + Win Full-time 22.34 159.63 - 3.75 1.36 150.01 75.43 126.82 539.34 +6.5% Fall + Win	Part-time 0.00 92.55 30.00 15.10 25.36 163.01 +7.0% hter: 2012 Part-time 1.00 30.00 15.10 92.55 30.00 15.10 +7.0% hter:	Winte Full-time 7.50 159.63 - 3.75 1.36 150.01 75.43 126.82 524.50 +6.1% Full-time Part-time Winte Full-time 22.34 159.63 150.01 75.43 126.82 539.34 +6.5% Full-time Part-time	r 2013 Part-time 0.00 - 92.55 - 30.00 15.10 25.36 163.01 +7.0% - 92.55 - 30.00 15.10 1,049.00 326.02 r 2013 Part-time 1.00 - 92.55 10.00 15.10 25.36 164.01 +7.0% 1,078.68 328.02
Music Undergraduate Association Students' Administrative Council Association of Part-time Undergraduate Students U of T Community Radio The Varsity Athletics & Recreation Hart House Student Life Programs & Services Total Change From Previous Year Nursing Nursing Students' Council Students' Administrative Council Association of Part-time Undergraduate Students U of T Community Radio The Varsity Athletics & Recreation Hart House Student Life Programs & Services Total Change From Previous Year	Full-time	Part-time 0.00 er 2013 Part-time	Full-time 307.50 172.74 0.000 3.75 1.87 154.83 79.39 133.14 853.22 +62.7% Fall + Win Full-time 22.34 172.74 0.00 3.75 1.87 154.83 79.39 133.14 568.06 +5.3% Fall + Win	Part-time	Part-time Winte Full-time 307.50 172.74 0.00 3.75 1.87 154.83 79.39 133.14 853.22 +62.7% Full-time 22.34 172.74 0.00 3.75 1.87 154.83 79.39 133.14 568.06 +5.3% Full-time	r 2014 Part-time 0.00 0.00 92.61 0.00 30.97 15.89 26.63 166.10 +1.9% 1,706.44 332.20 r 2014 Part-time 0.00 92.61 0.00 30.97 15.89 26.63 167.00 1,136.12 334.20 r 2014	Full-time 0.00 Summ Full-time 0.00 Summ Summ	Part-time 0.00 er 2012 Part-time 0.00 er 2012	Full-time 7.50 159.63 - 3.75 1.36 150.01 75.43 126.82 524.50 +6.1% Fall + Will Full-time 22.34 159.63 - 3.75 1.36 150.01 75.43 126.82 539.34 +6.5% Fall + Will	Part-time 0.00 92.55 30.00 15.10 25.36 163.01 +7.0% hter: 2012 Part-time 1.00 30.00 15.10 25.36 164.01 +7.0% hter:	Winte Full-time 7.50 159.63 - 3.755 1.36 150.01 75.43 126.82 524.50 +6.1% Full-time Part-time Winte Full-time 22.34 159.63 - 3.755 1.36 150.01 75.43 126.82 - 3.755 1.36 150.01 75.43 126.82 Full-time	r 2013 Part-time 0.00 - 92.55 - 30.00 15.10 25.36 163.01 +7.0% 1,049.00 326.02 r 2013 Part-time - 92.55 - 30.00 15.10 - 92.55 - 1,00 1,078.68 328.02
Music Undergraduate Association Students' Administrative Council Association of Part-time Undergraduate Students U of T Community Radio The Varsity Athletics & Recreation Hart House Student Life Programs & Services Total Change From Previous Year Nursing Nursing Nursing Students' Council Students' Administrative Council Association of Part-time Undergraduate Students U of T Community Radio The Varsity Athletics & Recreation Hart House Student Life Programs & Services Total Change From Previous Year	Full-time	Part-time 0.00 er 2013 Part-time	Full-time 307.50 172.74 0.000 3.75 1.87 154.83 79.39 133.14 853.22 +62.7% Fall + Will Full-time 22.34 172.74 0.00 3.75 1.87 154.83 79.39 133.14 568.06 +5.3% Fall + Will Full-time	Part-time	Part-time Winte Full-time 307.50 172.74 0.000 3.75 1.87 154.83 79.39 133.14 853.22 +62.7% Full-time Part-time Winte Full-time 22.34 172.74 0.00 3.75 1.87 154.83 79.39 133.14 568.06 +5.3% Full-time Part-time	r 2014 Part-time 0.00 0.00 92.61 0.00 30.97 15.89 26.63 166.10 +1.9% 1,706.44 332.20 r 2014 Part-time 0.00 92.61 0.00 30.97 15.89 26.63 167.00 1,136.12 334.20 r 2014	Full-time 0.00 Summ Full-time 0.00 Summ Summ	Part-time	Full-time 7.50 159.63 -3.75 1.36 150.01 75.43 126.82 524.50 +6.1% Fall + Will Full-time 22.34 159.63 -3.75 1.366 150.01 75.43 126.82 539.34 +6.5% Fall + Will Full-time	Part-time 0.00 92.55 30.00 15.10 25.36 163.01 +7.0% hter: 2012 Part-time 1.00 30.00 15.10 25.36 164.01 +7.0% hter:	Winte Full-time 7.50 159.63 - 3.75 1.36 150.01 75.43 150.01 75.43 16.1% Full-time Part-time Winte Full-time 2.3.45 159.63 159.01 175.43 126.82 539.34 +6.5% Full-time Part-time	r 2013 Part-time 0.00 92.55 30.00 15.10 25.36 163.01 +7.0% 1,049.00 326.02 r 2013 Part-time 92.55 30.00 15.10 25.36 1.00 15.10 25.36 164.01 1+7.0% 1,078.68 328.02
Music Undergraduate Association Students' Administrative Council Association of Part-time Undergraduate Students U of T Community Radio The Varsity Athletics & Recreation Hart House Student Life Programs & Services Total Change From Previous Year Nursing Nursing Students' Council Students' Administrative Council Association of Part-time Undergraduate Students U of T Community Radio The Varsity Athletics & Recreation Hart House Student Life Programs & Services Total Change From Previous Year	Full-time	Part-time 0.00 er 2013 Part-time 0.00 er 2013 Part-time	Full-time 307.50 172.74 0.00 3.75 1.87 154.83 79.39 133.14 853.22 +62.7% Fall + Win Full-time 40.00 3.75 1.87 154.83 79.39 133.14 568.06 +5.3% Fall + Win Full-time 6.50	Part-time 0.00 0.00 92.61 0.00 30.97 15.89 26.63 166.10 +1.9% nter: 2013 Part-time 1.00 0.00 92.61 0.00 30.97 15.89 26.63 167.10 +1.9% nter:	Part-time Winte Full-time 307.50 172.74 0.00 3.75 1.87 154.83 79.39 133.14 853.22 +62.7% Full-time Part-time Winte Full-time 2-2-4 172.74 0.00 3.75 1.87 154.83 79.39 133.14 568.06 +5.3% Full-time Part-time	r 2014 Part-time 0.00 0.00 92.61 0.00 30.97 15.89 26.63 166.10 +1.9% 1,706.44 332.20 r 2014 Part-time 0.00 92.61 0.00 30.97 15.89 26.63 167.00 1,136.12 334.20 r 2014	Full-time	Part-time 0.00 er 2012 Part-time 0.00 er 2012 Part-time	Full-time 7.50 159.63 - 3.75 1.36 150.01 75.43 126.82 524.50 +6.1% Fall + Will Full-time 22.34 159.63 150.01 75.43 126.82 539.34 +6.5% Fall + Will Full-time 6.50	Part-time 0.00 92.55 30.00 15.10 25.36 163.01 +7.0% 1ter: 2012 Part-time 30.00 15.10 25.36 164.01 +7.0% 1er:	Winte Full-time 7.50 159.63 - 3.755 1.36 150.01 75.43 126.82 524.50 +6.1% Full-time Part-time Winte Full-time 22.34 159.63 150.01 75.43 126.82 539.34 +6.5% Full-time Part-time	r 2013 Part-time 0.00 92.55 30.00 15.10 25.36 163.01 +7.0% 1,049.00 326.02 r 2013 Part-time 92.55 30.00 15.10 25.36 14.00 15.10 15.10 164.01 17.0% 1,078.68 328.02
Music Undergraduate Association Students' Administrative Council Association of Part-time Undergraduate Students U of T Community Radio The Varsity Athletics & Recreation Hart House Student Life Programs & Services Total Change From Previous Year Nursing Nursing Nursing Students' Council Students' Administrative Council Association of Part-time Undergraduate Students U of T Community Radio The Varsity Athletics & Recreation Hart House Student Life Programs & Services Total Change From Previous Year	Full-time	Part-time 0.00 er 2013 Part-time 0.000 er 2013 Part-time	Full-time 307.50 172.74 0.00 3.75 1.87 154.83 79.39 133.14 853.22 +62.7% Fall + Win Full-time 22.34 172.74 0.00 3.75 1.87 154.83 79.39 133.14 568.06 +5.3% Fall + Win Full-time 6.50 172.74	Part-time	Part-time Winte Full-time 307.50 172.74 0.000 3.75 1.87 154.83 79.39 193.14 853.22 +62.7% Full-time Part-time Winte Full-time 22.34 172.74 0.00 3.75 1.87 154.83 79.39 133.14 568.06 +5.3% Full-time Part-time	r 2014 Part-time 0.00 0.00 92.61 0.00 30.97 15.89 26.63 166.10 +1.9% 1,706.44 332.20 r 2014 Part-time 0.00 92.61 0.00 30.97 15.89 26.63 167.00 1,136.12 334.20 r 2014	Full-time	Part-time 0.00 er 2012 Part-time 0.00 er 2012 Part-time	Full-time 7.50 159.63	Part-time 0.00 92.55 30.00 15.10 25.36 163.01 +7.0% hter: 2012 Part-time 30.00 25.36 164.01 +7.0% hter:	Winte Full-time 7.50 159.63 - 3.755 1.36 150.01 75.43 126.82 524.50 +6.1% Full-time Part-time Winte Full-time 22.34 159.63 - 3.75 1.36 150.01 75.43 126.82 539.34 +6.5% Full-time Part-time	r 2013 Part-time 0.00 92.55 30.00 15.10 25.36 163.01 +7.0% 1,049.00 326.02 r 2013 Part-time 92.55 30.00 15.10 25.36 14.00 15.10 15.10 164.01 17.0% 1,078.68 328.02
Music Undergraduate Association Students' Administrative Council Association of Part-time Undergraduate Students U of T Community Radio The Varsity Athletics & Recreation Hart House Student Life Programs & Services Total Change From Previous Year Nursing Nursing Students' Council Students' Administrative Council Association of Part-time Undergraduate Students U of T Community Radio The Varsity Athletics & Recreation Hart House Student Life Programs & Services Total Change From Previous Year OISE / UT B.Ed. and Diploma in Technological Studies Student Teachers' Union Students' Administrative Council U of T Community Radio	Full-time	Part-time 0.00 er 2013 Part-time 0.00 er 2013 Part-time	Full-time 307.50 172.74 0.00 3.75 1.87 154.83 79.39 133.14 853.22 +62.7% Fall + Win Full-time 22.34 172.74 0.00 3.75 1.87 154.83 79.39 133.14 568.06 +5.3% Fall + Win Full-time Full-time 6.50 172.74 3.75	Part-time 0.00 0.00 92.61 0.00 0.00 30.97 15.89 26.63 166.10 +1.9% hter: 2013 Part-time 1.00 0.00 92.61 0.00 30.97 15.89 26.63 167.10 +1.9% hter:	Part-time Winte Full-time 307.50 172.74 0.000 3.75 1.87 154.83 79.39 133.14 853.22 +62.7% Full-time Part-time Winte Full-time 22.34 172.74 0.00 3.75 1.87 154.83 79.39 133.14 568.06 +5.3% Full-time Part-time	r 2014 Part-time 0.00 0.00 92.61 0.00 30.97 15.89 26.63 166.10 +1.9% 1,706.44 332.20 r 2014 Part-time 0.00 92.61 0.00 30.97 15.89 26.63 167.00 1,136.12 334.20 r 2014	Full-time	Part-time 0.00 er 2012 Part-time 0.00 er 2012 Part-time	Full-time 7.50 159.63	Part-time 0.00 92.55 30.00 15.10 15.10 15.10 15.10 2012 Part-time 1.00 15.30 15.30 15.30 15.10 15.30 15.10 15.10 25.36 164.01 17.0%	Winte Full-time 7.50 159.63 - 3.75 1.36 150.01 75.43 126.82 524.59 Full-time Part-time Winte Full-time 22.34 159.63 150.01 75.43 126.82 539.34 +6.5% Full-time Part-time	r 2013 Part-time 0.00 92.55 30.00 15.10 25.33 163.01 +7.0% 1,049.00 326.02 r 2013 Part-time 1.00 92.55 30.00 15.11 25.36 164.01 +7.0% 1,078.68 328.02
Music Undergraduate Association Students' Administrative Council Association of Part-time Undergraduate Students U of T Community Radio The Varsity Athletics & Recreation Hart House Student Life Programs & Services Total Change From Previous Year Nursing Nursing Students' Council Students' Administrative Council Association of Part-time Undergraduate Students U of T Community Radio The Varsity Athletics & Recreation Hart House Student Life Programs & Services Total Change From Previous Year	Full-time	Part-time	Full-time 307.50 172.74 0.000 3.75 1.87 154.83 79.39 133.14 853.22 +62.7% Fall + Win Full-time 22.34 172.74 0.00 3.75 1.87 154.83 79.39 133.14 568.06 +5.3% Fall + Win Full-time 6.50 172.74 3.75 1.87	Part-time	Part-time Winte Full-time 307.50 172.74 0.000 3.75 1.87 154.83 79.39 133.14 853.22 +62.7% Full-time 22.34 172.74 0.00 3.75 1.87 154.83 79.39 133.14 568.06 +5.3% Full-time Part-time	r 2014 Part-time 0.00 0.00 92.61 0.00 30.97 15.89 26.63 166.10 +1.9% 1,706.44 332.20 r 2014 Part-time 0.00 92.61 0.00 30.97 15.89 26.63 167.00 1,136.12 334.20 r 2014	Full-time	Part-time	Full-time 7.50 159.63 3.75 1.36 150.01 75.43 126.82 524.50 +6.1% Fall + Win Full-time 22.34 159.63 - 3.75 1.36 150.01 75.43 126.82 539.34 +6.5% Fall + Win Full-time 6.50 159.63 3.75 1.366	Part-time 0.00 92.55 30.00 15.10 25.36 163.01 +7.0% hter: 2012 Part-time 30.00 15.10 25.36 164.01 +7.0% hter:	Winte Full-time 7.50 159.63 - 3.75 1.36 150.01 75.43 126.82 524.50 +6.1% Full-time Part-time Winte Full-time 22.34 159.63 150.01 75.43 150.01 75.43 146.5% Full-time Part-time Winte Full-time 3.75 1.36 150.01 75.43 150.01 75.43 150.01 75.43 150.01 75.43 150.01 75.43 150.01 75.43 150.01 75.43 150.01 75.43 150.01 75.43 150.01 75.43 150.01 75.43 150.01 75.43 150.01 75.43 150.01 75.43 150.01 75.43 150.01 75.43 150.01	r 2013 Part-time 0.00 92.55 30.00 15.10 +7.0% 1,049.00 326.02 r 2013 Part-time 1.00 92.55 92.55 92.55 1.00 15.10 25.36 164.01 +7.0% 1,078.68 328.02 r 2013 Part-time
Music Undergraduate Association Students' Administrative Council Association of Part-time Undergraduate Students U of T Community Radio The Varsity Athletics & Recreation Hart House Student Life Programs & Services Total Change From Previous Year Nursing Nursing Students' Council Students' Administrative Council Association of Part-time Undergraduate Students U of T Community Radio The Varsity Athletics & Recreation Hart House Student Life Programs & Services Total Change From Previous Year	Full-time	Part-time 0.00 er 2013 Part-time 0.000 er 2013 Part-time	Full-time 307.50 172.74 0.000 3.75 1.87 154.83 79.39 133.14 853.22 +62.7% Fall + Will Full-time 22.34 172.74 0.00 3.75 1.87 154.83 79.39 133.14 568.06 +5.3% Fall + Will Full-time 6.50 172.74 3.75 1.87	Part-time 0.00 0.00 92.61 0.00 0.00 30.97 15.89 26.63 166.10 +1.9% hter: 2013 Part-time 1.00 0.00 92.61 0.00 30.97 15.89 26.63 167.10 +1.9%	Part-time Winte Full-time 307.50 172.74 0.000 3.75 1.87 154.83 79.39 133.14 853.22 +62.7% Full-time Part-time Winte Full-time 22.34 172.74 0.00 3.75 1.87 154.83 79.39 133.14 568.06 +5.3% Full-time Part-time Winte Full-time 6.50 172.74 3.755 1.87 154.83	r 2014 Part-time 0.00 0.00 92.61 0.00 30.97 15.89 26.63 166.10 +1.9% 1,706.44 332.20 r 2014 Part-time 0.00 92.61 0.00 30.97 15.89 26.63 167.00 1,136.12 334.20 r 2014	Full-time	Part-time 0.00 er 2012 Part-time 0.00 er 2012 Part-time	Full-time 7.50 159.63 - 3.75 1.36 150.01 75.43 126.82 524.50 +6.1% Fall + Will Full-time 22.34 159.63 - 3.75 1.36 150.01 75.43 126.82 539.34 +6.5% Fall + Will Full-time 6.50 159.63 3.75 1.36 150.01	Part-time 0.00 92.55 30.00 15.10 15.10 15.10 15.10 2012 Part-time 1.00 15.30 15.30 15.30 15.10 15.30 15.10 15.10 25.36 164.01 17.0%	Winte Full-time 7.50 159.63 - 3.75 1.36 150.01 75.43 150.01 75.43 16.19 Full-time Part-time Winte Full-time 2.3.45 159.63 150.01 75.43 126.82 539.34 +6.5% Full-time Part-time Winte Full-time Part-time	r 2013 Part-time 0.00 92.55 30.00 15.10 +7.0% 1,049.00 326.02 r 2013 Part-time 1.00 92.55 92.55 92.55 1.00 15.10 25.36 164.01 +7.0% 1,078.68 328.02 r 2013 Part-time
Music Undergraduate Association Students' Administrative Council Association of Part-time Undergraduate Students U of T Community Radio The Varsity Athletics & Recreation Hart House Student Life Programs & Services Total Change From Previous Year Nursing Nursing Students' Council Students' Administrative Council Association of Part-time Undergraduate Students U of T Community Radio The Varsity Athletics & Recreation Hart House Student Life Programs & Services Total Change From Previous Year OISE / UT B.Ed. and Diploma in Technological Studies Students' Administrative Council U of T Community Radio The Varsity Athletics & Recreation B.Ed. and Diploma in Technological Studies Student Teachers' Union Students' Administrative Council U of T Community Radio The Varsity Athletics & Recreation Hart House	Full-time	Part-time	Full-time 307.50 172.74 0.00 3.75 1.87 154.83 79.39 133.14 853.22 +62.7% Fall + Will Full-time 6.50 172.74 3.75 1.87 154.83 79.39	Part-time	Part-time Winte Full-time 307.50 172.74 0.000 3.75 1.87 154.83 79.39 133.14 853.22 +62.7% Full-time Part-time Winte Full-time 22.34 172.74 0.00 3.75 154.83 79.39 133.14 568.06 +5.3% Full-time Part-time Winte Full-time 154.83 79.39	r 2014 Part-time 0.00 0.00 92.61 0.00 30.97 15.89 26.63 166.10 +1.9% 1,706.44 332.20 r 2014 Part-time 0.00 92.61 0.00 30.97 15.89 26.63 167.00 1,136.12 334.20 r 2014	Full-time	Part-time	Full-time 7.50 159.63	Part-time 0.00 92.55 30.00 15.10 25.36 163.01 +7.0% hter: 2012 Part-time 30.00 15.10 25.36 164.01 +7.0% hter:	Winte Full-time 7.50 159.63 - 3.755 1.36 150.01 75.43 126.82 524.50 +6.1% Full-time Part-time Winte Full-time 22.34 159.01 75.43 126.82 539.34 +6.5% Full-time Part-time Winte Full-time 6.50 150.01 75.43 3.755 1.366 150.01	r 2013 Part-time 0.00 92.55 30.00 15.10 +7.0% 1,049.00 326.02 r 2013 Part-time 1.00 92.55 92.55 92.55 1.00 15.10 25.36 164.01 +7.0% 1,078.68 328.02 r 2013 Part-time
Music Undergraduate Association Students' Administrative Council Association of Part-time Undergraduate Students U of T Community Radio The Varsity Athletics & Recreation Hart House Student Life Programs & Services Total Change From Previous Year Nursing Nursing Students' Council Students' Administrative Council Association of Part-time Undergraduate Students U of T Community Radio The Varsity Athletics & Recreation Hart House Student Life Programs & Services Total Change From Previous Year	Full-time	Part-time	Full-time 307.50 172.74 0.00 3.75 1.87 154.83 79.39 133.14 853.22 +62.7% Fall + Win Fall	Part-time	Part-time Winte Full-time 307.50 172.74 0.000 3.75 1.87 154.83 79.39 133.14 853.22 +62.7% Full-time Part-time Winte Full-time 22.34 172.74 0.00 3.75 1.87 154.83 79.39 133.14 568.06 +5.3% Full-time 6.50 172.74 3.75 1.87 154.83 79.39 133.14	r 2014 Part-time	Full-time	Part-time	Full-time 7.50 159.63 - 3.75 1.36 150.01 75.43 126.82 524.50 +6.1% Fall + Win Fall + Win Fall + Win Fall + Win Fall + Uni Full-time 22.34 159.63 126.82 539.34 +6.5% Fall + Win Fall	Part-time 0.00 92.55 30.00 15.10 25.36 163.01 +7.0% hter: 2012 Part-time 30.00 15.10 25.36 164.01 +7.0% hter:	Winte Full-time 2.34 159.63 1.36 150.01 75.43 126.82 524.50 1.36 150.01 75.43 126.82 524.50 1.36 150.01 75.43 126.82 159.63 3.75 1.36 150.01 75.43 126.82 159.63 3.75 1.36 150.01 159.63 1.375 1.38 126.82 159.63 1.375 1.38 126.82 159.63 1.375 1.38 159.63 1.375 1.38 159.63 1.375 1.38 150.01 175.43 126.82	r 2013 Part-time 0.00 92.55 30.00 15.10 25.36 163.01 +7.0% 1,049.00 326.02 r 2013 Part-time 30.00 15.13 25.36 164.01 +7.0% 1,078.68 328.02 r 2013 Part-time
Music Undergraduate Association Students' Administrative Council Association of Part-time Undergraduate Students U of T Community Radio The Varsity Athletics & Recreation Hart House Student Life Programs & Services Total Change From Previous Year Nursing Nursing Students' Council Students' Administrative Council Association of Part-time Undergraduate Students U of T Community Radio The Varsity Athletics & Recreation Hart House Student Life Programs & Services Total Change From Previous Year OISE / UT B.Ed. and Diploma in Technological Studies Students' Administrative Council U of T Community Radio The Varsity Administrative Council U of T Community Radio The Varsity Athletics & Recreation Hart House Students' Administrative Council U of T Community Radio The Varsity Athletics & Recreation Hart House Student Life Programs & Services	Full-time	Part-time 0.00 er 2013 Part-time	Full-time 307.50 172.74 0.00 3.75 1.87 154.83 79.39 133.14 853.22 +62.7% Fall + Will Full-time 6.50 172.74 3.75 1.87 154.83 79.39	Part-time	Part-time Winte Full-time 307.50 172.74 0.000 3.75 1.87 154.83 79.39 133.14 853.22 +62.7% Full-time Part-time Winte Full-time 22.34 172.74 0.00 3.75 154.83 79.39 133.14 568.06 +5.3% Full-time Part-time Winte Full-time 154.83 79.39	r 2014 Part-time	Full-time	er 2012 Part-time 0.00 er 2012 Part-time	Full-time 7.50 159.63	Part-time 0.00 92.55 30.00 15.10 25.36 163.01 +7.0% hter: 2012 Part-time 92.55 30.00 15.10 25.36 164.01 +7.0%	Winte Full-time 7.50 159.63 - 3.755 1.36 150.01 75.43 126.82 524.50 +6.1% Full-time Part-time Winte Full-time 22.34 159.63 150.01 75.43 126.82 539.34 +6.5% Full-time Part-time Winte Full-time 6.50 159.63 3.75 1.36 150.01 75.43 126.82	r 2013 Part-time
Music Undergraduate Association Students' Administrative Council Association of Part-time Undergraduate Students U of T Community Radio The Varsity Athletics & Recreation Hart House Student Life Programs & Services Total Change From Previous Year Nursing Nursing Students' Council Students' Administrative Council Association of Part-time Undergraduate Students U of T Community Radio The Varsity Athletics & Recreation Hart House Student Life Programs & Services Total Change From Previous Year OISE / UT B.Ed. and Diploma in Technological Studies Students 'Administrative Council U of T Community Radio The Varsity Athletics & Recreation Hart House Student Teachers' Union Students' Administrative Council U of T Community Radio The Varsity Athletics & Recreation Hart House Student Life Programs & Services Total	Full-time	Part-time 0.00 er 2013 Part-time	Full-time 307.50 172.74 0.00 3.75 1.87 154.83 79.39 133.14 853.22 +62.7% Fall + Win Full-time 22.34 172.74 0.00 3.75 1.87 154.83 79.39 133.14 568.06 +5.3% Fall + Win Full-time 6.50 172.74 3.75 1.87 154.83 79.39 133.14 552.22	Part-time	Part-time Winte Full-time 307.50 172.74 0.000 3.75 1.87 154.83 79.39 133.14 853.22 +62.7% Full-time 22.34 172.74 0.00 3.75 1.87 154.83 79.39 133.14 568.06 +5.3% Full-time Part-time Winte Full-time 21.34 172.74 0.00 172.74 154.83 79.39 133.14 568.06 172.74 172.74 172.74 174 175.83 187 154.83 187 175.83 187 154.83 187 154.83 187 154.83 187 154.83 187 154.83 187 154.83 187 154.83 187 154.83 187 1552.22 155%	r 2014 Part-time	Full-time	er 2012 Part-time 0.00 er 2012 Part-time	Full-time 7.50 159.63	Part-time 0.00 92.55 30.00 15.10 25.36 163.01 +7.0% hter: 2012 Part-time 1.00 30.00 15.10 25.36 164.01 +7.0% hter: 2012 Part-time 0.00	Winte Full-time 7.50 159.63 - 3.75 1.36 150.01 75.43 126.82 524.50 +6.1% Full-time 22.34 159.63 - 3.75 1.36 150.01 75.43 126.82 539.34 +6.5% Full-time Part-time Winte Full-time 2.37 1.36 150.01 75.43 126.82 159.63 3.75 1.36 150.01 75.43 126.82 539.34 16.5%	r 2013 Part-time
Music Undergraduate Association Students' Administrative Council Association of Part-time Undergraduate Students U of T Community Radio The Varsity Athletics & Recreation Hart House Student Life Programs & Services Total Change From Previous Year Nursing Nursing Students' Council Students' Administrative Council Association of Part-time Undergraduate Students U of T Community Radio The Varsity Athletics & Recreation Hart House Student Life Programs & Services Total Change From Previous Year OISE / UT B.Ed. and Diploma in Technological Studies Student Teachers' Union Students' Administrative Council U of T Community Radio The Varsity Athletics & Recreation Hart House Student Teachers' Union Students' Administrative Council U of T Community Radio The Varsity Athletics & Recreation Hart House Student Life Programs & Services Total	Full-time	Part-time 0.00 er 2013 Part-time	Full-time 307.50 172.74 0.000 3.75 1.87 154.83 79.39 133.14 853.22 +62.7% Fall + Win Full-time 22.34 172.74 0.00 3.75 1.87 154.83 79.39 133.14 568.06 +5.3% Fall + Win Full-time 6.50 172.74 3.75 1.87 154.83 79.39 133.14 5552.22 +5.5%	Part-time	Part-time Winte Full-time 307.50 172.74 0.000 3.75 1.87 154.83 79.39 133.14 853.22 +62.7% Full-time 22.34 172.74 0.00 3.75 1.87 154.83 79.39 133.14 568.06 +5.3% Full-time Part-time Winte Full-time 21.34 172.74 0.00 172.74 154.83 79.39 133.14 568.06 172.74 172.74 172.74 174 175.83 187 154.83 187 175.83 187 154.83 187 154.83 187 154.83 187 154.83 187 154.83 187 154.83 187 154.83 187 154.83 187 1552.22 155%	r 2014 Part-time 0.00 0.00 92.61 0.00 30.97 15.89 26.63 166.10 +1.9% 1,706.44 332.20 r 2014 Part-time 1.00 0.00 30.97 15.89 26.63 167.10 +1.9% 1,136.12 334.20 r 2014 Part-time 0.00	Full-time	er 2012 Part-time 0.00 er 2012 Part-time	Full-time 7.50 159.63 - 3.75 1.36 150.01 75.43 126.82 524.50 +6.1% Fall + Win Fall-time 22.34 159.63 - 3.75 1.36 150.01 75.43 126.82 539.34 +6.5% Fall + Win Fall-time 6.50 159.63 3.75 1.36 150.01 75.43 126.82 539.34 +6.5%	Part-time 0.00 92.55 30.00 15.10 25.36 163.01 +7.0% hter: 2012 Part-time 1.00 30.00 15.10 25.36 164.01 +7.0% hter: 2012 Part-time 0.00	Winte Full-time 7.50 159.63 - 3.75 1.36 150.01 75.43 126.82 524.50 +6.1% Full-time Part-time Winte Full-time 22.34 159.63 150.01 75.43 126.82 539.34 +6.5% Full-time Part-time Winte Full-time Part-time Winte Full-time 150.01 75.43 126.82 539.34 +6.5% Full-time Part-time Winte Full-time Part-time Winte Full-time Part-time Full-time Part-time Full-time Full-time 6.500 159.63 3.75 1.36 150.01 75.43 126.82 523.50 +6.1%	9 3 3 1 2 1 1 1 1 1 1 1 1 1 1 1 1 1 1 1 1

UNDERGRADUATE PROFESSIONAL DIVISIONS (continued)

Pharmacy		er 2013		2013		r 2014	Summe			2012		r 2013
•	Full-time	Part-time	Full-time	Part-time	Full-time	Part-time	Full-time	Part-time	Full-time	Part-time	Full-time	Part-time
Undergraduate Pharmaceutical Society	_	-	36.00	0.00	36.00	0.00	-	-	36.00	0.00	36.00	0.00
Students' Administrative Council	_	_	172.74	0.00	172.74	0.00	_	_	159.63	_	159.63	_
Association of Part-time Undergraduate Students	-	-	0.00	92.61	0.00	92.61	_	_	-	92.55	-	92.55
U of T Community Radio	-	_	3.75	0.00	3.75	0.00	_	_	3.75	_	3.75	_
The Varsity	_	_	1.87	0.00	1.87	0.00	_	_	1.36	_	1.36	_
Athletics & Recreation	-	-	154.83	30.97	154.83	30.97	_	_	150.01	30.00	150.01	30.00
Hart House	_	_	79.39	15.89	79.39	15.89	_	_	75.43	15.10	75.43	15.10
Student Life Programs & Services	_	_	133.14	26.63	133.14	26.63	_	_	126.82	25.36	126.82	25.36
Total	0.00	0.00	581.72	166.10	581.72	166.10	0.00	0.00	553.00	163.01	553.00	163.01
Change From Previous Year			+5.2%	+1.9%	+5.2%	+1.9%			+5.7%	+7.0%	+5.7%	+7.0%
			Fall + Wir	nter:	Full-time	1,163.44			Fall + Wir	nter:	Full-time	1,106.00
					Part-time	332.20					Part-time	326.02
Kinesiology and Physical Education		er 2013		2013	Winte	r 2014	Summe		Fall		Winte	r 2013
				Part-time	Winte Full-time	r 2014			Full-time			r 2013
Physical & Health Education Undergraduate Association			Full-time 17.50	Part-time 0.00	Winte Full-time 0.00	r 2014 Part-time 0.00	Full-time -		Full-time 17.50		Winte Full-time 17.50	r 2013
Physical & Health Education Undergraduate Association Students' Administrative Council	Full-time	Part-time	Full-time	Part-time	Winte Full-time	r 2014 Part-time	Full-time -	Part-time	Full-time	Part-time	Winte Full-time	r 2013 Part-time
Physical & Health Education Undergraduate Association	Full-time -	Part-time -	Full-time 17.50	Part-time 0.00	Winte Full-time 0.00	r 2014 Part-time 0.00	Full-time -	Part-time -	Full-time 17.50	Part-time 0.00	Winte Full-time 17.50 159.63	r 2013 Part-time
Physical & Health Education Undergraduate Association Students' Administrative Council	Full-time - -	Part-time -	Full-time 17.50 172.74	Part-time 0.00 0.00	Winte Full-time 0.00 172.74	r 2014 Part-time 0.00 0.00	Full-time - -	Part-time - -	Full-time 17.50 159.63	Part-time 0.00	Winte Full-time 17.50 159.63	r 2013 Part-time 0.00
Physical & Health Education Undergraduate Association Students' Administrative Council Association of Part-time Undergraduate Students U of T Community Radio The Varsity	Full-time	Part-time	Full-time 17.50 172.74 0.00	92.61	Winte Full-time 0.00 172.74 0.00	r 2014 Part-time 0.00 0.00 92.61	Full-time	Part-time	Full-time 17.50 159.63	Part-time 0.00 - 92.55	Winte Full-time 17.50 159.63	r 2013 Part-time 0.00 - 92.55
Physical & Health Education Undergraduate Association Students' Administrative Council Association of Part-time Undergraduate Students U of T Community Radio	Full-time	Part-time	Full-time 17.50 172.74 0.00 3.75	92.61 0.00	Winte Full-time 0.00 172.74 0.00 3.75	r 2014 Part-time 0.00 0.00 92.61 0.00	Full-time	Part-time	Full-time 17.50 159.63 - 3.75	92.55 -	Winte Full-time 17.50 159.63 - 3.75 1.36	r 2013 Part-time 0.00
Physical & Health Education Undergraduate Association Students' Administrative Council Association of Part-time Undergraduate Students U of T Community Radio The Varsity Athletics & Recreation Hart House	Full-time	Part-time	Full-time 17.50 172.74 0.00 3.75 1.87	92.61 0.00 0.00 92.61 0.00	Winte Full-time 0.00 172.74 0.00 3.75 1.87	7 2014 Part-time 0.00 0.00 92.61 0.00 0.00	Full-time	Part-time	Full-time 17.50 159.63 - 3.75 1.36	92.55 –	Winte Full-time 17.50 159.63 - 3.75 1.36 150.01	r 2013 Part-time 0.00 - 92.55
Physical & Health Education Undergraduate Association Students' Administrative Council Association of Part-time Undergraduate Students U of T Community Radio The Varsity Athletics & Recreation Hart House Student Life Programs & Services	Full-time	Part-time	Full-time 17.50 172.74 0.00 3.75 1.87 154.83 79.39 133.14	Part-time 0.00 0.00 92.61 0.00 0.00 30.97 15.89 26.63	Winte Full-time 0.00 172.74 0.00 3.75 1.87 154.83 79.39 133.14	Part-time 0.00 0.00 92.61 0.00 0.00 30.97	Full-time	Part-time	Full-time 17.50 159.63 - 3.75 1.36 150.01 75.43 126.82	Part-time 0.00 92.55 30.00 15.10 25.36	Winte Full-time 17.50 159.63 - 3.75 1.36 150.01 75.43	r 2013 Part-time 0.00 92.55 30.00 15.10 25.36
Physical & Health Education Undergraduate Association Students' Administrative Council Association of Part-time Undergraduate Students U of T Community Radio The Varsity Athletics & Recreation Hart House Student Life Programs & Services Total	Full-time	Part-time	Full-time 17.50 172.74 0.00 3.75 1.87 154.83 79.39	Part-time 0.00 0.00 92.61 0.00 0.00 30.97 15.89	Winte Full-time 0.00 172.74 0.00 3.75 1.87 154.83 79.39	Part-time 0.00 0.00 92.61 0.00 0.00 30.97 15.89	Full-time	Part-time	Full-time 17.50 159.63 - 3.75 1.36 150.01 75.43	Part-time 0.00 - 92.55 - - 30.00 15.10	Winte Full-time 17.50 159.63 - 3.75 1.36 150.01 75.43	92.55 - 30.00 15.10
Physical & Health Education Undergraduate Association Students' Administrative Council Association of Part-time Undergraduate Students U of T Community Radio The Varsity Athletics & Recreation Hart House Student Life Programs & Services	Full-time	Part-time	Full-time 17.50 172.74 0.00 3.75 1.87 154.83 79.39 133.14 563.22 +5.4%	Part-time 0.00 92.61 0.00 0.00 30.97 15.89 26.63 166.10 +1.9%	Winte Full-time 0.00 172.74 0.00 3.75 1.87 154.83 79.39 133.14 545.72 +2.1%	r 2014 Part-time 0.00 0.00 92.61 0.00 30.97 15.89 26.63 166.10 +1.9%	Full-time	Part-time	Full-time 17.50 159.63 - 3.75 1.36 150.01 75.43 126.82 534.50 +5.9%	Part-time 0.00 92.55 30.00 15.10 25.36 163.01 +7.0%	Winte Full-time 17.50 159.63 - 3.75 1.36 150.01 75.43 126.82 534.50 +5.9%	Part-time 0.00 - 92.55 - 30.00 15.10 25.36 163.01 +7.0%
Physical & Health Education Undergraduate Association Students' Administrative Council Association of Part-time Undergraduate Students U of T Community Radio The Varsity Athletics & Recreation Hart House Student Life Programs & Services Total	Full-time	Part-time	Full-time 17.50 172.74 0.00 3.75 1.87 154.83 79.39 133.14 563.22	Part-time 0.00 92.61 0.00 0.00 30.97 15.89 26.63 166.10 +1.9%	Winte Full-time 0.00 172.74 0.00 3.75 1.87 154.83 79.39 133.14 545.72	Part-time 0.00 0.00 92.61 0.00 0.00 30.97 15.89 26.63	Full-time	Part-time	Full-time 17.50 159.63 - 3.75 1.36 150.01 75.43 126.82 534.50	Part-time 0.00 92.55 30.00 15.10 25.36 163.01 +7.0%	Winte Full-time 17.50 159.63 - 3.75 1.36 150.01 75.43 126.82 534.50	r 2013 Part-time 0.00 92.55 30.00 15.10 25.36 163.01

OTHER PROGRAMS

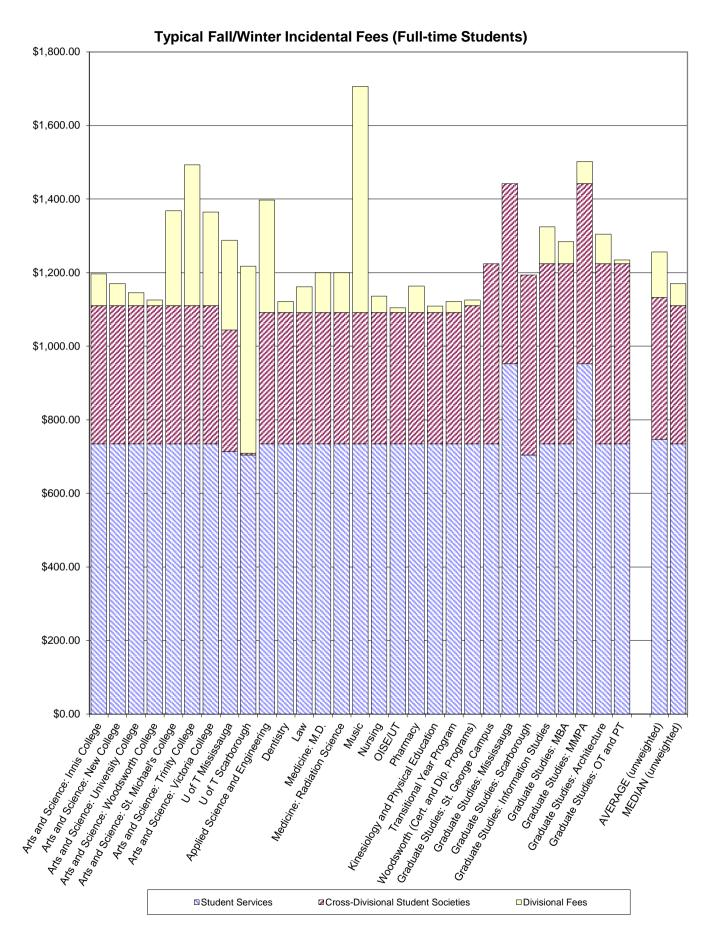
Toronto School of Theology		er 2013	Fall			r 2014		er 2012	Fall			r 2013
Basic Degree Students	Full-time	Part-time					Full-time	Part-time	Full-time	Part-time		Part-time
Students' Administrative Council	-	-	172.74	0.00	172.74	0.00	_	-	159.63	-	159.63	-
Athletics & Recreation	-	_	154.83	30.97	154.83	30.97	_	-	150.01	30.00	150.01	30.00
Hart House	-	_	79.39	15.89	79.39	15.89	_	-	75.43	15.10	75.43	15.10
Student Life Programs & Services	_	_	123.31	24.66	123.31	24.66	_	_	117.34	23.47	117.34	23.47
Total	0.00	0.00	530.27	71.52	530.27	71.52	0.00	0.00	502.41	68.57	502.41	68.57
Change From Previous Year			+5.5%	+4.3%	+5.5%	+4.3%			+6.2%	+6.4%	+6.2%	+6.4%
Note: TST students are also charged college incidental fees.			Fall + Wir	nter:	Full-time	1,060.54			Fall + Wir	nter:	Full-time	1,004.82
					Part-time	143.04					Part-time	137.14
Transitional Year Program	Summ	er 2013	Fall	2013	Winte	r 2014	Summe	er 2012	Fall	2012	Winte	r 2013
_	0.00	0.00	0.00	0.00	0.00	0.00	0.00	0.00	0.00	0.00	0.00	0.00
Student Association of the Transitional Year Program	_	_	15.00	0.00	15.00	0.00	_	_	15.00	0.00	15.00	0.00
Students' Administrative Council	_	-	172.74	0.00	172.74	0.00	_	_	159.63	_	159.63	-
Association of Part-time Undergraduate Students	-	_	0.00	92.61	0.00	92.61	_	_	_	92.55	-	92.55
U of T Community Radio	-	_	3.75	0.00	3.75	0.00	_	_	3.75	_	3.75	_
The Varsity	_	_	1.87	0.00	1.87	0.00	_	_	1.36	_	1.36	_
Athletics & Recreation	_	_	154.83	30.97	154.83	30.97	_	_	150.01	30.00	150.01	30.00
Hart House	_	_	79.39	15.89	79.39	15.89	_	_	75.43	15.10	75.43	15.10
Student Life Programs & Services	_	_	133.14	26.63	133.14	26.63	_	_	126.82	25.36	126.82	25.36
Total	0.00	0.00	560.72	166.10	560.72	166.10	0.00	0.00	532.00	163.01	532.00	163.01
Change From Previous Year			+5.4%	+1.9%	+5.4%	+1.9%			+6.0%	+7.0%	+6.0%	+7.0%
			Fall + Wir	nter:	Full-time	1,121.44			Fall + Wir	nter:	Full-time	1,064.00
					Part-time	332.20					Part-time	326.02
Woodsworth College	Summ	er 2013	Fall	2013	Winte	r 2014	Summe	er 2012	Fall	2012	Winte	r 2013
Certificate, Diploma, and Other Programs	Full-time	Part-time	Full-time	Part-time	Full-time	Part-time	Full-time	Part-time	Full-time	Part-time	Full-time	Part-time
Woodsworth College Students' Association	15.00	15.00	7.50	7.50	7.50	7.50	15.00	15.00	7.50	7.50	7.50	7.50
Students' Administrative Council	40.38	0.00	172.74	0.00	172.74	0.00	39.27	_	159.63	-	159.63	-
Association of Part-time Undergraduate Students	0.00	18.30	0.00	92.61	0.00	92.61	_	18.23	_	92.55	-	92.55
Arts & Science Students' Union	9.50	0.00	9.50	0.00	9.50	0.00	9.50	_	9.50	-	9.50	-
U of T Community Radio	3.75	0.00	3.75	0.00	3.75	0.00	3.75	_	3.75	-	3.75	-
The Varsity	1.36	0.00	1.87	0.00	1.87	0.00	1.33	_	1.36	-	1.36	-
Athletics & Recreation	154.83	30.97	154.83	30.97	154.83	30.97	150.01	30.00	150.01	30.00	150.01	30.00
Hart House	79.39	15.89	79.39	15.89	79.39	15.89	75.43	15.10	75.43	15.10	75.43	15.10
Student Life Programs & Services	133.14	26.63	133.14	26.63	133.14	26.63	126.82	25.36	126.82	25.36	126.82	25.36
Total	437.35	106.79	562.72	173.60	562.72	173.60	421.11	103.69	534.00	170.51	534.00	170.51
Change From Previous Year	+3.9%	+3.0%	+5.4%	+1.8%	+5.4%	+1.8%	+5.7%	+4.4%	+5.9%	+6.7%	+5.9%	+6.7%
			Fall + Wir	nter:	Full-time	1,125.44			Fall + Wir	nter:	Full-time	1,068.00
					Part-time	347.20					Part-time	341.02

GRADUATE STUDIES

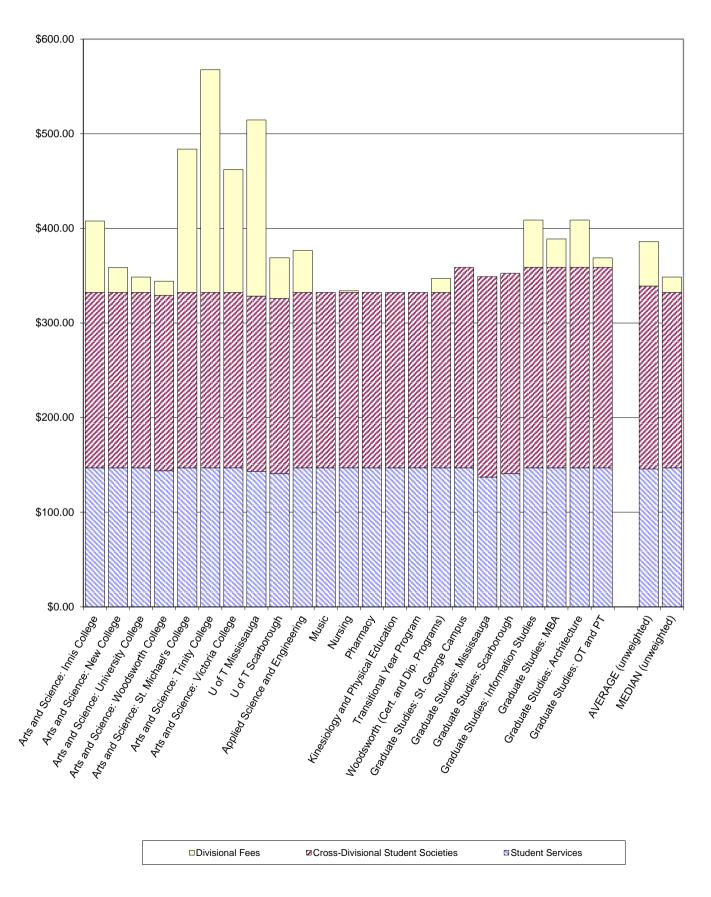
Graduate Studies St. George	Summe Full-time		Fall Full-time			r 2014 Part-time	Summe	er 2012 Part-time	Fall 2 Full-time		Winter Full-time	
Graduate Students' Union	- un-unite	43.31	244.78	105.91	244.78	105.91	- un-unie	42.49	233.00	99.98	233.00	99.98
Athletics & Recreation	-	30.97	154.83	30.97	154.83	30.97	-	30.00	150.01	30.00	150.01	30.00
Hart House	-	15.89	79.39	15.89	79.39	15.89	-	15.10	75.43	15.10	75.43	15.10
Student Life Programs & Services		26.63	133.14	26.63	133.14	26.63		25.36	126.82	25.36	126.82	25.36
Total	0.00	116.80	612.14	179.40	612.14		0.00	112.95	585.26	170.44	585.26	170.44
Change From Previous Year		+3.4%	+4.6% Fall + Wir	+5.3%	+4.6% Full-time	+5.3% 1,224.28		+5.0%	+5.6% Fall + Win	+5.8%	+5.6% Full-time	+5.8% 1,170.52
			r all + vvii	itei.	Part-time	358.79]		raii + vviii	ter.	Part-time	340.88
Graduate Studies Mississauga	Summe Full-time		Fall:	2013		r 2014 Part-time	Summe	er 2012 Part-time	Fall 2 Full-time		Winter Full-time	
Graduate Students' Union	- un-unite	43.31	244.78	105.91	244.78	105.91	- un-unie	42.49	233.00	99.98	233.00	99.98
Physical Education & Athletics	_	32.84	164.20	32.84	164.20	32.84	_	32.04	160.21	32.04	160.21	32.04
Athletics & Recreation	-	3.59	17.96	3.59	17.96	3.59	-	3.48	17.40	3.48	17.40	3.48
Hart House	-	0.49	2.44	0.49	2.44			0.47	2.32	0.47	2.32	0.47
Health Service	-	6.60	33.01	6.60	33.01	6.60		5.73	28.67	5.73	28.67	5.73
Student Services Summer Shuttle Services	_	24.18 0.89	127.27 4.66	24.18 0.89	127.27 4.66	24.18 0.89	_	24.18	120.90	24.18 0.89	120.90 4.45	24.18 0.89
Mississauga Transit U-Pass	_	0.09	78.12	0.09	78.12		_	0.89	4.45 72.10	0.09	72.10	0.00
Mississauga Transit Summer U-Pass	_	0.00	48.53	0.00	48.53	0.00	_	0.00	47.58	0.00	47.58	0.00
Total	0.00	111.90	720.97	174.50	720.97		0.00	109.28	686.63	166.77	686.63	166.77
Change From Previous Year		+2.4%	+5.0%	+4.6%	+5.0%	+4.6%		+11.6%	+11.0%	+3.7%	+11.0%	+3.7%
	-		Fall + Wir	nter:	Full-time	1,441.94			Fall + Win	ter:	Full-time	1,373.26
					Part-time	348.99	•				Part-time	333.54
Graduate Studies	Summe			2013		r 2014		er 2012	Fall 2		Winter	
Scarborough Graduate Students' Union	Full-time	Part-time 43.31	Full-time 244.78	Part-time 105.91	244.78	Part-time 105.91	Full-time	Part-time 42.49	Full-time 233.00	99.98	Full-time 233.00	99.98
Scarborough College Athletic Fee	_	23.20	116.00	23.20	116.00		_	22.61	113.07	22.61	113.07	22.61
Athletics & Recreation	_	3.59	17.96	3.59	17.96		_	3.48	17.40	3.48	17.40	3.48
Hart House	_	0.49	2.44	0.49	2.44	0.49	_	0.47	2.32	0.47	2.32	0.47
Health Service	-	11.57	57.85	11.57	57.85	11.57	-	11.27	56.37	11.27	56.37	11.27
Student Services	_	31.55	157.77	31.55	157.77	31.55	_	31.07	155.33	31.07	155.33	31.07
Total	0.00	113.71	596.80	176.31	596.80	176.31	0.00	111.39	577.49	168.88	577.49	168.88
Change From Previous Year		+2.1%	+3.3%	+4.4%	+3.3%	+4.4%		+3.4%	+4.1%	+4.8%	+4.1%	+4.8%
Change From Previous Year		+2.1%	+3.3% Fall + Wir		+3.3% Full-time Part-time	+4.4% 1,193.60 352.61		+3.4%	+4.1% Fall + Win		+4.1% Full-time Part-time	+4.8% 1,154.98 337.76
Change From Previous Year Graduate Studies: Faculty of Information	Summe	er 2013	Fall + Wir	nter: 2013	Full-time Part-time Winte	1,193.60 352.61 r 2014		er 2012	Fall + Win Fall 2	ter:	Full-time Part-time Winter	1,154.98 337.76
Graduate Studies: Faculty of Information	Summe Full-time	er 2013 Part-time	Fall + Wir Fall : Full-time	nter: 2013 Part-time	Full-time Part-time Winte Full-time	1,193.60 352.61 r 2014 Part-time		er 2012 Part-time	Fall + Win Fall 2 Full-time	ter: 1012 Part-time	Full-time Part-time Winter Full-time	1,154.98 337.76 2013 Part-time
Graduate Studies: Faculty of Information Technology Upgrade Fund		er 2013 Part-time 0.00	Fall + Win Fall : Full-time 50.00	2013 Part-time 25.00	Full-time Part-time Winte Full-time 50.00	1,193.60 352.61 r 2014 Part-time 25.00	Full-time -	er 2012 Part-time 0.00	Fall + Win Fall 2 Full-time 50.00	ter: 2012 Part-time 25.00	Full-time Part-time Winter Full-time 50.00	1,154.98 337.76 2013 Part-time 25.00
Graduate Studies: Faculty of Information	Full-time	er 2013 Part-time 0.00 43.31	Fall + Win Fall Full-time 50.00 244.78	2013 Part-time 25.00 105.91	Full-time Part-time Winte Full-time	1,193.60 352.61 or 2014 Part-time 25.00 105.91		er 2012 Part-time 0.00 42.49	Fall + Win Fall 2 Full-time 50.00 233.00	ter: 1012 Part-time	Full-time Part-time Winter Full-time	1,154.98 337.76 2013 Part-time 25.00 99.98
Graduate Studies: Faculty of Information Technology Upgrade Fund Graduate Students' Union	Full-time	er 2013 Part-time 0.00	Fall + Win Fall : Full-time 50.00	2013 Part-time 25.00	Full-time Part-time Winte Full-time 50.00 244.78	1,193.60 352.61 or 2014 Part-time 25.00 105.91	Full-time - -	er 2012 Part-time 0.00	Fall + Win Fall 2 Full-time 50.00	2012 Part-time 25.00 99.98	Full-time Part-time Winter Full-time 50.00 233.00	1,154.98 337.76 2013 Part-time 25.00
Graduate Studies: Faculty of Information Technology Upgrade Fund Graduate Students' Union Athletics & Recreation	Full-time	Part-time 0.00 43.31 30.97	Fall + Wir Fall Full-time 50.00 244.78 154.83	2013 Part-time 25.00 105.91 30.97 15.89 26.63	Full-time Part-time Winte Full-time 50.00 244.78 154.83 79.39 133.14	1,193.60 352.61 r 2014 Part-time 25.00 105.91 30.97 15.89 26.63	Full-time	Part-time 0.00 42.49 30.00	Fall + Win Fall 2 Full-time 50.00 233.00 150.01	25.00 99.98 30.00 15.10 25.36	Full-time Part-time Winter Full-time 50.00 233.00 150.01	1,154.98 337.76 2013 Part-time 25.00 99.98 30.00 15.10 25.36
Graduate Studies: Faculty of Information Technology Upgrade Fund Graduate Students' Union Athletics & Recreation Hart House Student Life Programs & Services Total	Full-time	Part-time 0.00 43.31 30.97 15.89 26.63	Fall + Wir Fall Full-time 50.00 244.78 154.83 79.39 133.14 662.14	2013 Part-time 25.00 105.91 30.97 15.89 26.63 204.40	Full-time Part-time Winte Full-time 50.00 244.78 154.83 79.39 133.14 662.14	1,193.60 352.61 r 2014 Part-time 25.00 105.91 30.97 15.89 26.63 204.40	Full-time	er 2012 Part-time 0.00 42.49 30.00 15.10 25.36 112.95	Fall + Win Fall 2 Full-time 50.00 233.00 150.01 75.43 126.82 635.26	25.00 99.98 30.00 15.10 25.36	Full-time Part-time Winter Full-time 50.00 233.00 150.01 75.43 126.82 635.26	1,154.98 337.76 2013 Part-time 25.00 99.98 30.00 15.10 25.36 195.44
Graduate Studies: Faculty of Information Technology Upgrade Fund Graduate Students' Union Athletics & Recreation Hart House Student Life Programs & Services Total Change From Previous Year	Full-time	Part-time 0.00 43.31 30.97 15.89 26.63	Fall + Wir Fall Full-time 50.00 244.78 154.83 79.39 133.14 662.14 +4.2%	2013 Part-time 25.00 105.91 30.97 15.89 26.63 204.40 +4.6%	Full-time Part-time Winte Full-time 50.00 244.78 154.83 79.39 133.14 662.14 +4.2%	1,193.60 352.61 ir 2014 Part-time 25.00 105.91 30.97 15.89 26.63 204.40 +4.6%	Full-time	Part-time 0.00 42.49 30.00 15.10 25.36	Fall + Win Fall 2 Full-time 50.00 233.00 150.01 75.43 126.82 635.26 +5.2%	25.00 99.98 30.00 15.10 25.36 195.44 +5.1%	Full-time Part-time Winter Full-time 50.00 233.00 150.01 75.43 126.82 635.26 +5.2%	1,154.98 337.76 2013 Part-time 25.00 99.98 30.00 15.10 25.36 195.44 +5.1%
Graduate Studies: Faculty of Information Technology Upgrade Fund Graduate Students' Union Athletics & Recreation Hart House Student Life Programs & Services Total Change From Previous Year Note: Master of Information students are also charged for the	Full-time	Part-time 0.00 43.31 30.97 15.89 26.63	Fall + Wir Fall Full-time 50.00 244.78 154.83 79.39 133.14 662.14	2013 Part-time 25.00 105.91 30.97 15.89 26.63 204.40 +4.6%	Full-time Part-time Winte Full-time 50.00 244.78 154.83 79.39 133.14 662.14 +4.2% Full-time	1,193.60 352.61 r 2014 Part-time 25.00 105.91 30.97 15.89 26.63 204.40 +4.6%	Full-time	er 2012 Part-time 0.00 42.49 30.00 15.10 25.36 112.95	Fall + Win Fall 2 Full-time 50.00 233.00 150.01 75.43 126.82 635.26	25.00 99.98 30.00 15.10 25.36 195.44 +5.1%	Full-time Part-time Winter Full-time 50.00 233.00 150.01 75.43 126.82 635.26 +5.2% Full-time	1,154.98 337.76 2013 Part-time 25.00 99.98 30.00 15.10 25.36 195.44 +5.1% 1,270.52
Graduate Studies: Faculty of Information Technology Upgrade Fund Graduate Students' Union Athletics & Recreation Hart House Student Life Programs & Services Total Change From Previous Year	Full-time	Part-time 0.00 43.31 30.97 15.89 26.63	Fall + Wir Fall Full-time 50.00 244.78 154.83 79.39 133.14 662.14 +4.2%	2013 Part-time 25.00 105.91 30.97 15.89 26.63 204.40 +4.6%	Full-time Part-time Winte Full-time 50.00 244.78 154.83 79.39 133.14 662.14 +4.2%	1,193.60 352.61 ir 2014 Part-time 25.00 105.91 30.97 15.89 26.63 204.40 +4.6%	Full-time	er 2012 Part-time 0.00 42.49 30.00 15.10 25.36 112.95	Fall + Win Fall 2 Full-time 50.00 233.00 150.01 75.43 126.82 635.26 +5.2%	25.00 99.98 30.00 15.10 25.36 195.44 +5.1%	Full-time Part-time Winter Full-time 50.00 233.00 150.01 75.43 126.82 635.26 +5.2%	1,154.98 337.76 2013 Part-time 25.00 99.98 30.00 15.10 25.36 195.44 +5.1%
Graduate Studies: Faculty of Information Technology Upgrade Fund Graduate Students' Union Athletics & Recreation Hart House Student Life Programs & Services Total Change From Previous Year Note: Master of Information students are also charged for the Master of Information Student Council. The Technology Upgrade Fee applies to Masters students. Graduate Studies: Rotman School of Management	Full-time	er 2013 Part-time 0.00 43.31 30.97 15.89 26.63 116.80 +3.4%	Fall + Wir Fall Full-time 50.00 244.78 154.83 79.39 133.14 662.14 +4.2% Fall + Wir	2013 Part-time 25.00 105.91 30.97 15.89 26.63 204.40 +4.6% hter:	Full-time Part-time Winter Full-time 50.00 244.78 154.83 79.39 133.14 662.14 +4.2% Full-time Part-time	1,193.60 352.61 r 2014 Part-time 25.00 105.91 30.97 15.89 26.63 204.40 +4.6% 1,324.28 408.79	Full-time	Part-time 0.00 42.49 30.00 15.10 25.36 112.95 +5.0%	Fall + Win Fall 2 Full-time 50.00 233.00 150.01 75.43 126.82 635.26 +5.2% Fall + Win	2012 Part-time 25.00 99.98 30.00 15.10 25.36 195.44 +5.1% ter:	Full-time Part-time Winter Full-time 50.00 233.00 150.01 75.43 126.82 635.26 +5.2% full-time Part-time	1,154.98 337.76 2013 Part-time 25.00 99.98 30.00 15.10 25.36 195.44 +5.1% 1,270.52 390.88
Graduate Studies: Faculty of Information Technology Upgrade Fund Graduate Students' Union Athletics & Recreation Hart House Student Life Programs & Services Total Change From Previous Year Note: Master of Information students are also charged for the Master of Information Student Council. The Technology Upgrade Fee applies to Masters students. Graduate Studies: Rotman School of Management MBA (Degree Students)	Full-time 0.00 Summe Full-time	er 2013 Part-time 0.00 43.31 30.97 15.89 26.63 116.80 +3.4% er 2013 Part-time	Fall + Wir Full-time 50.00 244.78 154.83 79.39 133.14 662.14 +4.2% Fall + Wir	2013 Part-time 25.00 105.91 30.97 15.89 26.63 204.40 +4.6% hter:	Full-time Part-time Winte Full-time 50.00 244.78 154.83 79.39 133.14 662.14 +4.2% Full-time Part-time Winte Full-time	1,193.60 352.61 r 2014 Part-time 25.00 105.91 30.97 15.89 26.63 204.40 +4.6% 408.79	Full-time 0.00 Summe Full-time	Part-time 0.00 42.49 30.00 15.10 25.36 112.95 +5.0% er 2012 Part-time	Fall + Win Fall 2 Full-time 50.00 233.00 150.01 75.43 126.82 635.26 +5.2% Fall + Win Fall 2 Full-time	2012 Part-time 25.00 99.98 30.00 15.10 25.34 +5.1% ter:	Full-time Part-time Winter Full-time 50.00 233.00 150.01 75.43 126.82 635.26 +5.2% Full-time Part-time Winter Full-time	1,154.98 337.76 2013 Part-time 25.00 99.98 30.00 15.10 25.36 195.44 +5.1% 1,270.52 390.88
Graduate Studies: Faculty of Information Technology Upgrade Fund Graduate Students' Union Athletics & Recreation Hart House Student Life Programs & Services Total Change From Previous Year Note: Master of Information students are also charged for the Master of Information Student Council. The Technology Upgrade Fee applies to Masters students. Graduate Studies: Rotman School of Management MBA (Degree Students) Graduate Business Council	Full-time	Part-time 0.00 43.31 30.97 15.89 26.63 116.80 +3.4% Part-time 20.00	Fall + Wir Fall Full-time 50.00 244.78 154.83 79.39 133.14 662.14 +4.2% Fall + Wir Fall Full-time 30.00	2013 Part-time 25.00 105.91 30.97 15.89 26.63 204.40 +4.6% hter: 2013 Part-time 15.00	Full-time Part-time Winte Full-time 50.00 244.78 154.83 79.39 133.14 662.14 +4.2% Full-time Part-time Winte Full-time 30.00	1,193.60 352.61 r 2014 Part-time 25.00 105.91 30.97 15.89 26.63 204.40 +4.6% 1,324.28 408.79	Full-time	Part-time 0.00 42.49 30.00 15.10 25.36 112.95 +5.0% Part-time 20.00	Fall + Win Fall 2 Full-time 50.00 233.00 150.01 75.43 126.82 635.26 +5.2% Fall + Win Fall 2 Full-time 30.00	2012 Part-time 25.00 99.98 30.00 15.10 25.36 195.44 +5.1% ter:	Full-time Part-time Winter Full-time 50.00 233.00 150.01 75.43 126.82 635.26 +5.2% Full-time Part-time Winter Full-time 30.00	1,154.98 337.76 2013 Part-time 25.00 99.98 30.00 15.10 25.36 195.44 +5.1% 1,270.52 390.88
Graduate Studies: Faculty of Information Technology Upgrade Fund Graduate Students' Union Athletics & Recreation Hart House Student Life Programs & Services Total Change From Previous Year Note: Master of Information students are also charged for the Master of Information Students are also charged Fee applies to Masters students. Graduate Studies: Rotman School of Management MBA (Degree Students) Graduate Business Council Graduate Students' Union	Full-time 0.00 Summe Full-time	Part-time 0.00 43.31 30.97 15.89 26.63 116.80 +3.4% Part-time 20.00 43.31	Fall + Wir Fall Full-time 50.00 244.78 154.83 79.39 133.14 662.14 +4.2% Fall + Wir Fall Full-time 30.00 244.78	2013 Part-time 25.00 105.91 30.97 15.89 26.63 204.40 +4.6% hter: 2013 Part-time 15.00 105.91	Full-time Part-time Winte Full-time 50.00 244.78 154.83 79.39 133.14 662.14 +4.2% Full-time Part-time Winte Full-time 30.00 244.78	1,193.60 352.61 r 2014 Part-time 25.00 105.91 30.97 15.89 26.63 204.40 +4.6% 1,324.28 408.79 r 2014 Part-time 15.00 105.91	Full-time	Part-time 0.00 42.49 30.00 15.10 25.36 112.95 +5.0% Part-time 20.00 42.49	Fall + Win Fall 2 Full-time 50.00 233.00 150.01 75.43 126.82 635.26 +5.2% Fall + Win Fall 2 Full-time 30.00 233.00	2012 Part-time 25.00 99.98 30.00 15.10 25.36 195.44 +5.1% ter: 2012 Part-time 15.00 99.98	Full-time Part-time Winter Full-time 50.00 233.00 150.01 75.43 126.82 635.26 45.2% Full-time Part-time Winter Full-time 30.00 233.00	1,154.98 337.76 2013 Part-time 25.00 99.98 30.00 15.10 25.36 195.44 +5.1% 1,270.52 390.88
Graduate Studies: Faculty of Information Technology Upgrade Fund Graduate Students' Union Athletics & Recreation Hart House Student Life Programs & Services Total Change From Previous Year Note: Master of Information students are also charged for the Master of Information Student Council. The Technology Upgrade Fee applies to Masters students. Graduate Studies: Rotman School of Management MBA (Degree Students) Graduate Business Council Graduate Students' Union Athletics & Recreation	Full-time 0.00 Summe Full-time	Part-time 0.00 43.31 30.97 15.89 26.63 116.80 +3.4% Part-time 20.00 43.31 30.97	Fall + Wir Full-time 50.00 244.78 154.83 79.39 133.14 662.14 +4.2% Fall + Wir Full-time 30.00 244.78 154.83	2013 Part-time 25.00 105.91 30.97 15.89 26.63 204.40 +4.6% hter: 2013 Part-time 15.00 105.91 30.97	Full-time Part-time Winte Full-time 50.000 244.78 154.83 79.39 133.14 662.14 +4.2% Full-time Part-time Winte Full-time 30.000 244.78 154.83	1,193.60 352.61 r 2014 Part-time 25.00 105.91 30.97 15.89 26.63 204.40 +4.6% 1,324.28 408.79 r 2014 Part-time 1-5.00 105.91 30.97	Full-time	Part-time 0.00 42.49 30.00 15.10 25.36 112.95 +5.0% Part-time 20.00 42.49 30.00	Fall + Win Fall 2 Full-time 50.00 233.00 150.01 75.43 126.82 645.26 45.2% Fall + Win Fall 2 Full-time 233.00 150.01	2012 Part-time 25.00 99.98 30.00 15.10 25.36 195.44 +5.1% ter:	Full-time Part-time Winter Full-time 50.00 233.00 150.01 75.43 126.82 635.26 45.2% Full-time Part-time Winter Full-time 30.00 233.00 150.01	1,154.98 337.76 2013 Part-time 25.00 99.98 30.00 15.10 25.36 195.44 +5.1% 1,270.52 390.88 2013 Part-time 15.00 99.98 30.00
Graduate Studies: Faculty of Information Technology Upgrade Fund Graduate Students' Union Athletics & Recreation Hart House Student Life Programs & Services Total Change From Previous Year Note: Master of Information students are also charged for the Master of Information Students are also charged Fee applies to Masters students. Graduate Studies: Rotman School of Management MBA (Degree Students) Graduate Business Council Graduate Students' Union	Full-time 0.00 Summe Full-time	Part-time 0.00 43.31 30.97 15.89 26.63 116.80 +3.4% Part-time 20.00 43.31	Fall + Wir Fall Full-time 50.00 244.78 154.83 79.39 133.14 662.14 +4.2% Fall + Wir Fall Full-time 30.00 244.78	2013 Part-time 25.00 105.91 30.97 15.89 26.63 204.40 +4.6% hter: 2013 Part-time 15.00 105.91	Full-time Part-time Winte Full-time 50.00 244.78 154.83 79.39 133.14 662.14 +4.2% Full-time Part-time Winte Full-time 30.00 244.78	1,193.60 352.61 r 2014 Part-time 25.00 105.91 15.89 26.63 204.40 +4.6% 1,324.28 408.79 r 2014 Part-time 15.00 105.91 30.97 15.89	Full-time	Part-time 0.00 42.49 30.00 15.10 25.36 112.95 +5.0% Part-time 20.00 42.49	Fall + Win Fall 2 Full-time 50.00 233.00 150.01 75.43 126.82 635.26 +5.2% Fall + Win Fall 2 Full-time 30.00 233.00 233.00 150.01 75.43	2012 Part-time 25.00 99.98 30.00 15.10 25.36 195.44 +5.1% ter: 2012 Part-time 15.00 99.98	Full-time Part-time Winter Full-time 50.00 233.00 150.01 75.43 126.82 635.26 45.2% Full-time Part-time Winter Full-time 30.00 233.00 150.01	1,154.98 337.76 2013 Part-time 25.00 99.98 30.00 15.10 25.36 195.44 +5.1% 1,270.52 390.88
Graduate Studies: Faculty of Information Technology Upgrade Fund Graduate Students' Union Athletics & Recreation Hart House Student Life Programs & Services Total Change From Previous Year Note: Master of Information students are also charged for the Master of Information Student Council. The Technology Upgrade Fee applies to Masters students. Graduate Studies: Rotman School of Management MBA (Degree Students) Graduate Business Council Graduate Students' Union Athletics & Recreation Hart House	Full-time 0.00 Summe Full-time	er 2013 Part-time 0.00 43.31 30.97 15.89 26.63 116.80 +3.4% er 2013 Part-time 20.00 43.31 30.97 15.89	Fall + Wir Full-time 50.00 244.78 154.83 79.39 133.14 662.14 +4.2% Fall + Wir Full-time 30.00 244.78 154.83 79.39 133.14	2013 Part-time 25.00 105.91 30.97 15.89 26.63 204.40 +4.6% htter: 2013 Part-time 15.00 105.91 30.97 15.89	Full-time Part-time Winte Full-time 50.00 244.78 154.83 79.39 133.14 662.14 +4.2% Full-time Part-time Winte Full-time 30.00 244.78 154.83 79.39	1,193.60 352.61 r 2014 Part-time 25.00 105.91 30.97 15.89 26.63 204.40 +4.6% 408.79 r 2014 Part-time 15.00 105.91 30.97 15.89 26.63	Full-time	Part-time 0.00 42.49 30.00 15.10 25.36 112.95 +5.0% Part-time 20.00 42.49 30.00 15.10	Fall + Win Fall 2 Full-time 50.00 233.00 150.01 75.43 126.82 635.26 +5.2% Fall + Win Fall 2 Full-time 30.00 233.00 233.00 150.01 75.43	2012 Part-time 25.00 99.98 30.00 15.10 25.36 195.44 +5.1% ter: 2012 Part-time 15.00 99.98 30.00 15.10	Full-time Part-time Winter Full-time 50.00 233.00 150.01 75.43 126.82 635.26 +5.26 Full-time Part-time 30.00 233.00 150.01 75.43 126.82	1,154.98 337.76 2013 Part-time 25.00 99.98 30.00 15.10 25.36 195.44 +5.1% 1,270.52 390.88 2013 Part-time 15.00 99.98 30.00 15.10
Graduate Studies: Faculty of Information Technology Upgrade Fund Graduate Students' Union Athletics & Recreation Hart House Student Life Programs & Services Total Change From Previous Year Note: Master of Information students are also charged for the Master of Information Student Council. The Technology Upgrade Fee applies to Masters students. Graduate Studies: Rotman School of Management MBA (Degree Students) Graduate Business Council Graduate Students' Union Athletics & Recreation Hart House Student Life Programs & Services	Full-time	Part-time 0.00 43.31 30.97 15.89 26.63 116.80 +3.4% Part-time 20.00 43.31 30.97 15.89 26.63	Fall + Wir Fall Full-time 50.00 244.78 154.83 79.39 133.14 662.14 +4.2% Fall + Wir Fall Full-time 30.00 244.78 154.83 79.39 133.14 642.14	2013 Part-time 25.00 105.91 30.97 15.89 26.63 204.40 +4.6% hter: 2013 Part-time 15.00 105.91 30.97 15.89 26.63 194.40 +4.8%	Full-time Part-time Winte Full-time 50.00 244.78 154.83 79.39 133.14 662.14 +4.2% Full-time 30.00 244.78 154.83 79.39 133.14 642.14 +4.4%	1,193.60 352.61 r 2014 Part-time 25.00 105.91 30.97 15.89 26.63 204.40 +4.6% 1,324.28 408.79 r 2014 Part-time 15.00 105.91 30.97 15.89 26.63 194.40 +4.8%	Full-time	Part-time 0.00 42.49 30.00 15.10 25.36 112.95 +5.0% Part-time 20.00 42.49 30.00 15.10 25.36	Fall + Win Fall 2 Full-time 50.00 233.00 150.01 75.43 126.82 635.26 +5.2% Fall + Win Fall 2 Full-time 30.00 233.00 150.01 75.43 126.82 615.26 +5.4%	2012 Part-time 25.00 99.98 30.00 15.10 25.36 195.44 +5.1% ter: 2012 Part-time 15.00 99.98 30.00 15.10 25.36 185.44 +5.3%	Full-time Part-time Winter Full-time 50.00 233.00 150.01 75.43 126.82 635.26 +5.2% Full-time 30.00 233.00 150.01 75.43 126.82 615.26 +5.4%	1,154.98 337.76 2013 Part-time 25.00 99.98 30.00 15.10 25.36 195.44 +5.1% 1,270.52 390.88 2013 Part-time 15.00 99.98 30.00 15.10 25.36 185.44 +5.3%
Graduate Studies: Faculty of Information Technology Upgrade Fund Graduate Students' Union Athletics & Recreation Hart House Student Life Programs & Services Total Change From Previous Year Note: Master of Information students are also charged for the Master of Information Student Council. The Technology Upgrade Fee applies to Masters students. Graduate Studies: Rotman School of Management MBA (Degree Students) Graduate Business Council Graduate Students' Union Athletics & Recreation Hart House Student Life Programs & Services Total	Full-time	er 2013 Part-time 0.00 43.31 30.97 15.89 26.63 116.80 +3.4% er 2013 Part-time 20.00 43.31 30.97 15.89 26.63	Fall + Wir Fall + Wir Full-time 50.00 244.78 154.83 79.39 133.14 44.2% Fall + Wir Fall - Wir Fall - Wir 154.83 79.39 133.14 642.14	2013 Part-time 25.00 105.91 30.97 15.89 26.63 204.40 +4.6% hter: 2013 Part-time 15.00 105.91 30.97 15.89 26.63 194.40 +4.8%	Full-time Part-time Winte Full-time 50.00 244.78 154.83 79.39 133.14 662.14 +4.2% Full-time Part-time Winte Full-time 30.00 244.78 154.83 79.39 133.14 642.14 +4.4% Full-time	1,193.60 352.61 r 2014 Part-time 25.00 105.91 30.97 15.89 26.63 204.40 +4.6% 1,324.28 408.79 r 2014 Part-time 15.00 105.91 30.97 15.89 26.63 194.40 1,324.28	Full-time	er 2012 Part-time 0.00 42.49 30.00 15.10 25.36 112.95 +5.0% er 2012 Part-time 20.00 42.49 30.00 15.10 25.36	Fall + Win Fall 2 Full-time 50.00 233.00 150.01 75.43 126.82 635.26 +5.2% Fall + Win Fall 2 Full-time 30.00 233.00 150.01 75.43 126.82 615.26	2012 Part-time 25.00 99.98 30.00 15.10 25.36 195.44 +5.1% ter: 2012 Part-time 15.00 99.98 30.00 15.10 25.36 185.44 +5.3%	Full-time Part-time Winter Full-time 50.00 233.00 150.01 75.43 126.82 635.26 45.2% Full-time Part-time Winter Full-time 30.00 233.00 150.01 75.43 126.82 615.66 45.4% Full-time	1,154.98 337.76 2013 Part-time 25.00 99.98 30.00 15.10 25.36 195.44 +5.1% 1,270.52 390.88 2013 Part-time 15.00 99.98 30.00 15.10 25.36 15.10 15.10 15.10 15.10 15.10 15.10 15.10 15.10 15.36
Graduate Studies: Faculty of Information Technology Upgrade Fund Graduate Students' Union Athletics & Recreation Hart House Student Life Programs & Services Total Change From Previous Year Note: Master of Information students are also charged for the Master of Information Student Council. The Technology Upgrade Fee applies to Masters students. Graduate Studies: Rotman School of Management MBA (Degree Students) Graduate Business Council Graduate Students' Union Athletics & Recreation Hart House Student Life Programs & Services Total Change From Previous Year	Full-time	er 2013 Part-time 0.00 43.31 30.97 15.89 26.63 116.80 +3.4% er 2013 Part-time 20.00 43.31 30.97 15.89 26.63 136.80 +2.9%	Fall + Wir Fall Full-time 50.00 244.78 154.83 79.39 133.14 662.14 +4.2% Fall + Wir Fall Full-time 30.00 244.78 154.83 79.39 133.14 642.14 +4.4% Fall + Wir	2013 Part-time 25.00 105.91 30.97 15.89 26.63 204.40 +4.6% hter: 2013 Part-time 15.00 105.91 30.97 15.89 26.63 194.40 +4.8% hter:	Full-time Part-time Winte Full-time 50.000 244.78 154.83 79.39 133.14 662.14 +4.2% Full-time Part-time Winte Full-time 30.00 244.78 154.83 79.39 154.83 79.39 154.83 79.39 1642.14 +4.4% Full-time Part-time	1,193.60 352.61 r 2014 Part-time 25.00 105.91 30.97 15.89 26.63 204.46% 1,324.28 408.79 r 2014 Part-time 15.00 105.91 30.97 15.89 26.63 1,284.28 408.79	Full-time	er 2012 Part-time 0.00 42.49 30.00 15.10 25.36 112.95 +5.0% er 2012 Part-time 20.00 42.49 30.00 15.10 25.36 132.95 +4.2%	Fall + Win Fall 2 Full-time 50.00 233.00 150.01 75.43 126.82 635.26 +5.26 Fall + Win Fall 2 Full-time 30.00 233.00 150.01 75.43 126.82 615.26 +5.4% Fall + Win	2012 Part-time 25.00 99.98 30.00 15.10 25.36 195.44 +5.1% ter: 2012 Part-time 15.00 99.98 30.00 15.10 25.36 185.44 +5.3% ter:	Full-time Part-time Winter Full-time 50.00 233.00 150.01 75.43 126.82 635.26 45.2% Full-time Part-time Winter Full-time 30.00 233.00 150.01 75.43 126.82 615.26 45.4% Full-time Part-time	1,154.98 337.76 2013 Part-time 25.00 99.98 30.00 15.10 25.36 195.44 +5.1% 1,270.52 390.88 2013 Part-time 15.00 99.98 30.00 15.10 25.36 185.44 +5.3% 1,230.52 370.88
Graduate Studies: Faculty of Information Technology Upgrade Fund Graduate Students' Union Athletics & Recreation Hart House Student Life Programs & Services Total Change From Previous Year Note: Master of Information students are also charged for the Master of Information Student Council. The Technology Upgrade Fee applies to Masters students. Graduate Studies: Rotman School of Management MBA (Degree Students) Graduate Business Council Graduate Students' Union Athletics & Recreation Hart House Student Life Programs & Services Total Change From Previous Year Graduate Studies: Rotman School of Management	Full-time	er 2013 Part-time 0.00 43.31 30.97 15.89 26.63 116.80 +3.4% er 2013 Part-time 20.00 43.31 30.97 15.89 26.63 136.80 +2.9%	Fall + Wir Fall Full-time 50.00 244.78 154.83 79.39 133.14 662.14 +4.2% Fall + Wir Fall Full-time 30.00 244.78 154.83 79.39 133.14 642.14 +4.4% Fall + Wir	2013 Part-time 25.00 105.91 30.97 15.89 26.63 204.40 +4.6% htter: 2013 Part-time 15.00 105.91 30.97 15.89 26.63 194.40 +4.8% htter:	Full-time Part-time Winte Full-time 50.00 244.78 154.83 79.39 133.14 662.14 +4.2% Full-time Part-time Winte Full-time 30.00 244.78 154.83 79.39 133.14 642.14 +4.4% Full-time Part-time	1,193.60 352.61 r 2014 Part-time 25.00 105.91 30.97 15.89 26.63 204.40 +4.6% 1,324.28 408.79 r 2014 Part-time 15.00 105.91 30.97 15.89 26.63 194.40 +4.8% 1,284.28 388.79	Full-time	er 2012 Part-time 0.00 42.49 30.00 15.10 25.36 112.95 +5.0% er 2012 Part-time 20.00 42.49 30.00 15.10 25.36 132.95 +4.2%	Fall + Win Fall 2 Full-time 50.00 233.00 150.01 75.43 126.82 635.26 +5.2% Fall + Win Fall 2 75.43 126.82 615.26 150.01 75.43 126.82 615.26 15.46 Fall + Win Fall 2	2012 Part-time 25.00 99.98 30.00 15.10 25.36 195.44 +5.1% ter: 2012 Part-time 15.00 99.98 30.00 15.10 25.36 185.44 +5.3% ter:	Full-time Part-time Winter Full-time 50.00 233.00 150.01 75.43 126.82 635.26 +5.2% Full-time Part-time Winter Full-time 30.00 233.00 150.01 75.43 126.82 615.26 +5.4% Full-time Part-time	1,154.98 337.76 2013 Part-time 25.00 99.98 30.00 15.10 25.36 195.44 +5.1% 1,270.52 390.88 2013 Part-time 15.00 99.98 30.00 15.10 25.36 185.44 +5.36 1,230.52 370.88
Graduate Studies: Faculty of Information Technology Upgrade Fund Graduate Students' Union Athletics & Recreation Hart House Student Life Programs & Services Total Change From Previous Year Note: Master of Information students are also charged for the Master of Information Student Council. The Technology Upgrade Fee applies to Masters students. Graduate Studies: Rotman School of Management MBA (Degree Students) Graduate Business Council Graduate Students' Union Athletics & Recreation Hart House Student Life Programs & Services Total Change From Previous Year Graduate Studies: Rotman School of Management MBA (Special Students)	Full-time	er 2013 Part-time 0.00 43.31 30.97 15.89 26.63 116.80 +3.4% er 2013 Part-time 20.00 43.31 30.97 15.89 26.63 136.80 +2.9%	Fall + Wir Full-time 50.00 244.78 154.83 79.39 133.14 662.14 +4.2% Fall + Wir Full-time 30.00 244.78 154.83 79.39 133.14 642.14 +4.4% Fall + Wir Fall + Wir	2013 Part-time 25.00 105.91 30.97 15.89 26.63 204.40 +4.6% htter: 2013 Part-time 15.00 105.91 30.97 15.89 26.63 194.40 +4.8% htter:	Full-time Part-time Winte Full-time 50.00 244.78 154.83 79.39 133.14 662.14 +4.2% Full-time Part-time Winte Full-time 30.00 244.78 154.83 79.39 133.14 642.14 +4.4% Full-time Part-time	1,193.60 352.61 r 2014 Part-time 25.00 105.91 30.97 15.89 26.63 204.40 +4.6% 1,324.28 408.79 r 2014 Part-time 15.00 105.91 30.97 15.89 26.63 194.40 +4.8% 1,284.28 388.79	Full-time	er 2012 Part-time 0.00 42.49 30.00 15.10 25.36 112.95 +5.0% er 2012 Part-time 20.00 42.49 30.00 15.10 25.36 132.95 +4.2%	Fall + Win Fall 2 Full-time 50.00 233.00 150.01 75.43 126.82 635.26 +5.2% Fall + Win Fall 2 Full-time 30.00 233.00 150.01 75.43 126.82 615.26 +5.4% Fall + Win Fall 2 Full-time	2012 Part-time 25.00 99.98 30.00 15.10 25.36 195.44 +5.1% ter: 2012 Part-time 15.00 99.98 30.00 15.10 25.36 185.44 +5.3% ter:	Full-time Part-time Winter Full-time 50.00 233.00 150.01 75.43 126.82 635.26 +5.26 H5.26 H5.20 150.01 75.43 126.82 615.26 150.01 175.43 126.82 615.26 +5.43 126.82 615.26 H5.46 H5.47 Winter Full-time Winter Full-time Winter Full-time Winter Full-time Winter Full-time Winter Full-time	1,154.98 337.76 2013 Part-time 25.00 99.98 30.00 15.10 25.36 195.44 +5.1% 1,270.52 390.88 2013 Part-time 15.00 99.98 30.00 15.10 25.36 185.44 +5.3% 1,230.52 370.88
Graduate Studies: Faculty of Information Technology Upgrade Fund Graduate Students' Union Athletics & Recreation Hart House Student Life Programs & Services Total Change From Previous Year Note: Master of Information students are also charged for the Master of Information Student Council. The Technology Upgrade Fee applies to Masters students. Graduate Studies: Rotman School of Management MBA (Degree Students) Graduate Business Council Graduate Students' Union Athletics & Recreation Hart House Student Life Programs & Services Total Change From Previous Year Graduate Studies: Rotman School of Management	Full-time	er 2013 Part-time 0.00 43.31 30.97 15.89 26.63 116.80 +3.4% er 2013 Part-time 20.00 43.31 30.97 15.89 26.63 136.80 +2.9%	Fall + Wir Fall Full-time 50.00 244.78 154.83 79.39 133.14 662.14 +4.2% Fall + Wir Fall Full-time 30.00 244.78 154.83 79.39 133.14 642.14 +4.4% Fall + Wir	2013 Part-time 25.00 105.91 30.97 15.89 26.63 204.40 +4.6% htter: 2013 Part-time 15.00 105.91 30.97 15.89 26.63 194.40 +4.8% htter:	Full-time Part-time Winte Full-time 50.00 244.78 154.83 79.39 133.14 662.14 +4.2% Full-time Part-time Winte Full-time 30.00 244.78 154.83 79.39 133.14 642.14 +4.4% Full-time Part-time	1,193.60 352.61 r 2014 Part-time 25.00 105.91 30.97 15.89 26.63 204.40 +4.6% 1,324.28 408.79 r 2014 Part-time 15.00 105.91 30.97 15.89 26.63 194.40 +4.8% 1,284.28 388.79	Full-time	er 2012 Part-time 0.00 42.49 30.00 15.10 25.36 112.95 +5.0% er 2012 Part-time 20.00 42.49 30.00 15.10 25.36 132.95 +4.2%	Fall + Win Fall 2 Full-time 50.00 233.00 150.01 75.43 126.82 635.26 +5.2% Fall + Win Fall 2 75.43 126.82 615.26 150.01 75.43 126.82 615.26 15.46 Fall + Win Fall 2	2012 Part-time 25.00 99.98 30.00 15.10 25.36 195.44 +5.1% ter: 2012 Part-time 15.00 99.98 30.00 15.10 25.36 185.44 +5.3% ter:	Full-time Part-time Winter Full-time 50.00 233.00 150.01 75.43 126.82 635.26 +5.2% Full-time Part-time Winter Full-time 30.00 233.00 150.01 75.43 126.82 615.26 +5.4% Full-time Part-time	1,154.98 337.76 2013 Part-time 25.00 99.98 30.00 15.10 25.36 195.44 +5.1% 1,270.52 390.88 2013 Part-time 15.00 99.98 30.00 15.10 25.36 185.44 +5.36 1,230.52 370.88
Graduate Studies: Faculty of Information Technology Upgrade Fund Graduate Students' Union Athletics & Recreation Hart House Student Life Programs & Services Total Change From Previous Year Note: Master of Information students are also charged for the Master of Information Student Council. The Technology Upgrade Fee applies to Masters students. Graduate Studies: Rotman School of Management MBA (Degree Students) Graduate Business Council Graduate Students' Union Athletics & Recreation Hart House Student Life Programs & Services Total Change From Previous Year Graduate Studies: Rotman School of Management MBA (Special Students) Graduate Studies: Rotman School of Management MBA (Special Students) Graduate Students' Union	Full-time	er 2013 Part-time 0.00 43.31 30.97 15.89 26.63 116.80 +3.4% er 2013 Part-time 20.00 43.31 30.97 15.89 26.63 136.80 +2.9%	Fall + Wir Fall - Fall	2013 Part-time 25.00 105.91 30.97 15.89 26.63 204.40 +4.6% nter: 2013 Part-time 15.00 105.91 30.97 15.89 26.63 Part-time 15.00 104.80 105.91 2013 Part-time	Full-time Part-time Winte Full-time 50.00 244.78 154.83 79.39 133.14 662.14 +4.2% Full-time Part-time Winte Full-time 30.00 244.78 154.83 79.39 133.14 642.14 +4.4% Full-time Part-time	1,193.60 352.61 r 2014 Part-time 25.00 105.91 30.97 15.89 26.63 204.40 +4.6% 1,324.28 408.79 r 2014 Part-time 15.00 105.91 30.97 15.89 26.63 194.40 +4.8% 1,284.28 388.79 r 2014 Part-time	Full-time	er 2012 Part-time 0.00 42.49 30.00 15.10 25.36 112.95 +5.0% er 2012 Part-time 20.00 42.49 30.00 15.10 25.36 132.95 +4.2%	Fall + Win Fall 2 Full-time 50.00 233.00 150.01 75.43 126.82 635.26 +5.2% Fall + Win Fall 2 Full-time 30.00 233.00 150.01 150.01 126.82 615.26 +5.4% Fall + Win Fall 2 Full-time 233.00	2012 Part-time 25.00 99.98 30.00 15.10 25.36 195.44 +5.1% ter: 2012 Part-time 15.00 99.98 30.00 15.10 25.36 185.44 +5.3% ter:	Full-time Part-time Winter Full-time 50.00 233.00 150.01 75.43 126.82 635.26 +5.26 Full-time 30.00 233.00 150.01 75.43 126.82 615.26 +5.4% Full-time Part-time Winter Full-time 30.00 233.00 150.01 75.43 126.82 615.26 +5.4% Full-time Part-time	1,154.98 337.76 2013 Part-time 25.00 99.98 30.00 15.10 25.36 195.44 +5.1% 1,270.52 390.88 2013 Part-time 15.00 99.98 30.00 15.10 25.36 185.44 +5.36 1,230.52 370.88
Graduate Studies: Faculty of Information Technology Upgrade Fund Graduate Students' Union Athletics & Recreation Hart House Student Life Programs & Services Total Change From Previous Year Note: Master of Information students are also charged for the Master of Information Student Council. The Technology Upgrade Fee applies to Masters students. Graduate Studies: Rotman School of Management MBA (Degree Students) Graduate Business Council Graduate Students' Union Athletics & Recreation Hart House Student Life Programs & Services Total Change From Previous Year Graduate Studies: Rotman School of Management MBA (Special Students) Graduate Studies: Rotman School of Management MBA (Special Students) Graduate Studies: Rotman School of Management MBA (Special Students' Union Athletics & Recreation	Full-time	er 2013 Part-time 0.00 43.31 30.97 15.89 26.63 116.80 +3.4% er 2013 Part-time 20.00 43.31 30.97 15.89 26.63 136.80 +2.9%	Fall + Wir Fall + Wir Full-time 50.00 244.78 154.83 79.39 133.14 662.14 +4.2% Fall + Wir	2013 Part-time 25.00 105.91 30.97 15.89 26.63 204.40 +4.6% nter: 2013 Part-time 15.00 105.91 30.97 15.89 26.63 194.40 +4.8% nter:	Full-time Part-time Winte Full-time 50.00 244.78 154.83 79.39 133.14 662.14 +4.2% Full-time 30.00 244.78 154.83 79.39 133.14 642.14 +4.4% Full-time Part-time	1,193.60 352.61 r 2014 Part-time 25.00 105.91 30.97 15.89 26.63 204.40 +4.6% 1,324.28 408.79 r 2014 Part-time 15.00 105.91 30.97 15.89 26.63 1,284.28 388.79 r 2014 Part-time	Full-time	er 2012 Part-time 0.00 42.49 30.00 15.10 25.36 112.95 +5.0% er 2012 Part-time 20.00 42.49 30.00 15.36 132.95 +4.2% Part-time	Fall + Win Fall 2 Full-time 50.00 233.00 150.01 75.43 126.82 635.26 +5.2% Fall + Win Fall 2 Full-time 30.00 233.00 150.01 75.43 126.82 615.26 +5.4% Fall + Win Fall 2 Full-time 233.00 150.01	2012 Part-time 25.00 99.98 30.00 15.10 25.36 195.44 +5.1% tter: 2012 Part-time 15.00 99.98 30.00 15.10 25.36 185.44 +5.3% ter:	Full-time Part-time Winter Full-time 50.00 233.00 150.01 75.43 126.82 635.26 +5.2% Full-time 30.00 233.00 150.01 75.43 126.82 615.26 +5.4% Full-time Part-time ###################################	1,154.98 337.76 2013 Part-time 25.00 99.98 30.00 15.10 25.36 195.44 +5.1% 1,270.52 390.88 2013 Part-time 15.00 99.98 30.00 15.10 25.36 185.44 +5.36 1,230.52 370.88
Graduate Studies: Faculty of Information Technology Upgrade Fund Graduate Students' Union Athletics & Recreation Hart House Student Life Programs & Services Total Change From Previous Year Note: Master of Information students are also charged for the Master of Information Student Council. The Technology Upgrade Fee applies to Masters students. Graduate Studies: Rotman School of Management MBA (Degree Students) Graduate Business Council Graduate Students' Union Athletics & Recreation Hart House Student Life Programs & Services Total Change From Previous Year Graduate Studies: Rotman School of Management MBA (Special Students) Graduate Studies: Rotman School of Management MBA (Special Students) Graduate Studies: Rotman School of Management MBA (Special Students) Graduate Students' Union Athletics & Recreation Hart House Student Life Programs & Services Total	Full-time	er 2013 Part-time 0.00 43.31 30.97 15.89 26.63 116.80 +3.4% er 2013 Part-time 20.00 43.31 30.97 15.89 26.63 136.80 +2.9%	Fall + Wir Fall Full-time 50.00 244.78 154.83 79.39 133.14 662.14 +4.2% Fall + Wir Fall Full-time 30.00 244.78 154.83 79.39 133.14 642.14 +4.4% Fall + Wir Fall Full-time 244.78 154.83 79.39 133.14 642.14 154.83 79.39 133.14 612.14	2013 Part-time 25.00 105.91 30.97 15.89 26.63 204.40 +4.6% tter: 2013 Part-time 15.00 105.91 30.97 15.89 26.63 194.40 +4.8% tter: 2013 Part-time	Full-time Part-time Winte Full-time 50.00 244.78 154.83 79.39 133.14 662.14 +4.2% Full-time Part-time Winte Full-time 30.00 244.78 154.83 79.39 133.14 642.14 +4.4% Full-time Part-time Winte Part-time	1,193.60 352.61 r 2014 Part-time 25.00 105.91 30.97 15.89 26.63 204.40 +4.6% 1,324.28 408.79 r 2014 Part-time 15.00 105.91 30.97 15.89 26.63 194.40 +4.8% 1,284.28 388.79 r 2014 Part-time	Full-time	er 2012 Part-time 0.00 42.49 30.00 15.10 25.36 112.95 +5.0% er 2012 Part-time 20.00 42.49 30.00 15.36 132.95 +4.2% Part-time	Fall + Win Fall 2 Full-time 50.00 233.00 150.01 75.43 126.82 635.26 +5.2% Fall + Win Fall 2 Full-time 30.00 233.00 150.01 75.43 126.82 615.26 +5.44 Fall + Win Fall 2 Full-time 233.00 150.01 75.43 126.82 585.26	2012 Part-time 25.00 99.98 30.00 15.10 25.36 195.44 +5.1% tter: 2012 Part-time 15.00 99.98 30.00 15.10 25.36 185.44 +5.3% ter:	Full-time Part-time Winter Full-time 50.00 233.00 150.01 75.43 126.82 635.26 +5.26 Full-time Part-time 30.00 233.00 150.01 75.43 126.82 615.26 +5.49 Full-time Part-time Winter Full-time 33.00 150.01 75.43 126.82 615.26 +5.49 Full-time Part-time Vinter Full-time Part-time 233.00 150.01 75.43 126.82 585.26	1,154.98 337.76 2013 Part-time 25.00 99.98 30.00 15.10 25.36 195.44 +5.1% 1,270.52 390.88 2013 Part-time 15.00 99.98 30.00 15.10 25.36 185.44 +5.3% 1,230.52 370.88 2013 Part-time
Graduate Studies: Faculty of Information Technology Upgrade Fund Graduate Students' Union Athletics & Recreation Hart House Student Life Programs & Services Total Change From Previous Year Note: Master of Information students are also charged for the Master of Information Student Council. The Technology Upgrade Fee applies to Masters students. Graduate Studies: Rotman School of Management MBA (Degree Students) Graduate Business Council Graduate Students' Union Athletics & Recreation Hart House Student Life Programs & Services Total Change From Previous Year Graduate Studies: Rotman School of Management MBA (Special Students) Graduate Studies: Rotman School of Management MBA (Special Students) Graduate Studies: Rotman School of Management MBA (Special Students) Graduate Students' Union Athletics & Recreation Hart House Student Life Programs & Services	Full-time	er 2013 Part-time 0.00 43.31 30.97 15.89 26.63 116.80 +3.4% er 2013 Part-time 20.00 43.31 30.97 15.89 26.63 136.80 +2.9% er 2013 Part-time	Fall + Wir Full-time 50.00 244.78 154.83 79.39 133.14 662.14 +4.2% Fall + Wir Full-time 30.00 244.78 154.83 79.39 133.14 642.14 +4.4% Fall + Wir Full-time 244.78 154.83 79.39 133.14 642.14 +4.6%	2013 Part-time 25.00 105.91 30.97 15.89 26.63 204.40 +4.6% htter: 2013 Part-time 15.00 +4.8% htter: 2013 Part-time 0.000	Full-time Part-time Winte Full-time 50.00 244.78 154.83 79.39 133.14 662.14 +4.2% Full-time Part-time Winte Full-time 30.00 244.78 154.83 79.39 133.14 642.14 +4.4% Full-time Part-time Part-time Winte Part-time 154.83 79.39 135.14 642.14 +4.6%	1,193.60 352.61 r 2014 Part-time 25.00 105.91 30.97 15.89 26.63 204.40 +4.6% 1,324.28 408.79 r 2014 Part-time 15.00 105.91 30.97 15.89 26.63 194.40 +4.8% 1,284.28 388.79 r 2014 Part-time 0.00	Summer Full-time	er 2012 Part-time 0.00 42.49 30.00 15.10 25.36 112.95 +5.0% er 2012 Part-time 20.00 42.49 30.00 15.10 25.36 132.95 +4.2% er 2012 Part-time	Fall + Win Fall 2 Full-time 50.00 233.00 150.01 75.43 126.82 635.26 +5.2% Fall + Win Fall 2 Full-time 30.00 233.00 150.01 75.43 126.82 615.26 +5.4% Fall + Win Fall 2 Full-time 233.00 150.01 75.43 126.82 615.26 +5.4% Fall + Win Fall 2 Full-time 233.00 150.01 75.43 126.82 585.26 +5.6%	2012 Part-time 25.00 99.98 30.00 15.10 25.36 195.44 +5.1% ter: 2012 Part-time 15.00 99.98 30.00 15.10 25.36 185.44 +5.3% ter:	Full-time Part-time 50.00 233.00 150.01 75.43 126.82 635.26 +5.26 Full-time Part-time 30.00 233.00 150.01 75.43 126.82 615.26 +5.4% Full-time Part-time Winter Full-time 233.00 150.01 75.43 126.82 615.26 +5.6% 54.4% Full-time Part-time Part-time Part-time Part-time Full-time Part-time	1,154.98 337.76 2013 Part-time 25.00 99.98 30.00 15.10 25.36 195.44 +5.1% 1,270.52 390.88 2013 Part-time 15.00 99.98 30.00 15.10 25.36 185.44 +5.3% 1,230.52 370.88
Graduate Studies: Faculty of Information Technology Upgrade Fund Graduate Students' Union Athletics & Recreation Hart House Student Life Programs & Services Total Change From Previous Year Note: Master of Information Students are also charged for the Master of Information Student Council. The Technology Upgrade Fee applies to Masters students. Graduate Studies: Rotman School of Management MBA (Degree Students) Graduate Business Council Graduate Students' Union Athletics & Recreation Hart House Student Life Programs & Services Total Change From Previous Year Graduate Studies: Rotman School of Management MBA (Special Students) Graduate Students' Union Athletics & Recreation Hart House Student Life Programs & Services Graduate Students' Union Athletics & Recreation Hart House Student Life Programs & Services Total	Full-time	er 2013 Part-time 0.00 43.31 30.97 15.89 26.63 116.80 +3.4% er 2013 Part-time 20.00 43.31 30.97 15.89 26.63 136.80 +2.9% er 2013 Part-time	Fall + Wir Fall Full-time 50.00 244.78 154.83 79.39 133.14 662.14 +4.2% Fall + Wir Fall Full-time 30.00 244.78 154.83 79.39 133.14 642.14 +4.4% Fall + Wir Fall Full-time 244.78 154.83 79.39 133.14 642.14 154.83 79.39 133.14 612.14	2013 Part-time 25.00 105.91 30.97 15.89 26.63 204.40 +4.6% htter: 2013 Part-time 15.00 +4.8% htter: 2013 Part-time 0.000	Full-time Part-time Winte Full-time 50.00 244.78 154.83 79.39 133.14 662.14 +4.2% Full-time Part-time Winte Full-time 30.00 244.78 154.83 79.39 133.14 642.14 +4.4% Full-time Part-time Part-time Winte Part-time 154.83 79.39 135.14 642.14 +4.6%	1,193.60 352.61 r 2014 Part-time 25.00 105.91 30.97 15.89 26.63 204.40 +4.6% 1,324.28 408.79 r 2014 Part-time 15.00 105.91 30.97 15.89 26.63 194.40 +4.8% 1,284.28 388.79 r 2014 Part-time	Full-time	er 2012 Part-time 0.00 42.49 30.00 15.10 25.36 112.95 +5.0% er 2012 Part-time 20.00 42.49 30.00 15.10 25.36 132.95 +4.2% er 2012 Part-time	Fall + Win Fall 2 Full-time 50.00 233.00 150.01 75.43 126.82 635.26 +5.2% Fall + Win Fall 2 Full-time 30.00 233.00 150.01 75.43 126.82 615.26 +5.44 Fall + Win Fall 2 Full-time 233.00 150.01 75.43 126.82 585.26	2012 Part-time 25.00 99.98 30.00 15.10 25.36 195.44 +5.1% ter: 2012 Part-time 15.00 99.98 30.00 15.10 25.36 185.44 +5.3% ter:	Full-time Part-time 50.00 233.00 150.01 75.43 126.82 635.26 +5.26 Full-time Part-time 30.00 233.00 150.01 75.43 126.82 615.26 +5.4% Full-time Part-time Winter Full-time 233.00 150.01 75.43 126.82 615.26 +5.6% 54.4% Full-time Part-time Part-time Part-time Part-time Full-time Part-time	1,154.98 337.76 2013 Part-time 25.00 99.98 30.00 15.10 25.36 195.44 +5.1% 1,270.52 390.88 2013 Part-time 15.00 99.98 30.00 15.10 25.36 185.44 +5.3% 1,230.52 370.88

GRADUATE STUDIES (continued)

Graduate Studies: Rotman School of Management		er 2013		2013		r 2014		er 2012		2012		r 2013
MMPA (Mississauga)	Full-time	Part-time	Full-time	Part-time	Full-time	Part-time	Full-time	Part-time	Full-time	Part-time	Full-time	Part-time
Graduate Business Council	-	-	30.00	15.00	30.00	15.00	_	_	30.00	15.00	30.00	15.00
Graduate Students' Union	-	-	244.78	105.91	244.78	105.91	_	-	233.00	99.98	233.00	99.98
Physical Education & Athletics	_	_	164.20	32.84	164.20	32.84	_	_	160.21	32.04	160.21	32.04
Athletics & Recreation	_	_	17.96	3.59	17.96	3.59	_	_	17.40	3.48	17.40	3.48
Hart House	_	_	2.44	0.49	2.44	0.49	_	_	2.32	0.47	2.32	0.47
Health Service	_	_	33.01	6.60	33.01	6.60	_	_	28.67	5.73	28.67	5.73
Student Services	_	_	127.27	24.18	127.27	24.18	_	_	120.90	24.18	120.90	24.18
Summer Shuttle Services	_	_	4.66	0.89	4.66	0.89	_	_	4.45	0.89	4.45	0.89
Total	0.00	0.00	624.32	189.50	624.32	189.50	0.00	0.00	596.95	181.77	596.95	181.77
Change From Previous Year			+4.6%	+4.2%	+4.6%	+4.2%			+2.4%	+3.4%	+2.4%	+3.4%
			Fall + Wir	nter:	Full-time	1,248.64			Fall + Wi	nter:	Full-time	1,193.90
					Part-time	378.99					Part-time	363.54
Graduate Studies: Architecture, Landscape & Design	Summ	er 2013	Fall	2013	Winto	r 2014	Summ	er 2012	Fall	2012	Winte	er 2013
Graduate Studies. Architecture, Landscape & Design							Full-time					
Graduate Architecture, Landscape & Design Student Union	-	0.00		25.00	40.00	25.00		0.00		25.00		
Graduate Students' Union	_	43.31	244.78	105.91	244.78	105.91	_	42.49	233.00	99.98	233.00	
Athletics & Recreation	_	30.97	154.83	30.97	154.83	30.97		30.00	150.01	30.00	150.01	30.00
Hart House	_	15.89	79.39	15.89	79.39	15.89		15.10		15.10	75.43	
Student Life Programs & Services	_	26.63	133.14	26.63	133.14	26.63		25.36	126.82	25.36	126.82	-
Total	0.00	116.80		204.40	652.14	204.40		112.95	625.26	195.44	625.26	
Change From Previous Year	0.00	+3.4%	+4.3%	+4.6%	+4.3%	+4.6%	0.00	+5.0%	+5.3%	+5.1%	+5.3%	
		, .	Fall + Wir		Full-time	1.304.28			Fall + Wi		Full-time	1,250.52
					Part-time	408.79					Part-time	390.88
Graduate Studies	Cumm	er 2013	Fall	2013	Minto	r 2014	Cumm	er 2012	Fall	2012	Minto	er 2013
Occupational Therapy and Physical Therapy							Full-time					
Occupational Therapy & Physical Therapy Graduate	i dii-tiirie	T art-time	T dil-tillic	T art-time	i un-unio	T art-time	i dii-tiirie	T art-time	T dil-tille	T art-time	T dil-time	i ait-tiiric
Students Council	_	0.00	5.00	5.00	5.00	5.00	_	0.00	5.00	5.00	5.00	5.00
Graduate Students' Union	_	43.31	244.78	105.91	244.78	105.91	_	42.49	233.00	99.98	233.00	
Athletics & Recreation	_	30.97	154.83	30.97	154.83	30.97	_	30.00		30.00		
Hart House	_	15.89		15.89	79.39	15.89		15.10		15.10		
Student Life Programs & Services	_	26.63	133.14	26.63	133.14	26.63		25.36		25.36	126.82	-
Total	0.00	116.80		184.40	617.14	184.40		112.95		175.44	590.26	
Change From Previous Year	0.00	+3.4%	+4.6%	+5.1%	+4.6%	+5.1%		+5.0%	+5.6%	+5.7%	+5.6%	_
		. 0. 170	Fall + Wir		Full-time	1.234.28		. 3.370	Fall + Wi		Full-time	1,180.52
												.,

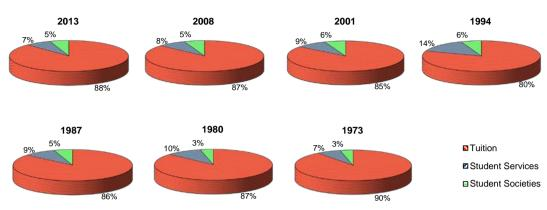


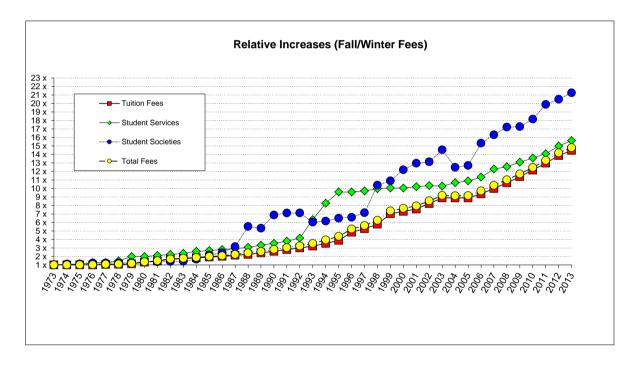
Typical Fall/Winter Incidental Fees (Part-time Students)



Typical Fall-Winter Full-time Student Fees Since 1973

Proportions of Fees





Note: Prior to 1996-97, tuition is derived from the total academic fees paid by either a full-time Applied Science and Engineering student or a full-time Arts & Science student with a course load of 5.0 FCE. Beginning in 1996-97, tuition is derived from the average paid by a full-time year 1 Applied Science and Engineering student and a full-time Arts & Science student with a course load of 5.0 FCE. Student society fees are derived from the average of the fees charged to University College and Applied Science and Engineering students.

Student Societies	Summe	er 2013	Fall 2	2013	1	Winter 2	014	Summ	er 2012	Fall	2012	Winte	r 2013
			Full-time									Full-time	
Arts & Science Students' Union													
Society	9.50		9.50			9.50		9.50		9.50		9.50	
TOTAL	\$9.50	\$0.00	\$9.50	\$0.00		\$9.50	\$0.00	\$9.50	\$0.00	\$9.50	\$0.00	\$9.50	\$0.00
Change From Previous Year	+0.0% \$ -		+0.0% \$ -		_e	+0.0%		+0.0%		+0.0%		+0.0%	
Association of Part-time Undergraduate Students	Ф -		Ф -		\$	-		Ф -		Ф -		D -	
Society		13.65		13.65			13.65		13.65		13.65		13.65
Ontario Public Interest Research Group (refundable)		1.00		0.50			0.50		1.00		0.50		0.50
Canadian Federation of Students (CFS) & CFS-Ontario (cost of				0.00			0.00				0.00		0.00
living increases permitted without referendum - approved fall													
2002)		3.65		3.71			3.71		3.58		3.65		3.65
Accident & Prescription Drug Insurance Plan (including sales													
tax; refundable; increases up to 10% permitted without				40.75			40.75				40.75		40.75
referendum - approved spring 1994) Dental Plan (including sales tax; refundable; increases up to				40.73			40.73				40.73		40.73
10% permitted without referendum - approved spring of 2005)				34.00			34.00				34.00		34.00
TOTAL	\$0.00	\$18.30	\$0.00	\$92.61		\$0.00	\$92.61	\$0.00	\$18.23	\$0.00	\$92.55	\$0.00	\$92.55
Change From Previous Year		+0.4%		+0.1%			+0.1%		+0.6%		+7.5%		+7.5%
		\$ 0.07		\$ 0.06			\$ 0.06		\$ 0.11		\$ 6.43		\$ 6.43
Dental Students' Society													
Society (cost of living increases permitted without referendum -			15.00			15.00				15.00		15.00	
approved spring 1994) TOTAL	\$0.00	\$0.00	\$15.00	\$0.00		\$15.00	\$0.00	\$0.00	\$0.00	\$15.00	\$0.00	\$15.00	\$0.00
Change From Previous Year	ψ0.00	ψ0.00	+0.0%	ψ0.00		+0.0%	ψ0.00	ψ0.00	ψ0.00	+0.0%		+0.0%	
change i form i fortede i odi			\$ -		\$	-				\$ -		\$ -	
Engineering Society													
Society (cost of living increases permitted without referendum -													
approved spring 1991) – See Note 1			23.71	22.29		23.71	22.29			23.52	22.11	23.52	22.11
Engineering Athletic Association			4.50			4.50				4.50		4.50	
Formula SAE Racing Team (through 2014-15; referendum required for continuation)			2.75			2.75				2.75		2.75	
Blue Sky Solar Car Team (through 2014-15; referendum			2.70			2.70				2.75		2.75	
required for continuation)			2.75			2.75				0.00		0.00	
Special Projects Levy (through 2014-15; referendum required for													
continuation)			62.50			62.50				75.00		75.00	
Human Powered Vehicle Design (through 2014-15; referendum			1.25			1.25				1.25		1.25	
required for continuation) Engineers Without Borders (through 2014-15; referendum			1.23			1.23				1.23		1.23	
required for continuation)			1.25			1.25				1.25		1.25	
Concrete Canoe Team (through 2014-15; referendum required													
for continuation)			0.90			0.90				0.00		0.00	
Endowment Fund (through 2014-15; referendum required for			50.00			F0 00				50.00		50.00	
continuation)			50.00			50.00				50.00		50.00	
Robotics Association (through 2014-15; referendum required for continuation)			1.25			1.25				1.25		1.25	
Skule Night (through 2013-14; referendum required for			1.20			1.20				1.20		1.20	
continuation)			1.95			1.95				1.95		1.95	
TOTAL	\$0.00	\$0.00	\$152.81	\$22.29		152.81	\$22.29	\$0.00	\$0.00	\$161.47	\$22.11		\$22.11
Change From Previous Year			-5.4%	+0.8%		-5.4%	+0.8%			-1.2%	+2.0%		
			\$ (8.66)	\$ 0.18	\$	(8.66)	\$ 0.18			\$ (1.97)	\$ 0.43	\$ (1.97)	\$ 0.43
Erindale Part-time Undergraduate Students (ceased to be recog	nized as o		3)						2.00		1.00		1 00
Society Student Centre Levy		2.00 3.75							2.00 3.75		1.00 3.75		1.00 3.75
Mississauga Transit U-Pass (different amount for summer		5.75							0.70		5.75		3.73
compared to fall and winter; increases up to 9% permitted													
without referendum - current provisions approved spring of 2012)													
- See Note 2	40.00	94.12	** **					40.00	88.20		0.00		0.00
TOTAL	\$0.00	\$99.87 +6.3%	\$0.00	\$0.00 -100.0%		\$0.00	\$0.00	\$0.00	\$93.95 +2405.3%	\$0.00	\$4.75 +26.7%	\$0.00	\$4.75 +26.7%
Change From Previous Year		+6.3% \$ 5.92		\$ (4.75)			-100.0% \$ (4.75)		+2405.3% \$ 90.20		+26.7% \$ 1.00		+26.7% \$ 1.00
Graduate Business Council		+ 0.0L		Ψ (o)			Ψ (o)		ψ 00.20		ψ 1.00	1	ψ 1.00
Society (cost of living increases permitted without referendum -													
approved spring 2006)		20.00	30.00	15.00		30.00	15.00		20.00	30.00	15.00	30.00	15.00
TOTAL	\$0.00	\$20.00	\$30.00	\$15.00		\$30.00	\$15.00	\$0.00	\$20.00	\$30.00	\$15.00	\$30.00	\$15.00
Change From Previous Year		+0.0%	+0.0%	+0.0%		+0.0%	+0.0%		+0.0%				
		\$ -	\$ -	\$ -	\$	-	\$ -		\$ -	\$ -	\$ -	\$ -	\$ -
Graduate Architecture, Landscape & Design Student Union			40.00	05.00		40.00	05.00			40.00	05.00	40.00	05.00
Society TOTAL	\$0.00	\$0.00	40.00 \$40.00	25.00 \$25.00		40.00 \$40.00	25.00 \$25.00	\$0.00	\$0.00	40.00 \$40.00	25.00 \$25.00	40.00 \$40.00	25.00 \$25.00
IOIAL	φυ.υυ	φυ.υυ		+0.0%		+0.0%	+0.0%	φυ.υυ	φυ.υυ				
Change From Previous Year	l l		+0.0%	+() ()%		+() ()~	+() ()-/^!			+0.0%	+() ()%	+() ()%	

Compulsory Non-Academic Incidental Fees

Student Societies		er 2013	Fall: Full-time		W Full-t	/inter 2			ner 2012 Part-time		2012		er 2013
Graduate Students' Union	i dii-tiirie	i ait-tiirie	i un-unie	i ait-tiirie	i un-c	iiiie	i ait-tiille	i dii-tiirie	1 art-time	i un-unie	i ait-tiille	i un-unie	i ait-tiiiie
Society (cost of living increases permitted without referendum -													
approved spring 1990)		30.86	30.86	15.43		30.86	15.43		30.26	30.86	15.43	30.86	15.43
Canadian Federation of Students (CFS) & CFS-Ontario (cost of													
living increases permitted without referendum - approved spring													
1998)		7.70	7.81	3.91		7.81	3.91		7.48	7.70	3.85	7.70	3.85
Ontario Public Interest Research Group (refundable)		2.50	2.50	1.25		2.50	1.25		2.50	2.50	1.25	2.50	1.25
Downtown Legal Services (refundable)		1.50	1.50	0.75		1.50	0.75		1.50	1.50	0.75	1.50	0.75
Women's Centre (refundable)		0.50	0.50	0.25		0.50	0.25		0.50	0.50	0.25	0.50	0.25
Bikechain (refundable)		0.25	0.50 0.25	0.25 0.13		0.50 0.25	0.25 0.13		0.25	0.50 0.25	0.25 0.13	0.50 0.25	0.25 0.13
U of T Environmental Resource Network (refundable) Toronto Sustainable Food Co-operative (refundable)			0.23	0.13		0.50	0.13			0.23	0.13	0.23	0.13
Supplementary Health Coverage (including administration fee			0.30	0.23		0.50	0.23			0.50	0.23	0.50	0.23
and sales tax; refundable; increases up to health industry index													
permitted without referendum - current provisions approved													
spring 1999)			116.67		11	16.67				110.87		110.87	
Dental Plan (including administration fee and sales tax;													
refundable; increases up to dental industry index permitted			00.00	00.00	,		00.00			77.00	77.00	77.00	77.00
without referendum - current provisions approved spring 2006)	40.00	A 40.04	83.69	83.69		83.69	83.69	***	A 10 10	77.82	77.82	77.82	77.82
TOTAL	\$0.00	\$43.31 +1.9%	\$244.78 +5.1%	\$105.91		44.78	\$105.91	\$0.00		\$233.00	\$99.98 +5.5%	\$233.00 +4.5%	\$99.98 +5.5%
Change From Previous Year		\$ 0.82		+5.9% \$ 5.93		+5.1% 11.78	+5.9% \$ 5.93		+2.6% \$ 1.09	+4.5% \$ 10.02			
Master of Information Student Council		ψ 0.02	ψ 11.70	ψ 5.95	Ψ	11.70	ψ 5.35		ψ 1.03	ψ 10.02	ψ 5.17	ψ 10.02	ψ 5.17
Society			12.50	6.25		12.50	6.25			12.50	6.25	12.50	6.25
Technology Upgrade Fund (through 2012-13; referendum			.2.00	5.20			0.20			1 .2.00	5.20	1 .2.00	3.20
required for continuation)			50.00	25.00	į	50.00	25.00			50.00	25.00	50.00	25.00
TOTAL	\$0.00	\$0.00	\$62.50	\$31.25	\$6	62.50	\$31.25	\$0.00	\$0.00	\$62.50	\$31.25	\$62.50	\$31.25
Change From Previous Year			+0.0%	+0.0%	+	+0.0%	+0.0%			+0.0%	+0.0%	+0.0%	+0.0%
-			\$ -	\$ -	\$	-	\$ -			\$ -	\$ -	\$ -	\$ -
Faculty of Information Doctoral Students Association													
Technology Upgrade Fund (through 2012-13; referendum													
required for continuation)			0.00	0.00		0.00	0.00			50.00	25.00	50.00	25.00
TOTAL	\$0.00	\$0.00	\$0.00	\$0.00	,	\$0.00	\$0.00	\$0.00	\$0.00	\$50.00	\$25.00	\$50.00	\$25.00
Change From Previous Year			ድ (፫ር ርር)	ድ (ጋር ጋጋ)	ф <i>(</i> (FO 00\	ሲ (ጋር ዕዕ)			+0.0%	+0.0% \$ -	+0.0%	
Museum Studies Graduate Student Association			\$ (50.00)	\$ (25.00)	Ф (;	30.00)	\$ (25.00)			\$ -	\$ -	\$ -	\$ -
Technology Upgrade Fund (through 2014-15; referendum													
required for continuation)			50.00	25.00	ı	50.00	25.00			50.00	25.00	50.00	25.00
TOTAL	\$0.00	\$0.00	\$50.00	\$25.00		50.00	\$25.00	\$0.00	\$0.00	\$50.00	\$25.00	\$50.00	\$25.00
Change From Previous Year	¥0.00	7000	+0.0%	+0.0%		+0.0%	+0.0%	¥0.00	70.00	+0.0%	+0.0%	+0.0%	
			\$ -	\$ -	\$	-	\$ -			\$ -	\$ -	\$ -	\$ -
Innis College Student Society													
Society (cost of living increases permitted without referendum -													
approved spring 2000)			27.03	27.03	2	27.03	27.03			27.03	27.03	27.03	27.03
Refugee Student Fund			3.50	3.50		3.50	3.50			3.50	3.50	3.50	3.50
Town Hall	***	***	5.00	5.00	•	5.00	5.00	* 0.00	60.00	5.00	5.00	5.00	5.00
TOTAL	\$0.00	\$0.00	\$35.53	\$35.53		35.53 +0.0%	\$35.53	\$0.00	\$0.00	\$35.53	\$35.53 +18.4%	\$35.53 +18.4%	\$35.53 +18.4%
Change From Previous Year			+0.0% \$ -	+0.0%	\$	-	+0.0% \$ -			+18.4% \$ 5.53			
Innis College Student Society (First Year Students)			Ψ	Ψ	Ψ		Ψ			ψ 0.00	ψ 0.00	ψ 0.00	ψ 0.00
Society (cost of living increases permitted without referendum -													
approved spring 2000)			27.03	27.03	2	27.03	27.03			27.03	27.03	27.03	27.03
Refugee Student Fund			3.50	3.50]	3.50	3.50			3.50	3.50	3.50	3.50
Orientation (cost of living increases permitted without						-							
referendum - approved spring 2011)			51.00	51.00		51.00	51.00			51.00	51.00	51.00	51.00
			5.00	5.00		5.00	5.00			5.00	5.00	5.00	5.00
TOTAL	\$0.00	\$0.00	\$86.53	\$86.53		86.53	\$86.53	\$0.00	\$0.00	\$86.53	\$86.53	\$86.53	\$86.53
Change From Previous Year			+0.0%	+0.0%		+0.0%	+0.0%			+8.2%	+8.2%	+8.2%	
		400)	\$ -	\$ -	\$	-	\$ -			\$ 6.53	\$ 6.53	\$ 6.53	\$ 6.53
Master of Management & Professional Accounting Student Cou	INCII (MIMP	ASC)	20.00			20.00				20.00		20.00	
Society	\$0.00	\$0.00	30.00 \$30.00	\$0.00		30.00 30.00	\$0.00	\$0.00	\$0.00	30.00 \$30.00	\$0.00	30.00 \$30.00	\$0.00
TOTAL Change From Previous Year	φυ.υυ	φυ.υυ	+0.0%			+0.0%	φυ.υυ	φυ.υυ	φυ.υυ	(new)	φυ.υυ	(new)	φ υ. υ0
Change From Frevious Fedi			\$ -		\$	-				(HEW)		(HEW)	
Medical Radiation Sciences Society (MRSS)	1		*									1	
Society			12.50		ļ <i>-</i>	12.50				12.50		12.50	
TOTAL	\$0.00	\$0.00	\$12.50	\$0.00		12.50	\$0.00	\$0.00	\$0.00	\$12.50	\$0.00	\$12.50	\$0.00
Change From Previous Year			+0.0%			+0.0%	·			+0.0%		+0.0%	
	<u>L</u>	<u></u>	\$ -		\$			<u> </u>	<u> </u>	\$ -		\$ -	
Medical Society													
Society			44.27			44.27				23.77		23.77	
Canadian Federation of Medical Students			10.00			10.00				5.50		5.50	
TOTAL	\$0.00	\$0.00	\$54.27	\$0.00		54.27	\$0.00	\$0.00	\$0.00	\$29.27	\$0.00	\$29.27	\$0.00
Change From Previous Year			+85.4%			85.4%				+0.0%		+0.0%	
		1	\$ 25.00		\$ 2	25.00			1	\$ -	1	\$ -	

Student Societies	Summe Full-time		Fall : Full-time		Winter 2 Full-time		Summe Full-time			2012 Part-time		er 2013 Part-time
The Medium												
Society	\$0.00	\$0.00	3.63 \$3.63	1.21 \$1.21	3.63 \$3.63	1.21 \$1.21	\$0.00	\$0.00	3.63 \$3.63	1.21 \$1.21	3.63 \$3.63	1.21 \$1.21
TOTAL Change From Previous Year	Φ 0.00	φυ.υυ	+0.0%	•	+0.0%	+0.0%		φυ.υυ	+0.0%	+0.0%		
			\$ -	\$ -	\$ -	\$ -			\$ -	\$ -	\$ -	\$ -
U of T at Mississauga Athletics Council	2.77	0.77	4.20	4.20	4.30	1.39	2.77	0.77	4.20	1.20	4.20	1.39
Society TOTAL	\$2.77	2.77 \$2.77	4.30 \$4.30	1.39 \$1.39	\$4.30	\$1.39	\$2.77	2.77 \$2.77	4.30 \$4.30	1.39 \$1.39	4.30 \$4.30	\$1.39
Change From Previous Year	+0.0%	+0.0%	+0.0%	+0.0%	+0.0%	+0.0%	+0.0%	+0.0%	+0.0%	+0.0%	+0.0%	+0.0%
Erindale College Student Union (operating as the U of T Mississa	\$ -	\$ -	\$ -	\$ -	\$ -	\$ -	\$ -	\$ -	\$ -	\$ -	\$ -	\$ -
Society (cost of living increases permitted without referendum -	Iuga Studen	is Official)										
approved spring 2006)	13.54		13.65	1.00	13.65	1.00			13.54		13.54	
Student Centre Levy	12.50		12.50	3.75	12.50	3.75	12.50		12.50		12.50	
On Campus First Aid Emergency Response (cost of living increases permitted without referendum - approved spring 2011)												
	0.51		0.51	0.51	0.51	0.51	0.50		0.51		0.51	
Blind Duck Pub (refundable) Club Funding and Resources	3.25 1.26		3.25 1.26	3.25 1.26	3.25 1.26	3.25 1.26			3.25 1.26		3.25 1.26	
Mississauga Transit Upass (different amount for summer	1.20		1.20	1.20	1.20	1.20	1.20		1.20		1.20	
compared to fall and winter; increases up to 9% permitted	400.77		70.40	70.40	70.40	70.40	04.00		74.07		74.07	
without referendum - current provisions approved fall of 2010) Academic Societies (cost of living increases permitted without	102.77		78.12	78.12	78.12	78.12	94.28		71.67		71.67	
referendum - approved spring 2007)	0.98		0.99	0.99	0.99	0.99	0.96		0.98		0.98	
Food Bank (cost of living increases permitted without			0.54	0.54	0.54	0.54			0.54		0.54	
referendum - approved spring 2009) Student Refugee Program (cost of living increases permitted			0.54	0.54	0.54	0.54			0.54		0.54	
without referendum - approved spring 2009)			1.07	1.07	1.07	1.07			1.06		1.06	
TOTAL	\$134.81 +7.0%	\$0.00	\$111.89 +6.2%	\$90.49	\$111.89 +6.2%	\$90.49	\$126.03 +7.3%	\$0.00	\$105.31 +6.3%	\$0.00	\$105.31 +6.3%	\$0.00
Change From Previous Year	\$ 8.78		\$ 6.58	(new)	\$ 6.58	(new)	\$ 8.53		\$ 6.24		\$ 6.24	
Note: Beginning in Fall 2013, Mississauga Academy of Medicine S		pay \$51.3		ne fall and		s for sumn						
Music Undergraduate Society												
Society			7.50		7.50				7.50		7.50	
Special Levy (to be increased to \$450 per session in 2014-15 and to \$600 in 2015-16)			300.00		300.00							
TOTAL	\$0.00	\$0.00	\$307.50	\$0.00	\$307.50	\$0.00	\$0.00	\$0.00	\$7.50	\$0.00	\$7.50	\$0.00
Change From Previous Year			+4000.0%		+4000.0%				+0.0%		+0.0%	
New College Student Council			\$ 300.00		\$ 300.00				\$ -		\$ -	
Society			16.00	6.00	16.00	6.00			16.00	6.00	16.00	6.00
Admission Scholarships			1.00	1.00	1.00	1.00			1.00	1.00	1.00	1.00
Capital Levy (established 2013) Computer Levy (established 2013)			3.50 9.50	1.50 4.75	3.50 9.50	1.50 4.75						
Computing Facilities and Capital Fund (through 2011-12;			9.50	4.73	9.30	4.75						
referendum required for continuation)			0.00	0.00	0.00	0.00			0.00	0.00	0.00	0.00
TOTAL Change From Previous Year	\$0.00	\$0.00	\$30.00 +76.5%	\$13.25 +89.3%	\$30.00 +76.5%	\$13.25 +89.3%	\$0.00	\$0.00	\$17.00 -37.0%	\$7.00 -41.7%	\$17.00 -37.0%	\$7.00
Change From Frevious Fear			\$ 13.00			\$ 6.25					\$ (10.00)	
Nursing Undergraduate Society												
Society (cost of living increases permitted without referendum												
through 2015 with no single increase exceeding \$2.00 - approved spring 2011)			17.34		17.34				17.34		17.34	
Canadian Nursing Students Association (increasing to \$5.00 per			5 00	4.00	5.00	4.00			5.00	4.00	5.00	4.00
session full-time beginning fall 2012) TOTAL	\$0.00	\$0.00	5.00 \$22.34	1.00 \$1.00	5.00 \$22.34	1.00 \$1.00	\$0.00	\$0.00	5.00 \$22.34	1.00 \$1.00	5.00 \$22.34	1.00 \$1.00
Change From Previous Year	ψ0.00	ψ0.00	+0.0%		+0.0%	+0.0%		ψ0.00	+14.6%	+0.0%		
			\$ -	\$ -	\$ -	\$ -			\$ 2.84	\$ -	\$ 2.84	\$ -
Undergraduate Pharmacy Society												
Society (cost of living increases permitted without referendum - approved spring 1991)			20.00		20.00				20.00		20.00	
Canadian Association of Pharmacy Students and Interns			7.50		7.50				7.50		7.50	
Graduation Events	\$0.00	\$0.00	8.50 \$36.00	\$0.00	8.50 \$36.00	\$0.00	\$0.00	\$0.00	8.50 \$36.00	\$0.00	8.50 \$36.00	\$0.00
TOTAL Change From Previous Year	φυ.υυ	φυ.υυ	+0.0%	φυ.υυ	+0.0%	φυ.υυ	φυ.υυ	φυ.υυ	+0.0%	φυ.υυ	+0.0%	
			\$ -		\$ -				\$ -		\$ -	
Occupational Therapy & Physical Therapy Graduate Students (Council		F 00	5.00	F 00	F 00			5.00	5.00	5.00	
Society TOTAL	\$0.00	\$0.00	5.00 \$5.00	5.00 \$5.00	5.00 \$5.00	5.00 \$5.00	\$0.00	\$0.00	5.00 \$5.00	5.00 \$5.00	5.00 \$5.00	5.00 \$5.00
Change From Previous Year	ψυ.υυ	ψυ.υυ	+0.0%		+0.0%	+0.0%		ψ0.00	+0.0%	+0.0%		
•			\$ -	\$ -	\$ -	\$ -			\$ -	\$ -	\$ -	\$ -
Physical Education & Health Undergraduate Association			17.50		17.50				17.50		17.50	
Society TOTAL	\$0.00	\$0.00	\$17.50	\$0.00	\$17.50	\$0.00	\$0.00	\$0.00	\$17.50	\$0.00	\$17.50	\$0.00
Change From Previous Year			+0.0%	•	+0.0%				+0.0%		+0.0%	
Searbarough College Athletic Association			\$ -		\$ -				\$ -		\$ -	
Scarborough College Athletic Association Society			3.50		3.50				3.50		3.50	
TOTAL	\$0.00	\$0.00	\$3.50	\$0.00	\$3.50	\$0.00	\$0.00	\$0.00	\$3.50	\$0.00	\$3.50	\$0.00
Change From Previous Year			+0.0%		+0.0%				+0.0%		+0.0%	
Scarborough Campus Community Padia (Fusian Padia)			\$ -		\$ -				\$ -		\$ -	
Scarborough Campus Community Radio (Fusion Radio)												
Society (cost of living increases permitted without referendum -							_					1
Society (cost of living increases permitted without referendum – approved spring 2007)	4.85		4.85		4.85				4.85		4.85	
	4.85 \$4.85 (new)	\$0.00	4.85 \$4.85 +0.0%	\$0.00	4.85 \$4.85 +0.0%	\$0.00	\$0.00	\$0.00	4.85 \$4.85 +0.0%	\$0.00	4.85 \$4.85 +0.0%	\$0.00

					idental Fees							
Student Societies		er 2013 Part-time	Fall : Full-time		Winter 2 Full-time		Summe Full-time			2012 Part-time		er 2013 Part-time
Scarborough Campus Students' Union												
Society (cost of living increases permitted without referendum –	24.39	1.34	24.59	1.35	24.59	1.35	23.91	1.31	24.39	1.34	24.39	1.34
approved fall 2002) Refugee Student Program (through 2013-14; SCSU Board	24.39	1.54	24.59	1.55	24.59	1.33	23.91	1.31	24.39	1.54	24.33	1.54
approval of continuation)	0.75	0.25	0.75	0.25	0.75	0.25	0.75	0.25	0.75	0.25	0.75	0.25
Student Centre (cost of living increases permitted without	36.35	10.89	36.64	10.98	36.64	10.98	35.64	10.68	36.35	10.89	36.35	10.89
referendum - approved spring 2001) Women's Centre (refundable)	1.50	10.03	1.50	10.50	1.50	10.50	1.50	10.00	1.50	10.03	1.50	10.05
Downtown Legal Services (refundable)	0.50		0.50		0.50		0.50		0.50		0.50	
Orientation (refundable)	0.50		0.50		0.50 0.13		0.50 0.13		0.50 0.13		0.50 0.13	
Blue Sky Solar Car Team (refundable) Day Care Subsidy (refundable)	0.13 0.50		0.13 0.50		0.13		0.13		0.13		0.13	
Wheelchair Accessibility Projects	1.00		1.00		1.00		1.00		1.00		1.00	
Refugee Student Fund	0.30		0.30		0.30		0.30		0.30		0.30	
Health Initiatives in Developing Countries (refundable)	0.25		0.25		0.25		0.25		0.25		0.25	
Foster Children Program U of T Environmental Resource Network (refundable)	0.05 0.25		0.05 0.25		0.05 0.25		0.05 0.25		0.05 0.25		0.05 0.25	
Canadian Federation of Students (CFS) & CFS-Ontario (cost of	0.20		0.20		0.20		0.20		0.20		0.20	
living increases permitted without referendum - approved fall												
2002)	7.28		7.34		7.34		7.14		7.28		7.28	
Frontier College Students for Literacy - UTSC (refundable; fall and winter only)	0.00	0.00	0.50	0.10	0.50	0.10	0.00	0.00	0.50	0.10	0.50	0.10
UTSC Sports & Recreation Complex Levy (increases up to 4%												
permitted without referendum - approved spring of 2010;												
increased to \$140.00 full-time/\$28.00 part-time in summer 2014 through summer 2039)	43.26	8.49	44.99	8.83	44.99	8.83	41.60	8.32	43.26	8.49	43.26	8.49
Accident & Prescription Drug Insurance Plan (including	10.20	0.10		3.30		3.50	50	0.02		5.10		0.10
administration fee and sales tax; refundable; increases up to												
10% permitted without referendum - current provisions approved			56.64		56.64				51.49		51.49	
spring of 1998) Dental Plan (including administration fee and sales tax;			30.04		30.04				31.43		31.43	
refundable; increases up to 10% permitted without referendum -												
approved spring of 1998)	¢117.01	\$20.97	66.09 \$242.52	¢24 E4	66.09 \$242.52	¢24 54	\$114.02	\$20 E6	60.94 \$229.94	\$21.07	60.94 \$229.94	\$21.07
TOTAL Change From Previous Year	\$11 7.01 +2.6%	+2.0%	+5.5%	\$21.51 +2.1%	\$ 242.32 +5.5%	\$21.51 +2.1%		\$20.56 +2.7%	+5.8%	+2.0%	+5.8%	
Change From Frevious Feat	\$ 2.99		\$ 12.58				\$ 2.56		\$ 12.55			
Scarborough College Students' Press (The Underground)												
Society	\$0.00	\$0.00	3.50 \$3.50	\$0.00	3.50 \$3.50	\$0.00	\$0.00	\$0.00	3.50 \$3.50	\$0.00	3.50 \$3.50	\$0.00
TOTAL Change From Previous Year	\$0.00	\$0.00	+0.0%	\$0.00	+0.0%	\$0.00	\$0.00	\$0.00	+0.0%	\$0.00	+0.0%	
Change From Frevious Fear			\$ -		\$ -				\$ -		\$ -	
Student Teachers' Union												
Society Teacher Employment Preparation Centre			6.50 0.00		6.50 0.00				6.50 0.00		6.50 0.00	
TOTAL	\$0.00	\$0.00	\$6.50	\$0.00	\$6.50	\$0.00	\$0.00	\$0.00	\$6.50	\$0.00	\$6.50	\$0.00
Change From Previous Year	·		+0.0%		+0.0%			· · · · · · · · · · · · · · · · · · ·	+0.0%		+0.0%	
Studental Administrative Council (aparating on the University of T	aranta Ctur	donto' I Inic	\$ -	Ct Coore	\$ -				\$ -		\$ -	
Students' Administrative Council (operating as the University of T Society (cost of living increases permitted without referendum -	oronto Stud	dents Unic	on, 0150) - I	St. Georg	e Campus 							
approved spring 1991)	17.34		17.48		17.48		17.00		17.34		17.34	
Women's Centre (refundable)	1.50		1.50		1.50		1.50		1.50		1.50	
Sexual Education & Peer Counselling Centre (refundable)	0.25		0.25		0.25		0.25		0.25		0.25	
Downtown Legal Services (refundable) Ontario Public Interest Research Group (refundable)	1.50 0.50		1.50 0.50		1.50 0.50		1.50 0.50		1.50 0.50		1.50 0.50	
Orientation (refundable)	0.50		0.50		0.50		0.50		0.50		0.50	
Blue Sky Solar Racing Car Team (refundable)	0.13		0.13		0.13		0.13		0.13		0.13	
Day Care Subsidy (refundable)	0.50		0.50		0.50		0.50		0.50		0.50	
Wheelchair Accessibility Projects Student Refugee Program (cost of living increases permitted	1.00		1.00		1.00		1.00		1.00		1.00	
without referendum - approved spring 2007)	0.66		0.67		0.67		0.65		0.66		0.66	
Health Initiatives in Developing Countries (refundable)	0.25		0.25		0.25		0.25		0.25		0.25	
Foster Children Program	0.05		0.05		0.05		0.05		0.05		0.05	
U of T Environmental Resource Network (refundable)	0.50 0.25		0.50 0.50		0.50 0.50		0.50 0.25		0.50 0.25		0.50 0.25	
Bike Chain (formerly BikeShare) (refundable) Students for Barrier Free Access (refundable)	1.00		1.00		1.00		1.00		1.00		1.00	
Cinema Studies Students' Union (refundable)	0.25		0.25		0.25		0.25		0.25		0.25	
Canadian Federation of Students (CFS) & CFS-Ontario (cost of												
living increases permitted without referendum - approved fall	7.28		7.39		7.39		7.14		7.28		7.28	
2002) Radical Roots (refundable)	0.15		0.15		0.15		0.15		0.15		0.15	
Student Commons (increasing to \$20.75 beginning in the					-							
session in which the Student Commons opens and continuing												
for a maximum of 25 years; increases up to 10% permitted without referendum - approved fall 2007)	6.77		7.45		7.45		6.15		6.77		6.77	
Accident & Prescription Drug Insurance Plan (including	J., ,				7.15		5.10]]	
administration fee and sales tax; refundable; increases up to												
10% permitted without referendum - current provisions approved			69.00		69.00				62.73		62.73	
spring of 1998) Dental Plan (including administration fee and sales tax;			09.00		09.00				02.13		02.13	
refundable; increases up to 10% permitted without referendum -												
			62.17		62.17				56.52		56.52	
approved spring of 1998)												
approved spring of 1998) TOTAL Change From Previous Year	\$40.38 +2.8%	\$0.00	\$172.74 +8.2%	\$0.00	\$172.74 +8.2%	\$0.00	\$39.27 +3.6%	\$0.00	\$159.63 +5.7%	\$0.00		\$0.00

Student Societies	Summ	er 2013	Fall	2013	Winter	2014	Summ	er 2012	Fall 2	2012	Winter	2013
	Full-time	Part-time	Full-time	Part-time	Full-time						Full-time	
Students' Administrative Council (operating as the University of 3 Society (cost of living increases permitted without referendum -	oronto Stu ■	dents' Unic	on, UTSU) - I	Mississau	ıga							
approved spring 1991)	17.34		17.48		17.48		17.00		17.34		17.34	
Women's Centre (refundable)	0.50		0.50		0.50		0.50		0.50		0.50	
UTM Sexual Education Centre (refundable)	1.00		1.00		1.00		1.00		1.00		1.00	
UTM Women's Centre (refundable)	1.00		1.00		1.00		1.00		1.00 0.50		1.00 0.50	
Downtown Legal Services (refundable) Orientation (refundable)	0.50 0.50		0.50 0.50		0.50 0.50		0.50 0.50		0.50		0.50	
Blue Sky Solar Racing Car Team (refundable)	0.30		0.30		0.13		0.30		0.30		0.30	
Day Care Subsidy (refundable)	0.50		0.50		0.50		0.50		0.50		0.50	
Wheelchair Accessibility Projects	1.00		1.00		1.00		1.00		1.00		1.00	
Student Refugee Program (cost of living increases permitted												
without referendum - approved spring 2007)	0.66		0.67		0.67		0.65		0.66		0.66 0.25	
Health Initiatives in Developing Countries (refundable) Foster Children Program	0.25 0.05		0.25 0.05		0.25 0.05		0.25 0.05		0.25 0.05		0.25	
U of T Environmental Resource Network (refundable)	0.50		0.50		0.50		0.50		0.50		0.50	
Canadian Federation of Students (CFS) & CFS-Ontario (cost of	0.00		0.00		0.00		0.00		0.00		0.00	
living increases permitted without referendum - approved fall												
2002)	7.28		7.39		7.39		7.14		7.28		7.28	
Radical Roots (refundable)	0.15		0.15		0.15		0.15		0.15		0.15	
Accident & Prescription Drug Insurance Plan (including administration fee and sales tax; refundable; increases up to												
10% permitted without referendum - current provisions approved												
spring of 1998)			69.00		69.00				62.73		62.73	
Dental Plan (including administration fee and sales tax;												
refundable; increases up to 10% permitted without referendum -			00.47		00.47				50.50		50.50	
approved spring of 1998) TOTAL	\$31.36	\$0.00	62.17 \$162.79	\$0.00	62.17 \$162.79	\$0.00	\$30.87	¢0.00	56.52 \$150.61	\$0.00	56.52 \$150.61	\$0.00
Change From Previous Year	+1.6%	\$0.00	+8.1%		+8.1%		+2.6%	Ф 0.00	+5.6%	Ф 0.00	+5.6%	Ф 0.00
Change From Frevious Fear	\$ 0.49		\$ 12.18		\$ 12.18		\$ 0.79		\$ 8.04		\$ 8.04	
Students' Law Society (All Except First Year J.D. Students) Society			20.00		20.00				20.00		20.00	
Public Interest Advocacy Summer Employment Program			45.00						45.00		45.00	
(refundable) TOTAL	\$0.00	\$0.00	15.00 \$35.00	\$0.00	15.00 \$35.00	\$0.00	\$0.00	\$0.00	15.00 \$35.00	\$0.00	15.00 \$35.00	\$0.00
Change From Previous Year	φυ.υυ	\$0.00	+0.0%	φυ.υυ	+0.0%		Ф 0.00	φυ.υυ	+0.0%	φυ.υυ	+0.0%	φυ.υυ
			\$ -		\$ -				\$ -		\$ -	
Students' Law Society (First Year J.D. Students)			00.00		22.22				00.00		00.00	
Society Public Interest Advocacy Summer Employment Program			20.00		20.00				20.00		20.00	
(refundable)			15.00		15.00				15.00		15.00	
Orientation			25.00		25.00				25.00		25.00	
TOTAL	\$0.00	\$0.00	\$60.00	\$0.00	\$60.00	\$0.00	\$0.00	\$0.00	\$60.00	\$0.00	\$60.00	\$0.00
Change From Previous Year			+0.0% \$ -		+0.0% \$ -				+0.0% \$ -		+0.0% \$ -	
Student Association of the Transitional Year Program			*		Ψ				·		Ψ	
Society	\$0.00	\$0.00	15.00 \$15.00	\$0.00	15.00 \$15.00	\$0.00	\$0.00	\$0.00	15.00 \$15.00	\$0.00	15.00 \$15.00	\$0.00
TOTAL Change From Previous Year	\$0.00	\$0.00	+0.0%	\$0.00	+0.0%		\$0.00	\$0.00	+0.0%	\$0.00		\$0.00
-									TU.U /0		+0.0%	
			\$ -		\$ -				\$ -		+0.0% \$ -	
University College Literary & Athletic Society			\$ -		\$ -							
Society (cost of living increases permitted without referendum -				2.64		2.64			\$ -	2.61	\$ -	2.61
Society (cost of living increases permitted without referendum - approved spring 2006)			10.85	3.64 1.88	10.85	3.64			10.76	3.61	10.76	3.61 1.88
Society (cost of living increases permitted without referendum - approved spring 2006) Refugee Sponsorship Program				3.64 1.88 0.50		3.64 1.88 0.50			\$ -	3.61 1.88 0.50	\$ -	3.61 1.88 0.50
Society (cost of living increases permitted without referendum - approved spring 2006)			10.85 1.88	1.88	10.85 1.88	1.88			\$ - 10.76 1.88	1.88	\$ - 10.76 1.88	1.88
Society (cost of living increases permitted without referendum - approved spring 2006) Refugee Sponsorship Program Special Fund (Capital Fund) The Gargoyle Foster Parents Plan			10.85 1.88 0.50	1.88 0.50	10.85 1.88 0.50 1.50 0.00	1.88 0.50			\$ - 10.76 1.88 0.50 1.50 0.00	1.88 0.50	\$ - 10.76 1.88 0.50 1.50 0.00	1.88 0.50
Society (cost of living increases permitted without referendum - approved spring 2006) Refugee Sponsorship Program Special Fund (Capital Fund) The Gargoyle Foster Parents Plan U.C. Review			10.85 1.88 0.50 1.50 0.00 0.88	1.88 0.50 1.50	10.85 1.88 0.50 1.50 0.00 0.88	1.88 0.50 1.50			10.76 1.88 0.50 1.50 0.00 0.88	1.88 0.50 1.50	10.76 1.88 0.50 1.50 0.00 0.88	1.88 0.50 1.50
Society (cost of living increases permitted without referendum - approved spring 2006) Refugee Sponsorship Program Special Fund (Capital Fund) The Gargoyle Foster Parents Plan U.C. Review Campus Safety			10.85 1.88 0.50 1.50 0.00	1.88 0.50 1.50	10.85 1.88 0.50 1.50 0.00	1.88 0.50 1.50			\$ - 10.76 1.88 0.50 1.50 0.00	1.88 0.50 1.50	\$ - 10.76 1.88 0.50 1.50 0.00	1.88 0.50 1.50
Society (cost of living increases permitted without referendum - approved spring 2006) Refugee Sponsorship Program Special Fund (Capital Fund) The Gargoyle Foster Parents Plan U.C. Review Campus Safety Association of College Program Unions - University College			10.85 1.88 0.50 1.50 0.00 0.88 0.00	1.88 0.50 1.50	10.85 1.88 0.50 1.50 0.00 0.88 0.00	1.88 0.50 1.50			\$ - 10.76 1.88 0.50 1.50 0.00 0.88 0.00	1.88 0.50 1.50	10.76 1.88 0.50 1.50 0.00 0.88 0.00	1.88 0.50 1.50
Society (cost of living increases permitted without referendum - approved spring 2006) Refugee Sponsorship Program Special Fund (Capital Fund) The Gargoyle Foster Parents Plan U.C. Review Campus Safety Association of College Program Unions - University College (refundable)			10.85 1.88 0.50 1.50 0.00 0.88 0.00	1.88 0.50 1.50	10.85 1.88 0.50 1.50 0.00 0.88 0.00	1.88 0.50 1.50			\$ - 10.76 1.88 0.50 1.50 0.00 0.88 0.00	1.88 0.50 1.50	10.76 1.88 0.50 1.50 0.00 0.88 0.00	1.88 0.50 1.50
Society (cost of living increases permitted without referendum - approved spring 2006) Refugee Sponsorship Program Special Fund (Capital Fund) The Gargoyle Foster Parents Plan U.C. Review Campus Safety Association of College Program Unions - University College (refundable) Contact U.C.			10.85 1.88 0.50 1.50 0.00 0.88 0.00	1.88 0.50 1.50	10.85 1.88 0.50 1.50 0.00 0.88 0.00	1.88 0.50 1.50			\$ - 10.76 1.88 0.50 1.50 0.00 0.88 0.00	1.88 0.50 1.50	10.76 1.88 0.50 1.50 0.00 0.88 0.00	1.88 0.50 1.50
Society (cost of living increases permitted without referendum - approved spring 2006) Refugee Sponsorship Program Special Fund (Capital Fund) The Gargoyle Foster Parents Plan U.C. Review Campus Safety Association of College Program Unions - University College (refundable)			10.85 1.88 0.50 1.50 0.00 0.88 0.00	1.88 0.50 1.50	10.85 1.88 0.50 1.50 0.00 0.88 0.00	1.88 0.50 1.50			\$ - 10.76 1.88 0.50 1.50 0.00 0.88 0.00 0.66 0.50	1.88 0.50 1.50	\$ - 10.76 1.88 0.50 1.50 0.00 0.88 0.00 0.66 0.50	1.88 0.50 1.50
Society (cost of living increases permitted without referendum - approved spring 2006) Refugee Sponsorship Program Special Fund (Capital Fund) The Gargoyle Foster Parents Plan U.C. Review Campus Safety Association of College Program Unions - University College (refundable) Contact U.C. Charity Fund UC Follies Theatre Troupe (established by referenda 2013) U.C. WUSC Committee			10.85 1.88 0.50 1.50 0.00 0.88 0.00 0.66 0.50 0.13	1.88 0.50 1.50 0.00	10.85 1.88 0.50 1.50 0.00 0.88 0.00 0.66 0.50 0.13	1.88 0.50 1.50 0.00			\$ - 10.76 1.88 0.50 1.50 0.00 0.88 0.00 0.66 0.50	1.88 0.50 1.50	\$ - 10.76 1.88 0.50 1.50 0.00 0.88 0.00 0.66 0.50	1.88 0.50 1.50
Society (cost of living increases permitted without referendum - approved spring 2006) Refugee Sponsorship Program Special Fund (Capital Fund) The Gargoyle Foster Parents Plan U.C. Review Campus Safety Association of College Program Unions - University College (refundable) Contact U.C. Charity Fund UC Follies Theatre Troupe (established by referenda 2013) U.C. WUSC Committee Student Aid Fund (through 2010-11; no continuation			10.85 1.88 0.50 1.50 0.00 0.88 0.00 0.66 0.50 0.13 0.50 0.13	1.88 0.50 1.50 0.00 0.50 0.13	10.85 1.88 0.50 1.50 0.00 0.88 0.00 0.66 0.50 0.13 0.50 0.13	1.88 0.50 1.50 0.00			\$ - 10.76 1.88 0.50 1.50 0.00 0.88 0.00 0.66 0.50 0.13	1.88 0.50 1.50 0.00	\$ - 10.76 1.88 0.50 1.50 0.00 0.88 0.00 0.66 0.50 0.13	1.88 0.50 1.50 0.00
Society (cost of living increases permitted without referendum - approved spring 2006) Refugee Sponsorship Program Special Fund (Capital Fund) The Gargoyle Foster Parents Plan U.C. Review Campus Safety Association of College Program Unions - University College (refundable) Contact U.C. Charity Fund UC Follies Theatre Troupe (established by referenda 2013) U.C. WUSC Committee Student Aid Fund (through 2010-11; no continuation provision)	\$0.00	\$0.00	10.85 1.88 0.50 1.50 0.00 0.88 0.00 0.66 0.50 0.13 0.50 0.13	1.88 0.50 1.50 0.00 0.50 0.13	10.85 1.88 0.50 1.50 0.00 0.88 0.00 0.66 0.50 0.13 0.50 0.13	1.88 0.50 1.50 0.00 0.50 0.13	\$0.00	\$0.00	\$ - 10.76 1.88 0.50 1.50 0.00 0.88 0.00 0.66 0.50 0.13 0.13	1.88 0.50 1.50 0.00	\$ - 10.76 1.88 0.50 1.50 0.00 0.88 0.00 0.66 0.50 0.13 0.13	1.88 0.50 1.50 0.00
Society (cost of living increases permitted without referendum - approved spring 2006) Refugee Sponsorship Program Special Fund (Capital Fund) The Gargoyle Foster Parents Plan U.C. Review Campus Safety Association of College Program Unions - University College (refundable) Contact U.C. Charity Fund UC Follies Theatre Troupe (established by referenda 2013) U.C. WUSC Committee Student Aid Fund (through 2010-11; no continuation	\$0.00	\$0.00	10.85 1.88 0.50 1.50 0.00 0.88 0.00 0.66 0.50 0.13 0.50 0.13	1.88 0.50 1.50 0.00 0.50 0.13	10.85 1.88 0.50 1.50 0.00 0.88 0.00 0.66 0.50 0.13 0.50 0.13	1.88 0.50 1.50 0.00 0.50 0.13 0.00 \$8.15	\$0.00	\$0.00	\$ - 10.76 1.88 0.50 1.50 0.00 0.88 0.00 0.66 0.50 0.13	1.88 0.50 1.50 0.00	\$ - 10.76 1.88 0.50 1.50 0.00 0.88 0.00 0.66 0.50 0.13	1.88 0.50 1.50 0.00
Society (cost of living increases permitted without referendum - approved spring 2006) Refugee Sponsorship Program Special Fund (Capital Fund) The Gargoyle Foster Parents Plan U.C. Review Campus Safety Association of College Program Unions - University College (refundable) Contact U.C. Charity Fund UC Follies Theatre Troupe (established by referenda 2013) U.C. WUSC Committee Student Aid Fund (through 2010-11; no continuation provision) TOTAL Change From Previous Year	\$0.00	\$0.00	10.85 1.88 0.50 1.50 0.00 0.88 0.00 0.66 0.50 0.13 0.50 0.13	1.88 0.50 1.50 0.00 0.50 0.13 0.00 \$8.15 +7.0%	10.85 1.88 0.50 1.50 0.00 0.88 0.00 0.66 0.50 0.13 0.50 0.13 +3.5%	1.88 0.50 1.50 0.00 0.50 0.13 0.00 \$8.15 +7.0%	\$0.00	\$0.00	\$ - 10.76 1.88 0.50 1.50 0.00 0.88 0.00 0.66 0.50 0.13 0.13 0.00 \$16.94	1.88 0.50 1.50 0.00 0.13 0.00 \$7.62	\$ - 10.76 1.88 0.50 1.50 0.00 0.88 0.00 0.66 0.50 0.13 0.13 0.00 \$16.94	1.88 0.50 1.50 0.00 0.13 0.00 \$7.62
Society (cost of living increases permitted without referendum - approved spring 2006) Refugee Sponsorship Program Special Fund (Capital Fund) The Gargoyle Foster Parents Plan U.C. Review Campus Safety Association of College Program Unions - University College (refundable) Contact U.C. Charity Fund UC Follies Theatre Troupe (established by referenda 2013) U.C. WUSC Committee Student Aid Fund (through 2010-11; no continuation provision) TOTAL Change From Previous Year		\$0.00	10.85 1.88 0.50 1.50 0.00 0.88 0.00 0.66 0.50 0.13 0.50 0.13 0.50 0.13 0.50 0.13 0.50 0.59	1.88 0.50 1.50 0.00 0.50 0.13 0.00 \$8.15 +7.0%	10.85 1.88 0.50 1.50 0.00 0.88 0.00 0.66 0.50 0.13 0.50 0.13 +3.5% \$ 0.59	1.88 0.50 1.50 0.00 0.50 0.13 0.00 \$8.15 +7.0%		\$0.00	\$ - 10.76 1.88 0.50 1.50 0.00 0.88 0.00 0.66 0.50 0.13 0.13 0.00 \$16.94 +0.0% \$ -	1.88 0.50 1.50 0.00 0.13 0.00 \$7.62 +0.0%	\$ - 10.76 1.88 0.50 1.50 0.00 0.88 0.00 0.66 0.50 0.13 0.13 0.00 \$16.94 +0.0% \$ -	1.88 0.50 1.50 0.00 0.13 0.00 \$7.62 +0.0%
Society (cost of living increases permitted without referendum - approved spring 2006) Refugee Sponsorship Program Special Fund (Capital Fund) The Gargoyle Foster Parents Plan U.C. Review Campus Safety Association of College Program Unions - University College (refundable) Contact U.C. Charity Fund UC Follies Theatre Troupe (established by referenda 2013) U.C. WUSC Committee Student Aid Fund (through 2010-11; no continuation provision) TOTAL Change From Previous Year U of T Community Radio (CIUT-FM) - St. George Society	\$0.00 3.75 \$3.75	\$0.00	10.85 1.88 0.50 1.50 0.00 0.88 0.00 0.66 0.50 0.13 0.50 0.13 +3.5%	1.88 0.50 1.50 0.00 0.50 0.13 0.00 \$8.15 +7.0%	10.85 1.88 0.50 1.50 0.00 0.88 0.00 0.66 0.50 0.13 0.50 0.13 0.50 \$17.53 +3.5% \$0.59	1.88 0.50 1.50 0.00 0.50 0.13 0.00 \$8.15 +7.0%	\$0.00 3.75 \$3.75	\$0.00	\$ - 10.76 1.88 0.50 1.50 0.00 0.88 0.00 0.66 0.50 0.13 0.13 0.00 \$16.94 +0.0% \$ -	1.88 0.50 1.50 0.00 0.13 0.00 \$7.62 +0.0%	\$ - 10.76 1.88 0.50 1.50 0.00 0.88 0.00 0.66 0.50 0.13 0.13 0.00 \$16.94 +0.0%	1.88 0.50 1.50 0.00 0.13 0.00 \$7.62 +0.0%
Society (cost of living increases permitted without referendum - approved spring 2006) Refugee Sponsorship Program Special Fund (Capital Fund) The Gargoyle Foster Parents Plan U.C. Review Campus Safety Association of College Program Unions - University College (refundable) Contact U.C. Charity Fund UC Follies Theatre Troupe (established by referenda 2013) U.C. WUSC Committee Student Aid Fund (through 2010-11; no continuation provision) TOTAL Change From Previous Year	3.75 \$3.75 +0.0%		10.85 1.88 0.50 1.50 0.00 0.88 0.00 0.66 0.50 0.13 0.50 0.13 0.50 \$17.53 +3.5% \$0.59 3.75 \$3.75 +0.0%	1.88 0.50 1.50 0.00 0.50 0.13 0.00 \$8.15 +7.0% \$ 0.53	10.85 1.88 0.50 1.50 0.00 0.88 0.00 0.66 0.50 0.13 0.50 0.13 0.50 \$17.53 +3.5% \$0.59 3.75 +0.0%	1.88 0.50 1.50 0.00 0.50 0.13 0.00 \$8.15 +7.0% \$ 0.53	3.75 \$3.75 +0.0%		\$ - 10.76 1.88 0.50 1.50 0.00 0.88 0.00 0.66 0.50 0.13 0.13 0.00 \$16.94 +0.0% \$ - 3.75 \$3.75 +0.0%	1.88 0.50 1.50 0.00 0.00 \$7.62 +0.0%	\$ - 10.76 1.88 0.50 1.50 0.00 0.88 0.00 0.66 0.50 0.13 0.13 0.00 \$16.94 +0.0% \$ - 3.75 \$3.75 +0.0%	1.88 0.50 1.50 0.00 0.00 \$7.62 +0.0%
Society (cost of living increases permitted without referendum - approved spring 2006) Refugee Sponsorship Program Special Fund (Capital Fund) The Gargoyle Foster Parents Plan U.C. Review Campus Safety Association of College Program Unions - University College (refundable) Contact U.C. Charity Fund UC Follies Theatre Troupe (established by referenda 2013) U.C. WUSC Committee Student Aid Fund (through 2010-11; no continuation provision) TOTAL Change From Previous Year U of T Community Radio (CIUT-FM) - St. George Society TOTAL Change From Previous Year	3.75 \$3.75 +0.0% \$		10.85 1.88 0.50 1.50 0.00 0.88 0.00 0.66 0.50 0.13 0.50 0.13 0.50 \$17.53 +3.5% \$0.59 3.75 +0.0% \$	1.88 0.50 1.50 0.00 0.50 0.13 0.00 \$8.15 +7.0% \$ 0.53	10.85 1.88 0.50 1.50 0.00 0.88 0.00 0.66 0.50 0.13 0.50 0.13 0.50 0.13 **3.5% \$ 0.59 3.75 \$ \$ 3.75 +0.0%	1.88 0.50 1.50 0.00 0.50 0.13 0.00 \$8.15 +7.0% \$ 0.53	3.75 \$3.75 +0.0% \$ -		\$ - 10.76 1.88 0.50 1.50 0.00 0.88 0.00 0.66 0.50 0.13 0.13 0.00 \$16.94 +0.0% \$ - 3.75 \$3.75 +0.0% \$ -	1.88 0.50 1.50 0.00 0.00 \$7.62 +0.0%	\$ - 10.76 1.88 0.50 1.50 0.00 0.88 0.00 0.66 0.50 0.13 0.13 0.00 \$16.94 +0.0% \$ - 3.75 \$3.75 +0.0%	1.88 0.50 1.50 0.00 0.00 \$7.62 +0.0%
Society (cost of living increases permitted without referendum - approved spring 2006) Refugee Sponsorship Program Special Fund (Capital Fund) The Gargoyle Foster Parents Plan U.C. Review Campus Safety Association of College Program Unions - University College (refundable) Contact U.C. Charity Fund UC Follies Theatre Troupe (established by referenda 2013) U.C. WUSC Committee Student Aid Fund (through 2010-11; no continuation provision) TOTAL Change From Previous Year U of T Community Radio (CIUT-FM) - St. George Society TOTAL Change From Previous Year	3.75 \$3.75 +0.0% \$ -	\$0.00	10.85 1.88 0.50 1.50 0.00 0.88 0.00 0.66 0.50 0.13 0.50 0.13 0.50 \$17.53 +3.5% \$0.59 3.75 \$3.75 +0.0% \$	1.88 0.50 1.50 0.00 0.13 0.00 \$8.15 +7.0% \$ 0.53	10.85 1.88 0.50 1.50 0.00 0.88 0.00 0.66 0.50 0.13 0.50 0.13 0.50 0.13 **3.5% 0.59 3.75 \$3.75 +0.0% \$	1.88 0.50 1.50 0.00 0.50 0.13 0.00 \$8.15 +7.0% \$ 0.53	3.75 \$3.75 +0.0% \$ -	\$0.00	\$ - 10.76 1.88 0.50 1.50 0.00 0.88 0.00 0.66 0.50 0.13 0.00 \$16.94 +0.0% \$ - 3.75 \$3.75 +0.0%	1.88 0.50 1.50 0.00 0.00 \$7.62 +0.0% \$ -	\$ - 10.76 1.88 0.50 1.50 0.00 0.88 0.00 0.66 0.50 0.13 0.00 \$16.94 +0.0% \$ - 3.75 \$3.75 +0.0%	1.88 0.50 1.50 0.00 0.00 \$7.62 +0.0% \$ -
Society (cost of living increases permitted without referendum - approved spring 2006) Refugee Sponsorship Program Special Fund (Capital Fund) The Gargoyle Foster Parents Plan U.C. Review Campus Safety Association of College Program Unions - University College (refundable) Contact U.C. Charity Fund UC Follies Theatre Troupe (established by referenda 2013) U.C. WUSC Committee Student Aid Fund (through 2010-11; no continuation provision) TOTAL Change From Previous Year U of T Community Radio (CIUT-FM) - St. George Society TOTAL Change From Previous Year	3.75 \$3.75 +0.0% \$		10.85 1.88 0.50 1.50 0.00 0.88 0.00 0.66 0.50 0.13 0.50 0.13 0.50 \$17.53 +3.5% \$0.59 3.75 +0.0% \$	1.88 0.50 1.50 0.00 0.50 0.13 0.00 \$8.15 +7.0% \$ 0.53	10.85 1.88 0.50 1.50 0.00 0.88 0.00 0.66 0.50 0.13 0.50 0.13 0.50 0.13 **3.5% \$ 0.59 3.75 \$ \$ 3.75 +0.0%	1.88 0.50 1.50 0.00 0.50 0.13 0.00 \$8.15 +7.0% \$ 0.53	3.75 \$3.75 +0.0% \$ -		\$ - 10.76 1.88 0.50 1.50 0.00 0.88 0.00 0.66 0.50 0.13 0.13 0.00 \$16.94 +0.0% \$ - 3.75 \$3.75 +0.0% \$ -	1.88 0.50 1.50 0.00 0.00 \$7.62 +0.0%	\$ - 10.76 1.88 0.50 1.50 0.00 0.88 0.00 0.66 0.50 0.13 0.13 0.00 \$16.94 +0.0% \$ - 3.75 \$3.75 +0.0%	1.88 0.50 1.50 0.00 0.00 \$7.62 +0.0%
Society (cost of living increases permitted without referendum - approved spring 2006) Refugee Sponsorship Program Special Fund (Capital Fund) The Gargoyle Foster Parents Plan U.C. Review Campus Safety Association of College Program Unions - University College (refundable) Contact U.C. Charity Fund UC Follies Theatre Troupe (established by referenda 2013) U.C. WUSC Committee Student Aid Fund (through 2010-11; no continuation provision) TOTAL Change From Previous Year U of T Community Radio (ClUT-FM) - St. George Society TOTAL Change From Previous Year U of T Community Radio (ClUT-FM) - Mississauga Society TOTAL Change From Previous Year	3.75 \$3.75 +0.0% \$ -	\$0.00	10.85 1.88 0.50 1.50 0.00 0.88 0.00 0.66 0.50 0.13 0.50 0.13 0.50 \$17.53 +3.5% \$0.59 3.75 \$3.75 +0.0% \$	1.88 0.50 1.50 0.00 0.13 0.00 \$8.15 +7.0% \$ 0.53	10.85 1.88 0.50 1.50 0.00 0.88 0.00 0.66 0.50 0.13 0.50 0.13 0.50 0.13 +3.5% \$ 0.59 3.75 \$3.75 +0.0% \$ -	1.88 0.50 1.50 0.00 0.50 0.13 0.00 \$8.15 +7.0% \$ 0.53	3.75 \$3.75 +0.0% \$ -	\$0.00	\$ - 10.76 1.88 0.50 1.50 0.00 0.88 0.00 0.66 0.50 0.13 0.13 0.00 \$16.94 +0.0% \$ - 3.75 \$3.75 +0.0% \$ -	1.88 0.50 1.50 0.00 0.00 \$7.62 +0.0% \$ -	\$ - 10.76 1.88 0.50 1.50 0.00 0.88 0.00 0.66 0.50 0.13 0.13 0.00 \$16.94 +0.0% \$ - 3.75 \$3.75 +0.0% \$ -	1.88 0.50 1.50 0.00 0.00 \$7.62 +0.0% \$ -
Society (cost of living increases permitted without referendum - approved spring 2006) Refugee Sponsorship Program Special Fund (Capital Fund) The Gargoyle Foster Parents Plan U.C. Review Campus Safety Association of College Program Unions - University College (refundable) Contact U.C. Charity Fund UC Follies Theatre Troupe (established by referenda 2013) U.C. WUSC Committee Student Aid Fund (through 2010-11; no continuation provision) TOTAL Change From Previous Year U of T Community Radio (CIUT-FM) - St. George Society TOTAL Change From Previous Year U of T Community Radio (CIUT-FM) - Mississauga Society TOTAL	3.75 \$3.75 +0.0% \$ - 0.50 \$0.50 +0.0%	\$0.00	10.85 1.88 0.50 1.50 0.00 0.88 0.00 0.66 0.50 0.13 0.50 0.13 0.50 \$17.53 +3.5% \$0.59 3.75 \$3.75 +0.0% \$	1.88 0.50 1.50 0.00 0.13 0.00 \$8.15 +7.0% \$ 0.53	10.85 1.88 0.50 1.50 0.00 0.88 0.00 0.66 0.50 0.13 0.50 0.13 0.50 0.13 +3.5% \$ 0.59 3.75 \$3.75 +0.0% \$ 0.50 \$0.50 +0.0%	1.88 0.50 1.50 0.00 0.50 0.13 0.00 \$8.15 +7.0% \$ 0.53	3.75 \$3.75 +0.0% \$ - 0.50 \$0.50 +0.0% \$ -	\$0.00	\$ - 10.76 1.88 0.50 1.50 0.00 0.88 0.00 0.66 0.50 0.13 0.13 0.00 \$16.94 +0.0% \$ - 3.75 \$3.75 +0.0% \$ - 0.50 \$0.50 +0.0%	1.88 0.50 1.50 0.00 0.00 \$7.62 +0.0% \$ -	\$ - 10.76 1.88 0.50 1.50 0.00 0.88 0.00 0.66 0.50 0.13 0.13 0.00 \$16.94 +0.0% \$ - 3.75 \$3.75 +0.0% \$ - 0.50 \$0.50 +0.0%	1.88 0.50 1.50 0.00 0.00 \$7.62 +0.0% \$ -
Society (cost of living increases permitted without referendum - approved spring 2006) Refugee Sponsorship Program Special Fund (Capital Fund) The Gargoyle Foster Parents Plan U.C. Review Campus Safety Association of College Program Unions - University College (refundable) Contact U.C. Charity Fund UC Follies Theatre Troupe (established by referenda 2013) U.C. WUSC Committee Student Aid Fund (through 2010-11; no continuation provision) TOTAL Change From Previous Year U of T Community Radio (CIUT-FM) - St. George Society TOTAL Change From Previous Year U of T Community Radio (CIUT-FM) - Mississauga Society TOTAL Change From Previous Year	3.75 \$3.75 +0.0% \$ - 0.50 \$0.50 +0.0% \$ -	\$0.00	10.85 1.88 0.50 1.50 0.00 0.88 0.00 0.66 0.50 0.13 0.50 0.13 0.50 \$17.53 +3.5% \$0.59 3.75 +0.0% \$- 0.50 \$0.50 \$0.50 \$0.50 \$0.50	1.88 0.50 1.50 0.00 0.50 0.13 0.00 \$8.15 +7.0% \$ 0.53 \$0.00	10.85 1.88 0.50 1.50 0.00 0.88 0.00 0.66 0.50 0.13 0.50 0.13 0.50 0.13 +3.5% \$ 0.59 3.75 \$3.75 +0.0% \$ - 0.50 \$0.50 \$0.50 \$0.50 \$0.50 \$0.50 \$0.50	1.88 0.50 1.50 0.00 0.50 0.13 0.00 \$8.15 +7.0% \$ 0.53 \$0.00	3.75 \$3.75 +0.0% \$ - 0.50 \$0.50 +0.0% \$ -	\$0.00	\$ - 10.76 1.88 0.50 1.50 0.00 0.88 0.00 0.66 0.50 0.13 0.13 0.00 \$16.94 +0.0% \$ - 3.75 \$3.75 +0.0% \$ - 0.50 \$0.50 +0.0% \$ -	1.88 0.50 1.50 0.00 0.00 \$7.62 +0.0% \$ -	\$ - 10.76 1.88 0.50 1.50 0.00 0.88 0.00 0.66 0.50 0.13 0.13 0.00 \$16.94 +0.0% \$ - 3.75 \$3.75 +0.0% \$ - 0.50 \$0.50 \$0.50 \$0.50 \$0.50	1.88 0.50 1.50 0.00 0.00 \$7.62 +0.0% \$ -
Society (cost of living increases permitted without referendum - approved spring 2006) Refugee Sponsorship Program Special Fund (Capital Fund) The Gargoyle Foster Parents Plan U.C. Review Campus Safety Association of College Program Unions - University College (refundable) Contact U.C. Charity Fund UC Follies Theatre Troupe (established by referenda 2013) U.C. WUSC Committee Student Aid Fund (through 2010-11; no continuation provision) TOTAL Change From Previous Year U of T Community Radio (CIUT-FM) - St. George Society TOTAL Change From Previous Year U of T Community Radio (CIUT-FM) - Mississauga Society TOTAL Change From Previous Year	3.75 \$3.75 +0.0% \$ - 0.50 \$0.50 +0.0% \$ -	\$0.00	10.85 1.88 0.50 1.50 0.00 0.88 0.00 0.66 0.50 0.13 0.50 0.13 0.50 \$17.53 +3.5% \$0.59 3.75 +0.0% \$- 0.50 \$0.50 +0.0% \$-	1.88 0.50 1.50 0.00 0.50 0.13 0.00 \$8.15 +7.0% \$ 0.53 \$0.00	10.85 1.88 0.50 1.50 0.00 0.88 0.00 0.66 0.50 0.13 0.50 0.13 0.50 0.13 +3.5% 0.59 3.75 \$3.75 +0.0% \$ - 0.50 \$0.50 0.50	1.88 0.50 1.50 0.00 0.50 0.13 0.00 \$8.15 +7.0% \$ 0.53 \$0.00	3.75 \$3.75 +0.0% \$ - 0.50 \$0.50 +0.0% \$ -	\$0.00	\$ - 10.76 1.88 0.50 1.50 0.00 0.88 0.00 0.66 0.50 0.13 0.13 0.13 0.00 \$16.94 +0.0% \$ - 3.75 \$3.75 +0.0% \$ - 0.50 \$0.50 -0.50	1.88 0.50 1.50 0.00 0.00 \$7.62 +0.0% \$ -	\$ - 10.76 1.88 0.50 1.50 0.00 0.88 0.00 0.66 0.50 0.13 0.13 0.00 \$16.94 +0.0% \$ - 3.75 \$3.75 +0.0% \$ - 0.50 \$0.50 -0.50	1.88 0.50 1.50 0.00 0.00 \$7.62 +0.0% \$ -

Compulsory Non-Academic Incidental Fees

Student Societies	Summ	er 2013	Fall	2013	Winter	2014	Summ	er 2012	Fall	2012	Winte	er 2013
	Full-time	Part-time										
Varsity Publications Inc.												
Society (cost of living increases permitted without referendum -												
approved spring 2007)	1.36		1.87		1.87		1.33		1.36		1.36	
TOTAL	\$1.36	\$0.00	\$1.87	\$0.00	\$1.87	\$0.00	\$1.33	\$0.00	\$1.36	\$0.00	\$1.36	\$0.00
Change From Previous Year	+2.3%		+37.5%		+37.5%)	+3.1%		+2.3%		+2.3%	
	\$ 0.03		\$ 0.51		\$ 0.51		\$ 0.04		\$ 0.03		\$ 0.03	
VIBE - Radio Erindale												
Society	2.00		2.00		2.00		2.00		2.00		2.00	
TOTAL	\$2.00	\$0.00	\$2.00	\$0.00	\$2.00	\$0.00	\$2.00	\$0.00	\$2.00	\$0.00	\$2.00	\$0.00
Change From Previous Year	+0.0%		+0.0%		+0.0%)	+0.0%		+0.0%		+0.0%	
	\$ -		\$ -		\$ -		\$ -		\$ -		\$ -	
Woodsworth College Students' Association												
Society	15.00	15.00	7.50	7.50	7.50	7.50	15.00	15.00	7.50	7.50	7.50	7.50
TOTAL	\$15.00	\$15.00	\$7.50	\$7.50	\$7.50	\$7.50	\$15.00	\$15.00	\$7.50	\$7.50	\$7.50	\$7.50
Change From Previous Year	+0.0%	+0.0%	+0.0%	+0.0%	+0.0%	+0.0%	+0.0%	+0.0%	+0.0%	+0.0%	+0.0%	+0.0%
, and the second se	\$ -	\$ -	\$ -	\$ -	\$ -	\$ -	\$ -	\$ -	\$ -	\$ -	\$ -	\$ -

Notes:

- Applied Science & Engineering (APSC) students engaged in the Professional Experience Year (PEY)
 program are charged the part-time student fee.
 Upon Request of the Association of Erindale Part-time Undergraduate Students (EPUS), the EPUS Mississauga Transit U-Pass fee (\$71.60 per session)
 has been suspended for the Fall 2012 and Winter 2013 sessions.

Residence Councils	Summer 2013	Fall 2013	Winter 2014	Summer 2012	Fall 2012	Winter 2013
89 Chestnut Residence Council						
Society (cost of living increases permitted without referendum -						
approved spring 2004)		9.47	9.47		9.47	9.47
TOTAL	\$0.00	\$9.47	\$9.47	\$0.00	\$9.47	\$9.47
Change From Previous Year		+0.0%	+0.0%	·	+0.0%	+0.0%
5 to		+0.00	+0.00		+0.00	+0.00
Innis Residence Council						
Society		30.00	30.00		20.00	20.00
TOTAL	\$0.00	\$30.00	\$30.00	\$0.00	\$20.00	\$20.00
Change From Previous Year		+50.0%	+50.0%		+0.0%	+0.0%
		+10.00	+10.00		+0.00	+0.00
Graduate House Council						
Society (annual fee is pro-rated by term of residency)	11.68	11.68	11.68	11.68	11.68	11.68
TOTAL	\$11.68	\$11.68	\$11.68	\$11.68	\$11.68	\$11.68
Change From Previous Year	+0.0%	+0.0%	+0.0%	+0.0%	+0.0%	+0.0%
	+0.00	+0.00	+0.00	+0.00	+0.00	+0.00
U of T at Mississauga Residence Council						
Society		10.00	10.00		10.00	10.00
TOTAL	\$0.00	\$10.00	\$10.00	\$0.00	\$10.00	\$10.00
Change From Previous Year		+0.0%	+0.0%		+0.0%	+0.0%
		+0.00	+0.00		+0.00	+0.00
New College Residence Council						
Society		10.00	10.00		10.00	10.00
TOTAL	\$0.00	\$10.00	\$10.00	\$0.00	\$10.00	\$10.00
Change From Previous Year		+0.0%	+0.0%		+0.0%	+0.0%
		+0.00	+0.00		+0.00	+0.00
U of T at Scarborough Student Residence Council						
Society		15.00	15.00		15.00	15.00
TOTAL	\$0.00	\$15.00	\$15.00	\$0.00	\$15.00	\$15.00
Change From Previous Year		+0.0%	+0.0%		+0.0%	+0.0%
		+0.00	+0.00		+0.00	+0.00
University College Residence Council						
Society		7.50	7.50		7.50	7.50
TOTAL	\$0.00	\$7.50	\$7.50	\$0.00	\$7.50	\$7.50
Change From Previous Year		+0.0%	+0.0%		+0.0%	+0.0%
		+0.00	+0.00		+0.00	+0.00
Woodsworth College Residence Council		T				
Society		10.00	10.00		10.00	10.00
TOTAL	\$0.00	\$10.00	\$10.00	\$0.00	\$10.00	\$10.00
Change From Previous Year		+0.0%	+0.0%		+0.0%	+0.0%
		+0.00	+0.00		+0.00	+0.00

Campus Services Fees	Summ	er 2013	Fall	2013	Winte	r 2014	Summe	er 2012	Fall 2012		Winte	r 2013
						Part-time				-	Full-time	
St. George Campus - St. George-Registered Undergraduate and												
Athletics & Recreation	154.83	30.97	154.83	30.97	154.83	30.97	150.01	30.00	150.01	30.00	150.01	30.0
Hart House	79.39	15.89	79.39	15.89	79.39	15.89	75.43	15.10	75.43	15.10	75.43	15.1
Student Life Programs and Services	133.14	26.63	133.14	26.63	133.14	26.63	126.82	25.36	126.82	25.36	126.82	25.3
TOTAL	\$367.36	\$73.49	\$367.36	\$73.49	\$367.36	\$73.49	\$352.26	\$70.46	\$352.26	\$70.46	\$352.26	\$70.4
Change From Previous Year	+4.3%	+4.3%	+4.3%	+4.3%	+4.3%	+4.3%	+6.4%	+6.4%	+6.4%	+6.4%		+6.4
g	+15.10	+3.03	+15.10	+3.03	+15.10	+3.03	+21.25	+4.24	+21.25	+4.24	+21.25	+4.2
University of Toronto Mississauga - UTM-Registered Undergrad	uate Stude	ents										
Physical Education and Athletics	164.20	32.84	164.20	32.84	164.20	32.84	160.21	32.04	160.21	32.04	160.21	32.0
Athletics & Recreation	17.96	3.59	17.96	3.59	17.96	3.59	17.40	3.48	17.40	3.48	17.40	3.4
Hart House	2.44	0.49	2.44	0.49	2.44	0.49	2.32	0.47	2.32	0.47	2.32	0.4
Health Service Fee	33.01	6.60	33.01	6.60	33.01	6.60	28.67	5.73	28.67	5.73	28.67	5.7
Student Services Fee	139.26	28.05	139.26	28.05	139.26	28.05	133.70	26.74	133.70	26.74	133.70	26.7
TOTAL	\$356.87	\$71.57	\$356.87	\$71.57	\$356.87	\$71.57	\$342.30	\$68.46	\$342.30	\$68.46	\$342.30	\$68.4
Change From Previous Year	+4.3%	+4.5%	+4.3%	+4.5%	+4.3%	+4.5%	+1.1%	+1.1%	+1.1%	+1.1%		+1.1
.	+14.57	+3.11	+14.57	+3.11	+14.57	+3.11	+3.83	+0.76	+3.83	+0.76	+3.83	+0.7
University of Toronto Mississauga - UTM-Affiliated Graduate St	udents											
Physical Education and Athletics	164.20	32.84	164.20	32.84	164.20	32.84	160.21	32.04	160.21	32.04	160.21	32.0
Athletics & Recreation	17.96	3.59	17.96	3.59	17.96	3.59	17.40	3.48	17.40	3.48	17.40	3.4
Hart House	2.44	0.49	2.44	0.49	2.44	0.49	2.32	0.47	2.32	0.47	2.32	0.4
Health Service Fee	33.01	6.60	33.01	6.60	33.01	6.60	28.67	5.73	28.67	5.73	28.67	5.7
Student Services Fee	127.27	24.18	127.27	24.18	127.27	24.18	120.90	24.18	120.90	24.18	120.90	24.1
Summer Shuttle Services	0.00	0.00	4.66	0.89	4.66	0.89	0.00	0.00	4.45	0.89	4.45	0.8
Mississauga Transit U-Pass (See Note 1)	0.00	0.00	78.12	0.00	78.12	0.00	0.00	0.00	72.10	0.00	72.10	0.0
Mississauga Transit Summer U-Pass (See Note 1)	0.00	0.00	48.53	0.00	48.53	0.00	0.00	0.00	47.58	0.00	47.58	0.0
TOTAL	\$344.88	\$67.70	\$476.19	\$68.59	\$476.19	\$68.59	\$329.50	\$65.90	\$453.63	\$66.79	\$453.63	\$66.79
Change From Previous Year	+4.7%	+2.7%	+5.0%	+2.7%	+5.0%	+2.7%	+1.2%	+1.2%	+14.7%	+1.2%		+1.2
	+15.38	+1.80	+22.56	+1.80	+22.56	+1.80	+3.80	+0.76	+57.99	+0.81	+57.99	+0.8
University of Toronto Mississauga - UTM-Affiliated Undergradu												
Physical Education and Athletics	164.20	32.84	164.20	32.84	164.20	32.84	160.21	32.04	160.21	32.04	160.21	32.04
Athletics & Recreation	17.40	3.48	17.40	3.48	17.40	3.48	17.40	3.48	17.40	3.48	17.40	3.4
Hart House	2.32	0.47	2.32	0.47	2.32	0.47	2.32	0.47	2.32	0.47	2.32	0.4
Health Service Fee	33.01	6.60	33.01	6.60	33.01	6.60	28.67	5.73	28.67	5.73	28.67	5.7
Student Services Fee	139.26	28.05	139.26	28.05	139.26	28.05	133.70	26.74	133.70	26.74	133.70	26.7
Summer Shuttle Services	0.00	0.00	4.66	0.89	4.66	0.89	0.00	0.00	4.45	0.89	4.45	0.89
TOTAL	\$356.19	\$71.44	\$360.85	\$72.33	\$360.85	\$72.33	\$342.30	\$68.46	\$346.75	\$69.35	\$346.75	\$69.3
Change From Previous Year	+4.1%	+4.4%	+4.1%	+4.3%	+4.1%	+4.3%						
University of Tennets Openhancenhall ITOO Desirters della desarra	+13.89	+2.98	+14.10	+2.98	+14.10	+2.98						
University of Toronto Scarborough - UTSC-Registered Undergra	_	1	116.00	22.20	116.00	22.20	112.07	22.61	112.07	22.64	112.07	22.6
Physical Education & Athletics (UTSC)	116.00	23.20	116.00	23.20	116.00	23.20	113.07	22.61	113.07	22.61	113.07	22.6
Athletics & Recreation	17.96	3.59	17.96	3.59	17.96	3.59	17.40	3.48	17.40	3.48	17.40	3.4
Hart House	2.44	0.49	2.44	0.49	2.44	0.49	2.32	0.47	2.32	0.47	2.32	0.4
Health & Wellness Fee	57.85	11.57	57.85	11.57	57.85	11.57	56.37	11.27	56.37	11.27	56.37	11.2
Student Services Fee	157.77	31.55 \$70.40	157.77 \$352.02	31.55 \$70.40	157.77 \$352.02	31.55 \$70.40	155.33 \$344.49	31.07	155.33	31.07 \$68.90	155.33 \$344.49	31.0°
TOTAL Change From Browings Voor	\$352.02 +2.2%	\$70.40 +2.2%		\$70.40 +2.2%			+3.9%	\$68.90 +3.9%	\$344.49 +3.9%	+3.9%		+3.9
Change From Previous Year	+2.2% +7.53	+2.2%	+2.2% +7.53	+2.2% +1.50		+2.2% +1.50	+3.9%	+3.9% +2.56	+3.9%	+3.9%	+3.9%	+3.9
University of Toronto Scarborough - UTSC-Affiliated Graduate S		±1.JU	+1.55	±1.JU	±1.JJ	+1.50	112.04	±∠.JU	112.04	∓∠.JU	112.04	+∠.3
Physical Education & Athletics (UTSC)	116.00	23.20	116.00	23.20	116.00	23.20	113.07	22.61	113.07	22.61	113.07	22.6
• ,	17.96	3.59	17.96	3.59	17.96	3.59	17.40	3.48	17.40	3.48	17.40	3.4
Athletics & Recreation	2.44		2.44	0.49		0.49	2.32		2.32	0.47	2.32	
Hart House		0.49			2.44			0.47				0.4
Health & Wellness Fee	57.85	11.57	57.85	11.57	57.85	11.57	56.37	11.27	56.37	11.27	56.37	11.2
Student Services Fee	157.77	31.55	157.77	31.55	157.77	31.55	155.33	31.07	155.33	31.07	155.33	31.0
TOTAL	\$352.02	\$70.40	\$352.02	\$70.40		\$70.40	\$344.49	\$68.90	\$344.49	\$68.90	\$344.49	\$68.9
Change From Previous Year	+2.2%			+2.2%			+3.9%	+3.9%	+3.9%	+3.9%		+3.9
	+7.53	+1.50	+7.53	+1.50	+7.53	+1.50	+12.84	+2.56	+12.84	+2.56	+12.84	+2.5
St. George Campus Divisional Services Fees		er 2013		2013		r 2014		er 2012	Fall		Winte	
	Full-time	Part-time	I Full-time	Part-time	I Full-time	Part-time	Full-time	Part-time	Full-time	Part-time	Full-time	Part-tim

	Full-time	Part-time										
Innis College												
Innis College Student Services Fee	\$7.50	\$2.25	\$7.50	\$2.25	\$7.50	\$2.25	\$7.50	\$2.25	\$7.50	\$2.25	\$7.50	\$2.25
Change From Previous Year	+0.0%	+0.0%	+0.0%	+0.0%	+0.0%	+0.0%	+0.0%	+0.0%	+0.0%	+0.0%	+0.0%	+0.0%
	+0.00	+0.00	+0.00	+0.00	+0.00	+0.00	+0.00	+0.00	+0.00	+0.00	+0.00	+0.00

Notes

¹ The Mississauga Transit U-Pass fee is not charged to MMPA students.

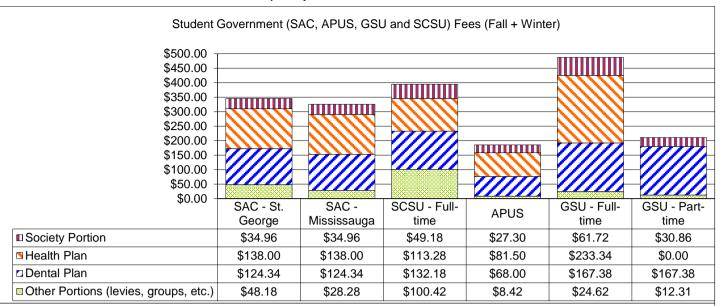
Schedule 3: Federated Colleges Student Society Fees

Student Societies (Federated Colleges)	Summe	er 2013	Fall	2013	Winte	r 2014	Summe	r 2012	Fall 2012		Winter 201	
oranom occionos (i cacianoa conogos)							Full-time					
St. Michael's College Student Union												
Society	_	-	14.00	10.50	14.00	10.50	_	_	14.00	10.50	14.00	10.5
TOTAL	\$0.00	\$0.00	\$14.00	\$10.50	\$14.00	\$10.50	\$0.00	\$0.00	\$14.00	\$10.50	\$14.00	\$10.5
Change From Previous Year	V 0.00	40.00	+0.0%	+0.0%	+0.0%	+0.0%	Ţ0.00	V 0.00	+0.0%	+0.0%		-
Change From Frevious Fear			\$ -	\$ -	\$ -	\$ -			\$ -	\$ -	\$ -	\$ -
The Mike												
Society	_		2.60	1.50	2.60	1.50	_		2.60	1.50	2.60	1.5
TOTAL	\$0.00	\$0.00	\$2.60	\$1.50	\$2.60	\$1.50	\$0.00	\$0.00	\$2.60	\$1.50	\$2.60	\$1.5
Change From Previous Year			+0.0%	+0.0%	+0.0%	+0.0%			+0.0%	+0.0%		
Frinity Callege Meetings			\$ -	\$ -	\$ -	\$ -			\$ -	\$ -	\$ -	\$ -
Frinity College Meetings			0.00	0.00	0.00	0.00			0.00	8.90	8.90	8.9
Trinity College Meeting	_	_	8.28	8.28	8.28	8.28 3.00	-	_	8.90 3.00	3.00	3.00	3.0
Athletic Associations	_	_	3.00	3.00	3.00		-	_				
Literary Institute	_	_	3.25	3.25	3.25	3.25	-	_	3.25	3.25	3.25	3.2
Dramatic Society	_	_	3.50	3.50	3.50	3.50	-	_	3.25	3.25	3.25	3.2
Non-Resident Affairs Committee	_	_	3.50	3.50	3.50	3.50	-	_	3.50	3.50	3.50	3.5
Year Fee	_	_	0.00	0.00	0.00	0.00	_	_	0.00	0.00	0.00	0.0
Yearbook	_	_	2.50	2.50	2.50	2.50	-	_	1.50	1.50	1.50	1.
Salterrae	_	_	1.38	1.38	1.38	1.38	_	_	2.50	2.50	2.50	2.
Trinity Review	_	-	2.25	2.25	2.25	2.25	_	_	2.25	2.25	2.25	2.:
Sponsored Refugee Scholarship	_	_	5.50	5.50	5.50	5.50	-	_	5.50	5.50	5.50	5.
Outreach	_	-	0.00	0.00	0.00	0.00	-	_	0.00	0.00	0.00	0.
Volunteer Society	_	_	0.75	0.75	0.75	0.75	-	_	0.75	0.75	0.75	0.
Heads Tuition Levy	_	_	2.45	2.45	2.45	2.45	_	-	2.45	2.45	2.45	2.4
TCM Travel Funding	_	_	1.35	1.35	1.35	1.35	_	-	1.35	1.35	1.35	1.3
Trinity Environment Club	_	_	0.37	0.37	0.37	0.37	_	-	0.00	0.00	0.00	0.0
Rainbow Trin	_	_	0.50	0.50	0.50	0.50	_	_	0.50	0.50	0.50	0.5
Backfield Maintenance	_	_	0.70	0.70	0.70	0.70	_	_	0.70	0.70	0.70	0.7
Capital Fund		-	5.00	5.00	5.00	5.00	_	_	5.00	5.00	5.00	5.0
TOTAL	\$0.00	\$0.00	\$44.28	\$44.28	\$44.28	\$44.28	\$0.00	\$0.00	\$44.40	\$44.40	\$44.40	\$44.4
Change From Previous Year			-0.3%	-0.3%	-0.3%	-0.3%			+1.8%	+1.8%		
/ictoria University Students' Administrative Council			\$ (0.12)	\$ (0.12)	\$ (0.12)	\$ (0.12)			\$ 0.77	\$ 0.77	\$ 0.77	\$ 0.7
VUSAC and Club Funding	_	_	26.12	14.10	26.13	14.10	_	_	10.37	5.91	10.38	5.9
		_	3.00	1.66	3.00	1.67	_	_	3.00	1.66	3.00	1.0
Victoria College Athletics Society	_	_	2.75	0.60	2.75	0.60		_	2.75	0.60	2.75	0.0
The Strand	_	_					-	_				
The Cat's Eye Pub	_	_	2.00	1.00	2.00	1.00	-	_	2.00	1.00	2.00 0.88	1.0
Yearbook	_	_	0.87	0.50	0.88 1.75	0.50	_	_	0.87	0.50	1.75	0.5
Refugee Sponsorship Program	_	_	1.75	1.75		1.75	-	_	1.75	1.75		1.7
Acta Victoriana Literary Journal	_	_	1.38	0.75	1.37	0.75	-	_	1.38	0.75	1.37	0.7
Victoria College Drama Society	_	_	1.50	0.75	1.50	0.75	_	_	1.50	0.75	1.50	0.7
Caffiends	_	_	0.13	0.13	0.12	0.12	-	_	0.13	0.13	0.12	0.1
Vic Pride	_	_	0.13	0.05	0.12	0.05	_	_	0.13	0.05	0.12	0.0
VUSAC Special Projects Levy	-	-	5.00	2.50	5.00	2.50	- 00	- 00	5.00	2.50	5.00	2.5
TOTAL	\$0.00	\$0.00	\$44.63	\$23.79	\$44.62	\$23.79	\$0.00	\$0.00	\$28.88	\$15.60	\$28.87	\$15.6
Change From Previous Year			+54.5%	+52.5%	+54.6%	+52.5%			+0.0%			
			\$ 15.75	\$ 8.19	\$ 15.75	\$ 8.19			\$ -	\$ -	\$ -	\$ -

Schedule 4: Federated Colleges Services Fees

Campus Services Fees (Federated Colleges)		er 2013		2013		r 2014		er 2012		2012	Winter 2013	
	Full-time	Part-time	Full-time	Part-time								
St. Michael's College												
College Fee	_	_	97.50	48.75	97.50	48.75	_	_	97.50	48.75	97.50	48.75
Campaign Fund	_	-	15.00	15.00	15.00	15.00	_	_	15.00	15.00	15.00	15.00
TOTAL	\$0.00	\$0.00	\$112.50	\$63.75	\$112.50	\$63.75	\$0.00	\$0.00	\$112.50	\$63.75	\$112.50	\$63.75
Change From Previous Year			+0.0%	+0.0%	+0.0%	+0.0%			+0.0%	+0.0%	+0.0%	+0.0%
			\$ -	\$ -	\$ -	\$ -			\$ -	\$ -	\$ -	\$ -
Trinity College												
Trinity College Fee	_	_	147.00	73.50	147.00	73.50	_	_	144.00	72.00	144.00	72.00
TOTAL	\$0.00	\$0.00	\$147.00	\$73.50	\$147.00	\$73.50	\$0.00	\$0.00	\$144.00	\$72.00	\$144.00	\$72.00
Change From Previous Year			+2.1%						+2.1%			-
			\$ 3.00	\$ 1.50	\$ 3.00	\$ 1.50			\$ 3.00	\$ 1.50	\$ 3.00	\$ 1.50
Victoria College (all students except first year students)												
Student Services Fee	_	_	82.50	41.25	82.50	41.25	_	_	48.44	24.22	48.44	24.22
Student Centre	_	_	100.00	50.00	100.00	50.00	_	_	100.00	50.00	100.00	50.00
Victoria Commuter Package	_	_	13.39	6.70	13.39	6.70	_	_	12.50	6.25	12.50	6.25
TOTAL	\$0.00	\$0.00	\$195.89	\$97.95	\$195.89	\$97.95	\$0.00	\$0.00	\$160.94	\$80.47	\$160.94	\$80.47
Change From Previous Year			+21.7%	+21.7%	+21.7%	+21.7%			+47.6%			
			\$ 34.95	\$ 17.48	\$ 34.95	\$ 17.48			\$ 51.87	\$ 25.93	\$ 51.87	\$ 25.93
Victoria College (first year students)												
Orientation Fee			58.24	29.12	58.24	29.12			52.00	26.00	52.00	26.00
Student Services Fee	_	_	82.50	41.25	82.50	41.25	_	_	48.44	24.22	48.44	24.22
Student Centre	_	_	100.00	50.00	100.00	50.00	_	_	100.00	50.00	100.00	50.00
Victoria Commuter Package	_	-	13.39	6.70	13.39	6.70	_	_	13.00	7.50	13.00	7.50
TOTAL	\$0.00	\$0.00	\$240.74	\$120.37	\$240.74	\$120.37	\$0.00	\$0.00	\$200.44	\$100.22	\$200.44	
Change From Previous Year			+20.1%	+20.1%	+20.1%	+20.1%			+36.8%	+107.5%	+36.8%	+107.59
			\$ 40.30	\$ 20.15	\$ 40.30	\$ 20.15			\$ 53.87	\$ 51.93	\$ 53.87	\$ 51.93

Compulsory Non-Academic Incidental Fees



Changes in SAC, APUS, GSU and SCSU Fees (Fall + Winter)

Note: The SCSU (Full-time) amounts include the SAC (Scarborough) fee prior to Fall 2004.

