

UTM Enrolment Update

Presented by:

Renu Kanga Fonseca

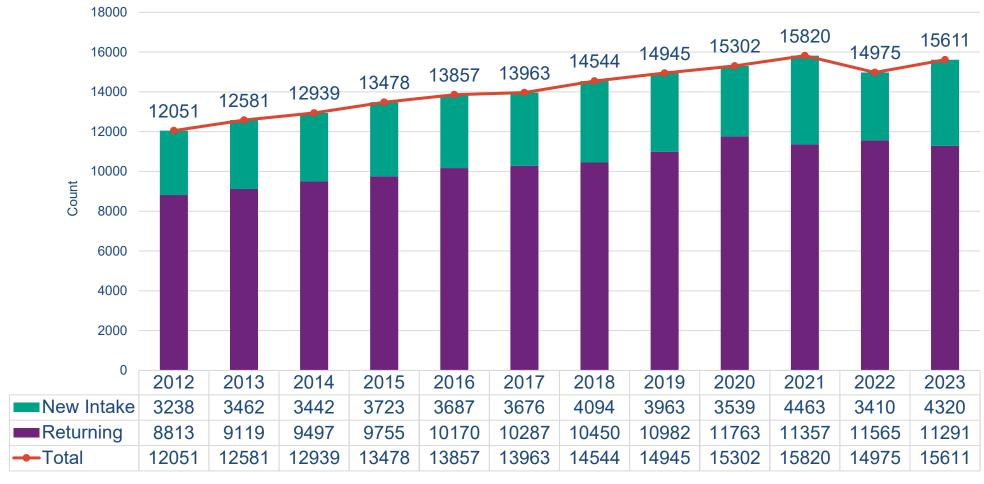
Registrar & Assistant Dean, Enrolment Management

UTM Campus Council, January 2024



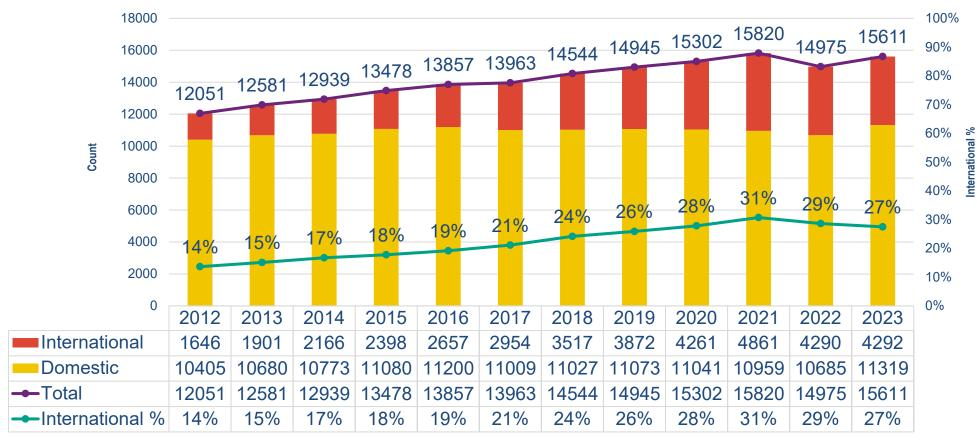


2012-2023 Total Headcount



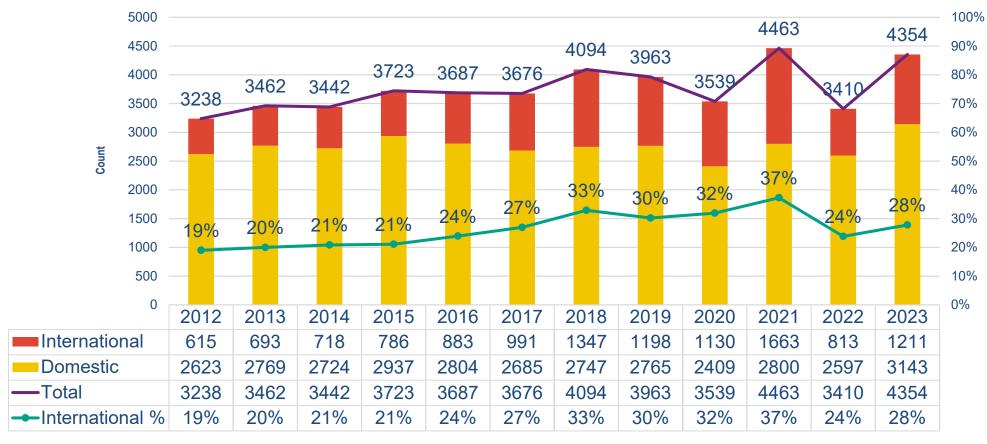


2012-2023 Total Headcount Domestic & International by Legal Status



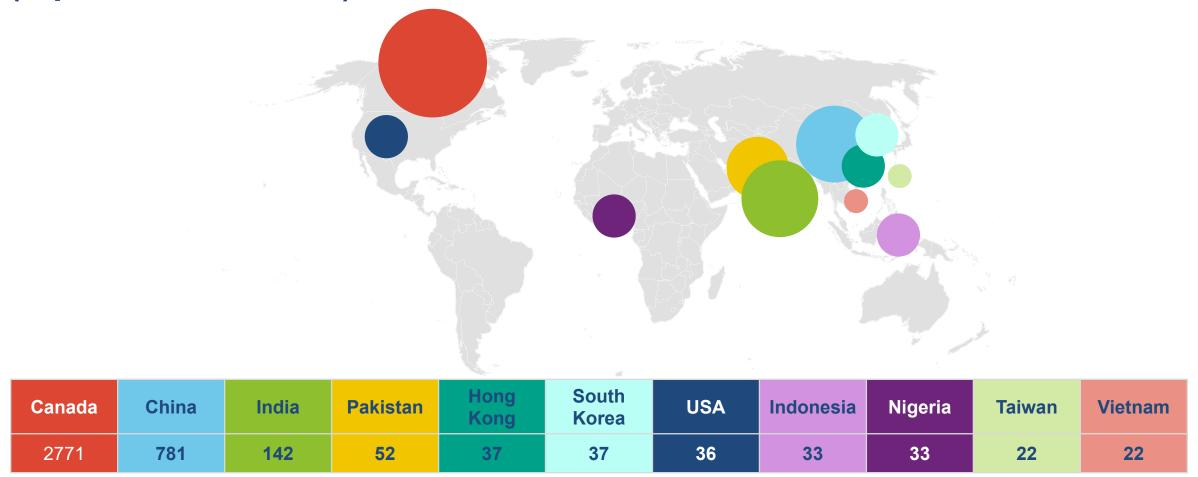


2012-2023 Total New Intake Domestic & International by Legal Status



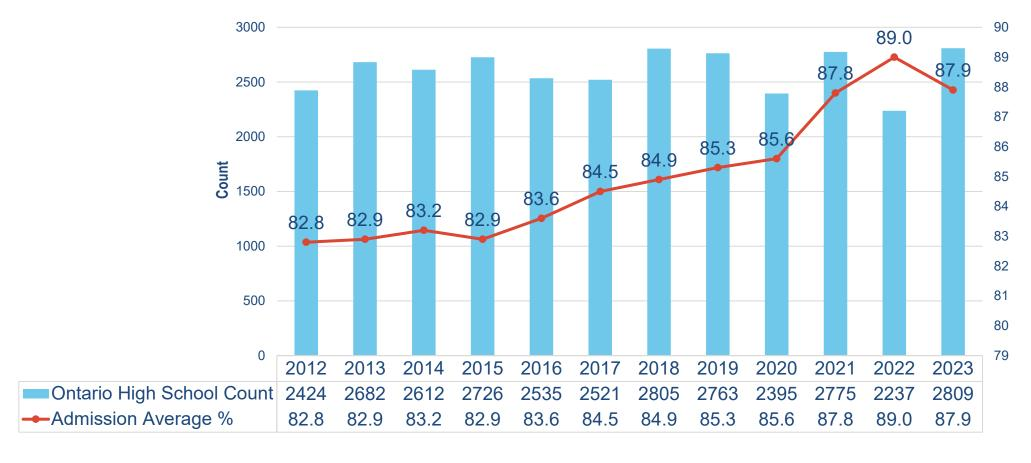


2023 New Intake by Country of Citizenship (top 10 after Canada)



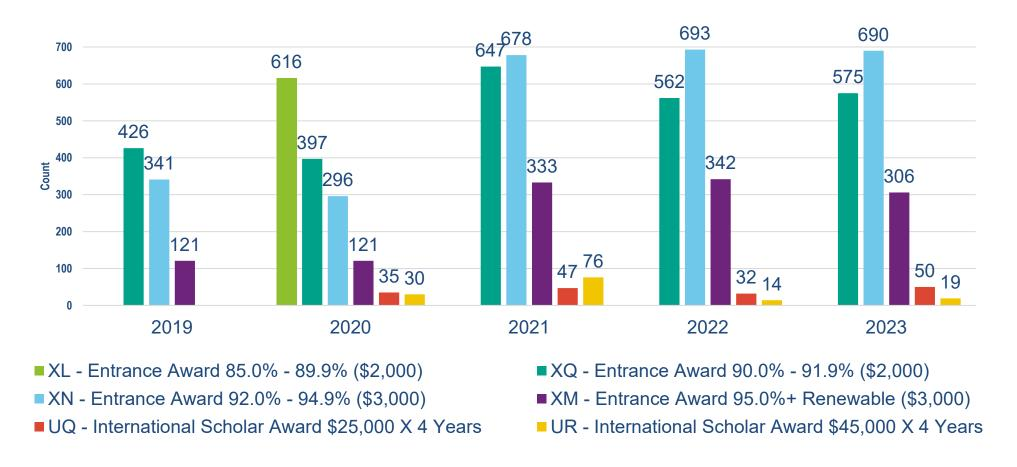


2012-2023 New Intake Ontario High School Admission Average



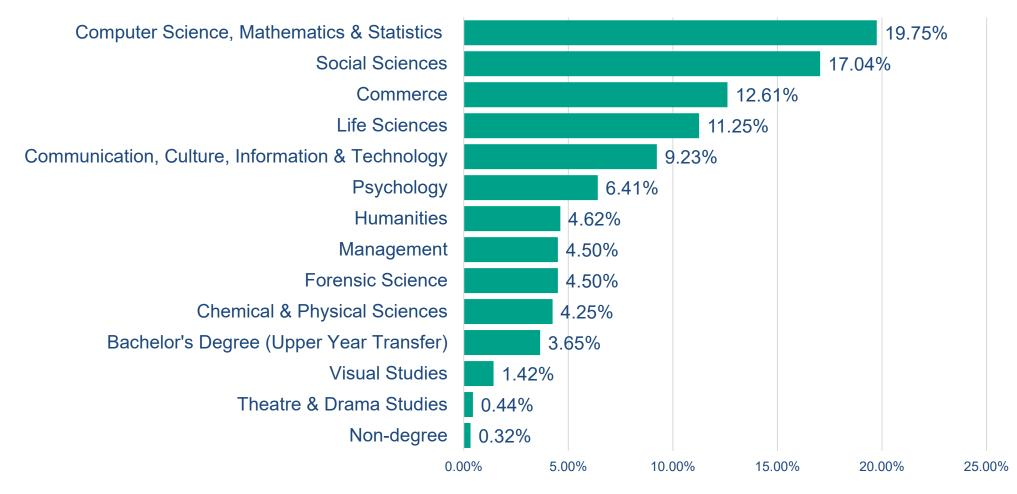


2019-2023 New Intake Entrance Award Recipients



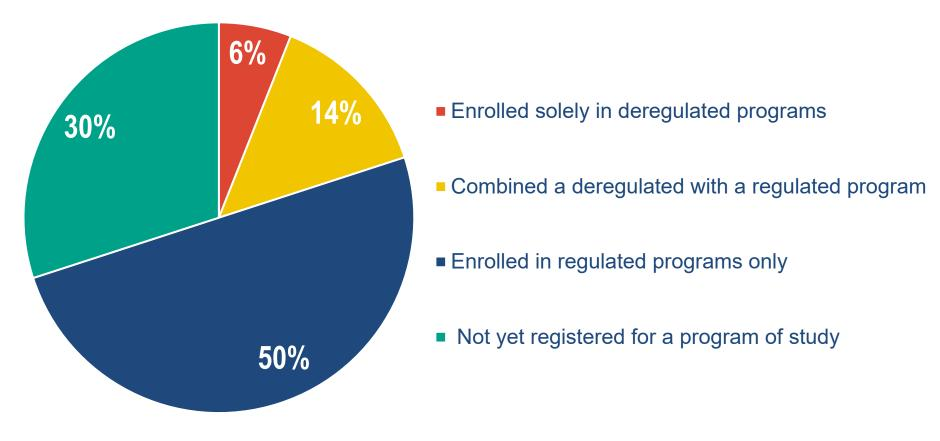


2023 New Intake by Admission Category



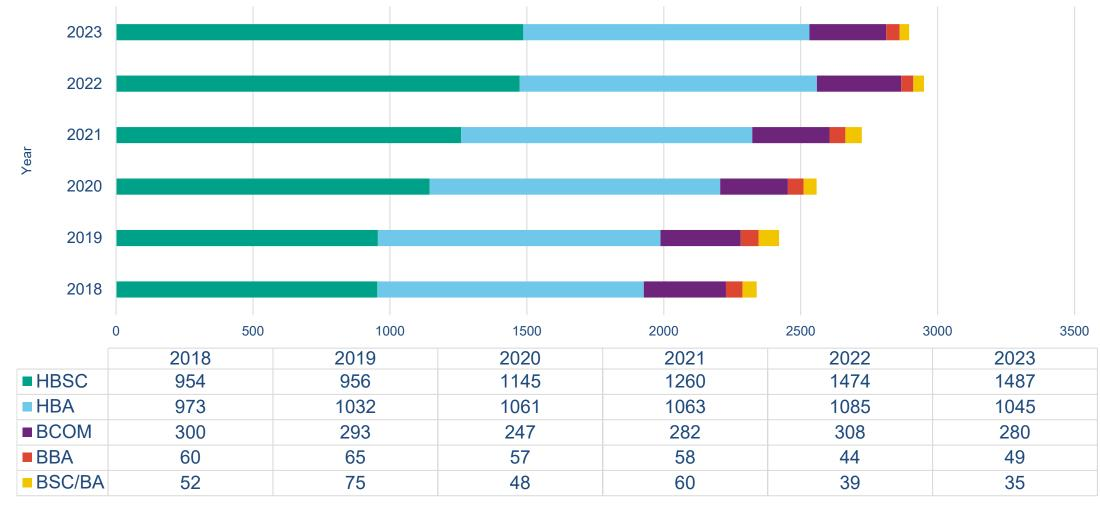


2023 Undergraduate Program Enrolment by Regulated and Deregulated Fee Program Types





2017-2023 Degrees Conferred by Type (June & November)





UTM 2007-2019 Cumulative Graduate Rate (U of T Degree)

Session	Total	3 year	4 years	5 years	6 years	7 years	8 years	9 years	10 years	10+ years	N/A*
2007	2361	0.8%	34.3%	60.0%	66.4%	68.8%	70.2%	70.7%	71.1%	72.0%	28.0%
2008	2562	1.4%	36.6%	59.4%	64.6%	67.5%	69.0%	69.9%	70.3%	71.4%	28.6%
2009	2540	1.2%	38.5%	61.4%	68.4%	70.9%	72.1%	72.8%	73.1%	73.9%	26.1%
2010	2624	1.8%	38.8%	61.2%	66.3%	68.6%	69.7%	70.8%	71.5%	72.4%	27.6%
2011	2621	1.4%	38.6%	60.1%	65.8%	67.8%	69.1%	69.8%	70.4%	70.9%	29.1%
2012	2896	0.9%	40.3%	62.9%	67.7%	69.8%	71.3%	72.1%	72.7%	73.0%	27.0%
2013	3178	0.7%	38.8%	61.2%	67.6%	70.1%	71.6%	72.3%	72.8%		27.2%
2014	3101	0.8%	39.1%	62.4%	68.5%	70.8%	72.0%	72.6%			27.4%
2015	3367	0.9%	35.0%	59.6%	66.9%	70.0%	71.2%				28.8%
2016	3351	0.7%	37.0%	61.1%	67.9%	70.5%					29.5%
2017	3393	0.8%	40.4%	63.0%	69.3%						30.7%
2018	3858	0.8%	43.4%	66.1%							33.9%
2019	3715	1.3%	42.4%								57.6%



Note*: % of the students not graduated as of Nov. 2023

Hossler & Bean, 1990

Enrolment management is an organizational concept and a systematic set of activities designed to enable educational institutions to exert more influence over their student enrolments



Dolence, 1993

Strategic enrolment management is a comprehensive process designed to achieve and maintain the optimum recruitment, retention, and attainment of students where "optimum" is defined with the academic context of the institution



Bontrager, 2004

Strategic enrolment management is a concept and a process that enables the fulfillment of institutional mission and students' educational goals



SEM drives intentional work to...

- Determine, achieve, and maintain optimum enrolment
- Communicate clear enrolment goals
- Promote student success, including financial aid & academic support
- Enable the delivery of effective academic programs
- Enable financial planning and campus financial health
- Increase organizational efficiency
- Improve service levels



